


# Credit Card Transaction Report



Revenue

57M

Transaction Amount

46M

Total Transaction

667K

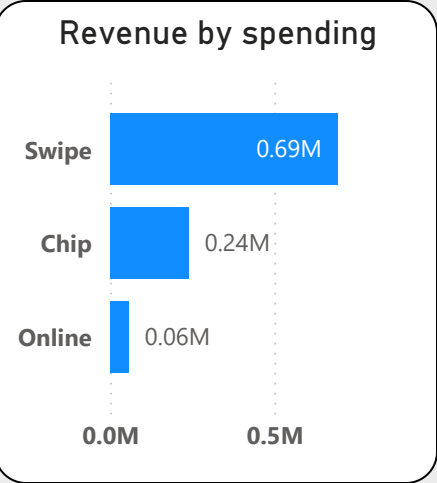
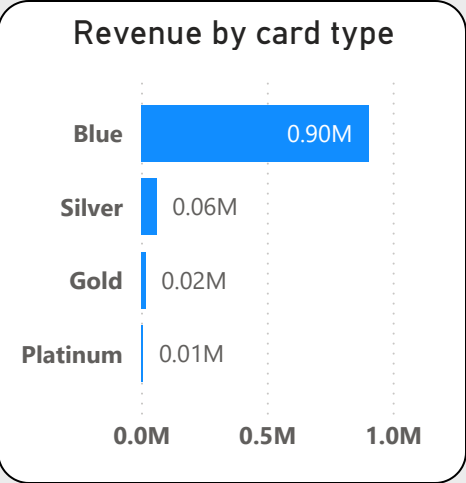
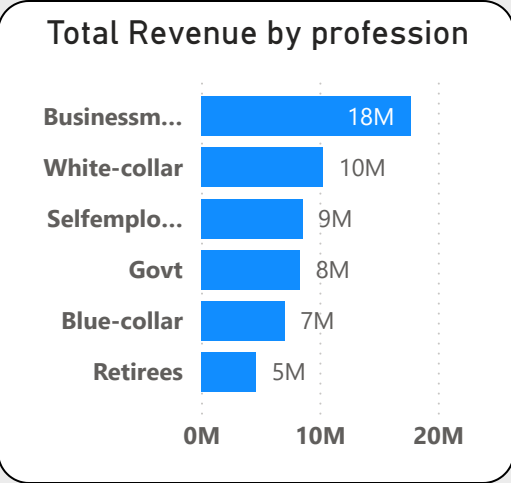
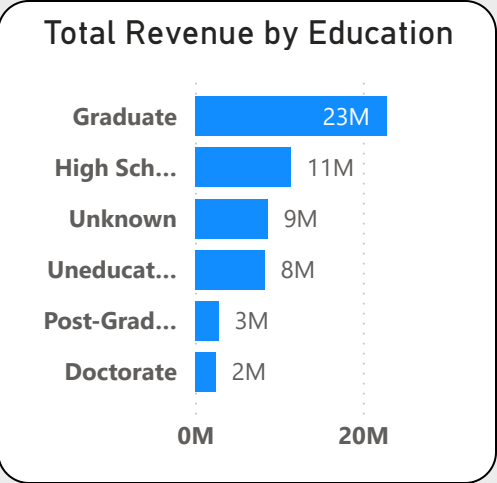
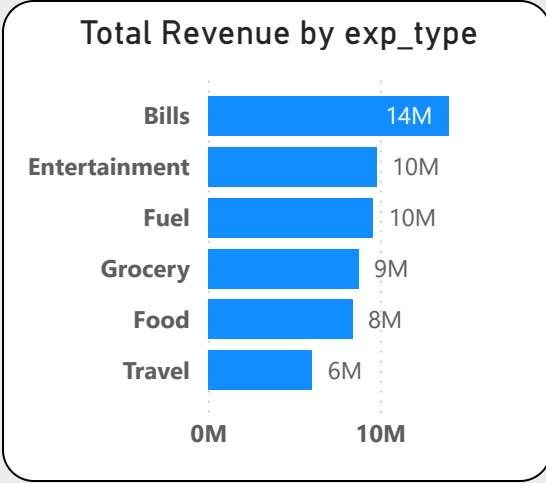
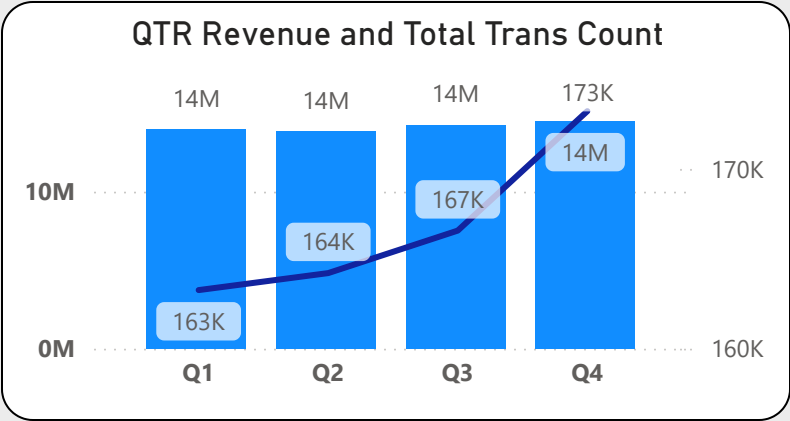
Total Sum

7.98M

card_category	Sum of Revenue	Sum of total_trans_amt	Sum of interest_earned
Platinum	1135608	953314	1,61,629
Gold	2533682	2091362	3,84,755
Silver	5659109	4647596	8,21,923
Blue	47188612	37840749	66,14,173
Total	56517011	45533021	79,82,480

Start Date Weekwise

All



Start Date Weekwise

All

# Credit Card Customer

Q4

Q3

Q1

Q2

Revenue

57M

Income

588M

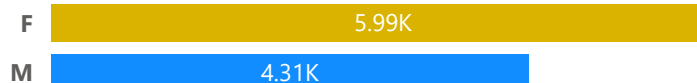
Total Transaction

667K

CSS

3.19

Gender wise Card holding



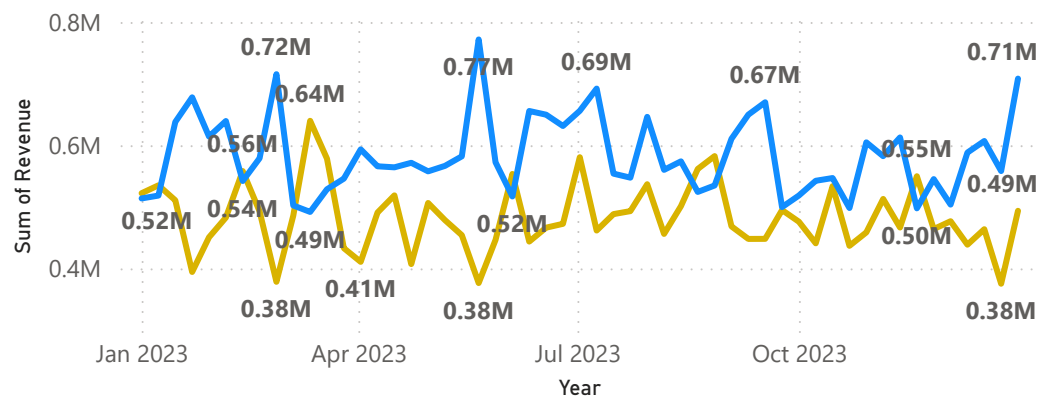
M

30930K

F

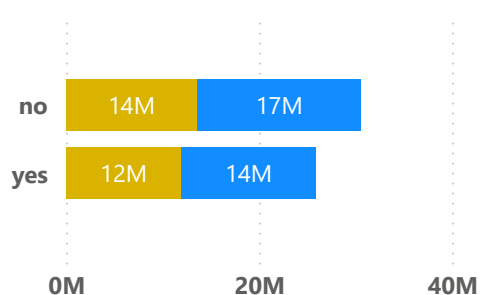
25587K

Sum of Revenue by Year, Month, Day and gender

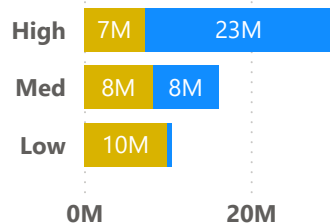


customer_job	Sum of income	Sum of Revenue	Sum of interest_earned
Businessman	190350431	17697472	25,84,604
White-collar	105618475	10283124	14,64,691
Govt	90834727	8335534	11,82,231
Selfemployee	77659931	8542826	11,41,510
d			
Blue-collar	73516911	7040606	9,67,751
Retirees	49619308	4617448	6,41,692
Total	587599783	56517011	79,82,480

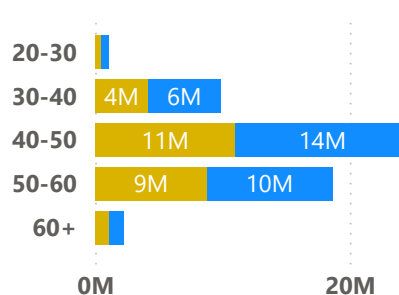
Total Revenue by Education



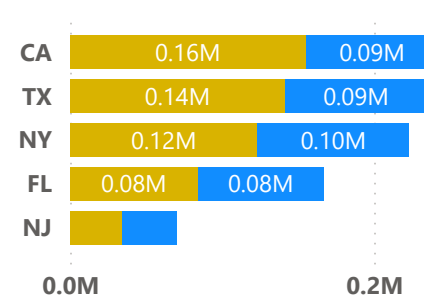
Total Revenue by Income



Total Revenue by Age



Revenue by State



marraige status revenue

