

Sales Dashboard

Financial Year

- 2020/21
- 2021/22
- 2022/23

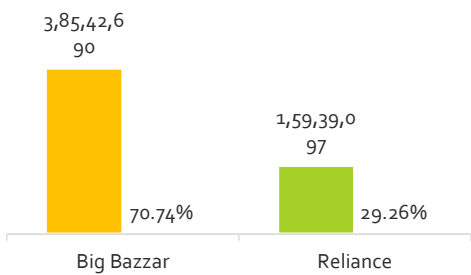
State

- Bihar
- Chandigarh (Union Territory)
- Chhattisgarh
- Delhi (National Capital Territory)
- Gujarat
- Haryana
- Himachal Pradesh
- Karnataka
- Kerala
- Madhya Pradesh
- Maharashtra
- Odisha
- Punjab
- Rajasthan
- Tamil Nadu
- Telangana
- Uttar Pradesh
- Uttarakhand
- West Bengal

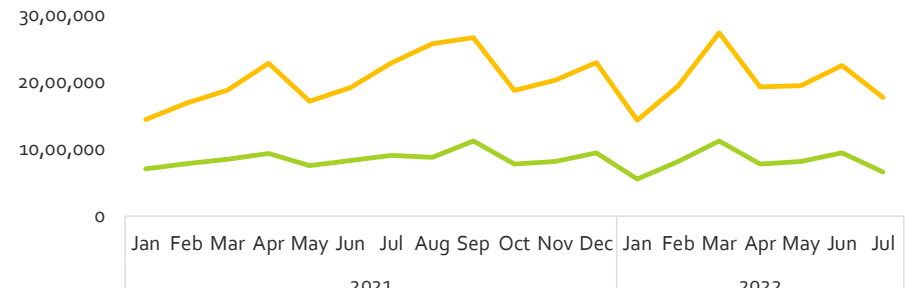
Category

- Accessories
- Groceries
- Home
- Hosiery
- Intimate
- Juniors
- Kids
- Mens
- Shoes
- Womens

Overall Sales by Chain



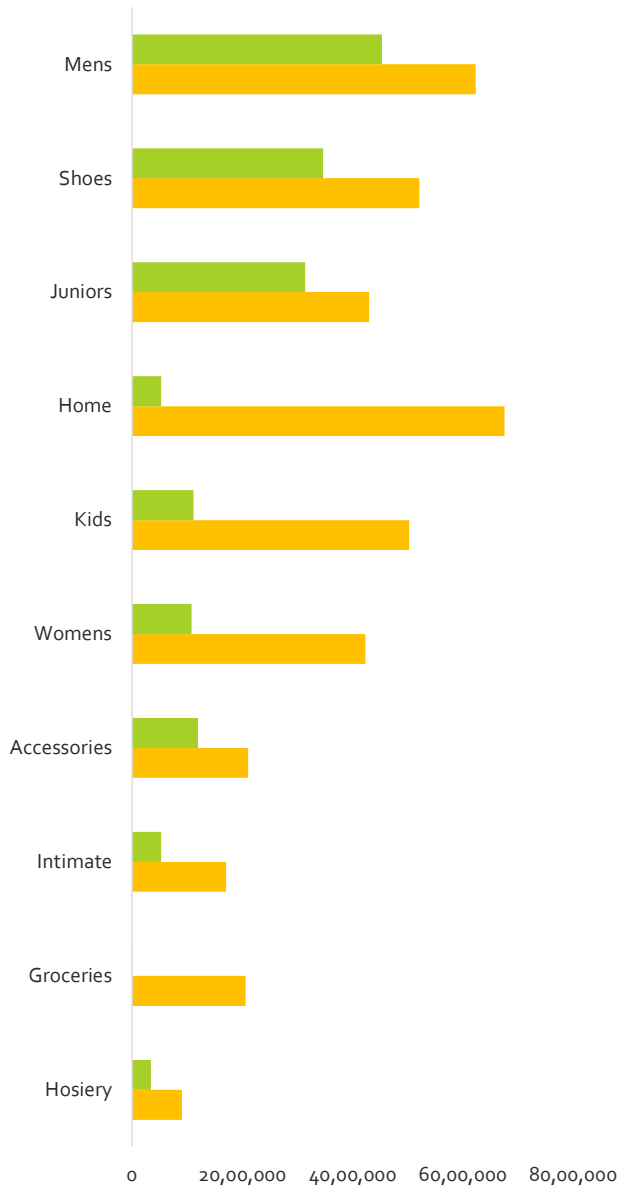
Sales By Chain



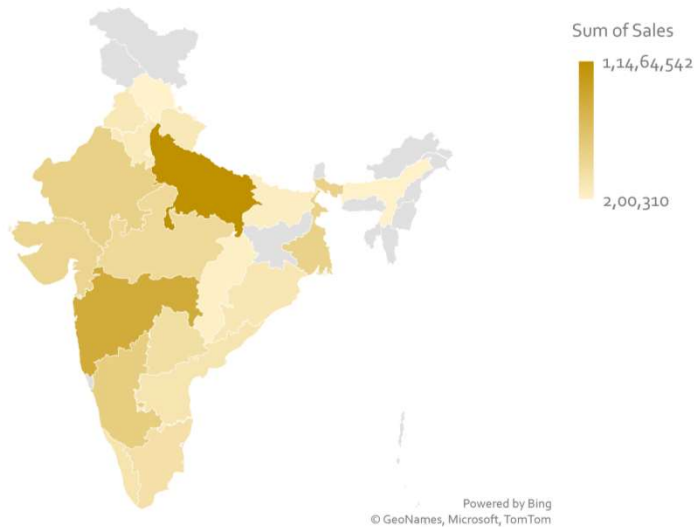
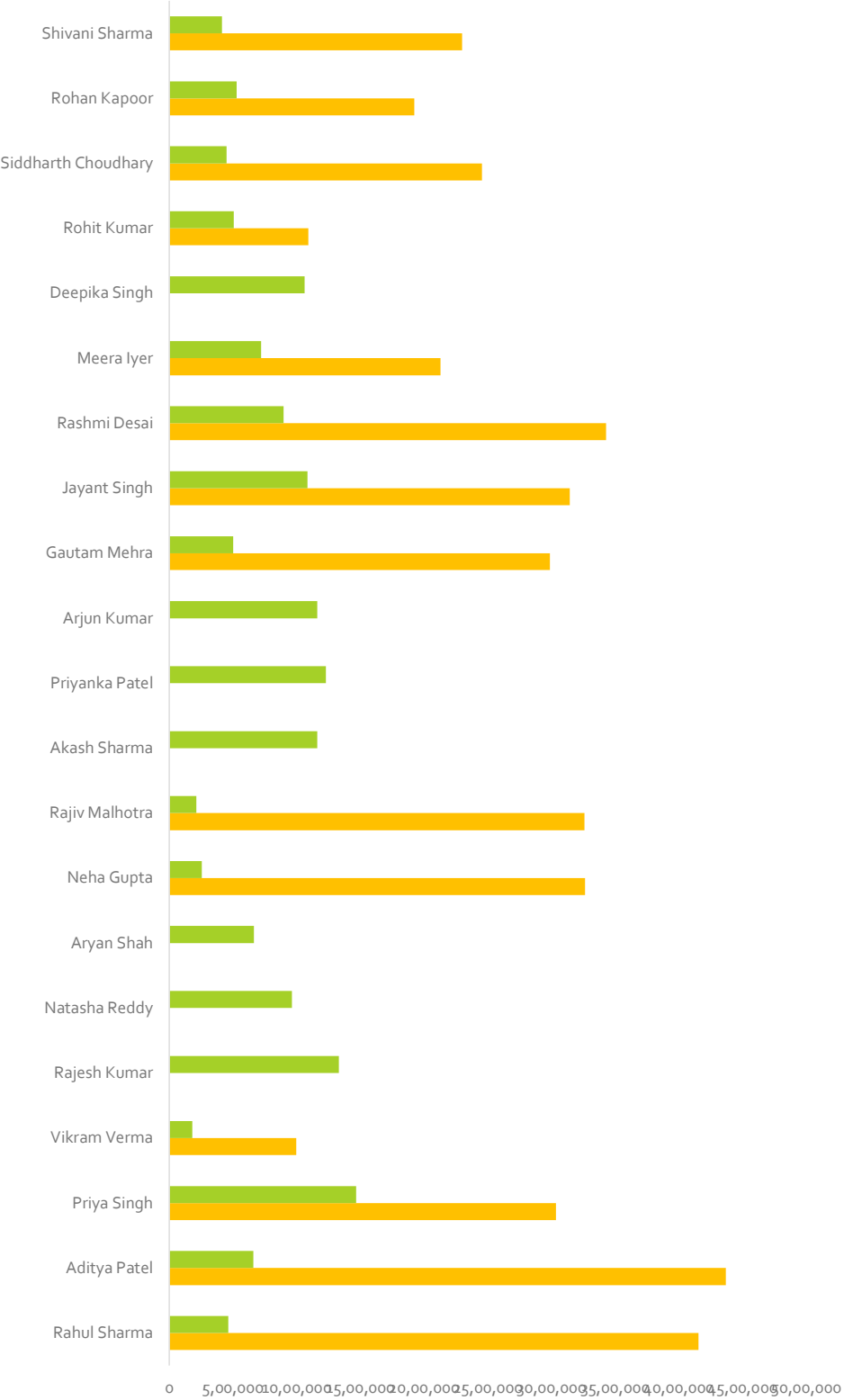
Sales Total and Trend by State

State	Total Sales	Sales Trend	Big Bazaar	Reliance
Andhra Pradesh	\$17,02,331			
Assam	\$2,87,547			
Bihar	\$7,28,799			
Chandigarh (Union Territory)	\$10,06,171			
Chhattisgarh	\$4,82,731			
Delhi (National Capital Territory)	\$2,00,310			
Gujarat	\$35,20,600			
Haryana	\$11,37,804			
Himachal Pradesh	\$2,24,490			
Karnataka	\$43,22,059			
Kerala	\$16,97,664			
Madhya Pradesh	\$29,12,071			
Maharashtra	\$82,52,780			
Odisha	\$14,89,582			
Punjab	\$13,39,050			
Rajasthan	\$39,58,416			
Tamil Nadu	\$22,14,763			
Telangana	\$24,35,748			
Uttar Pradesh	\$1,14,64,542			
Uttarakhand	\$12,48,707			
West Bengal	\$38,55,621			

Sales by Category



Sales by Manager



Powered by Bing
© GeoNames, Microsoft, TomTom