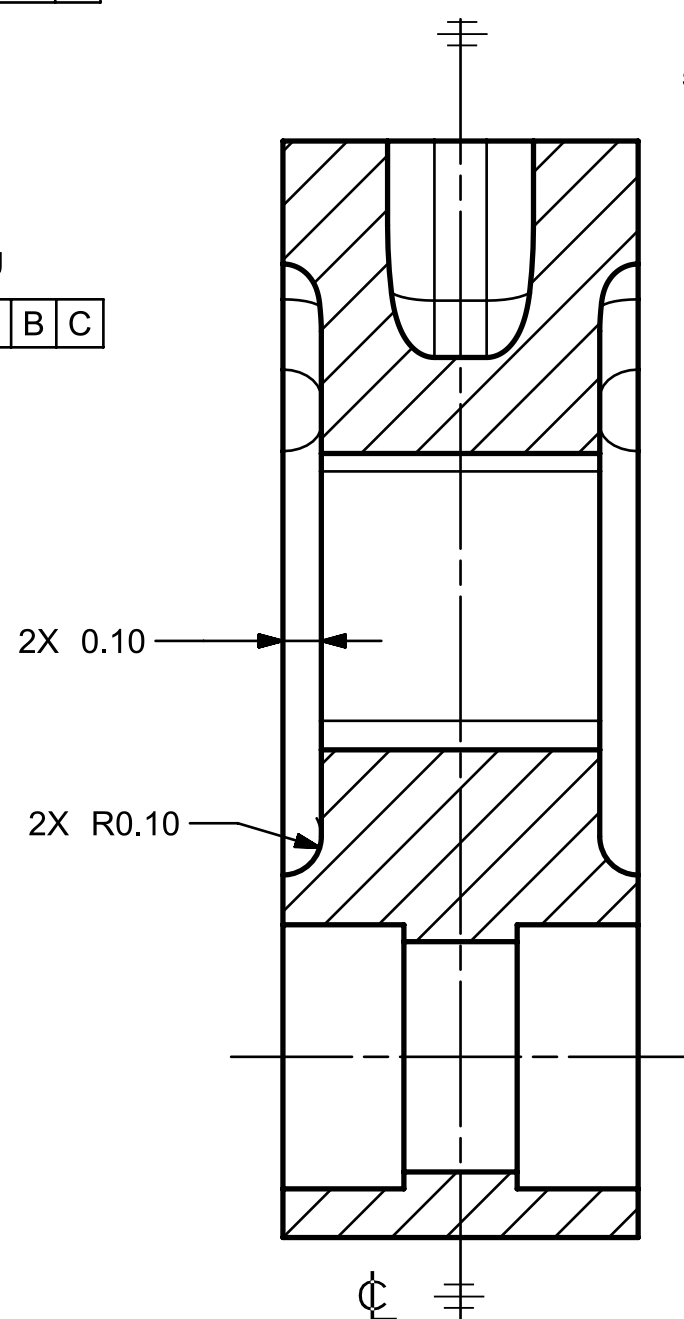
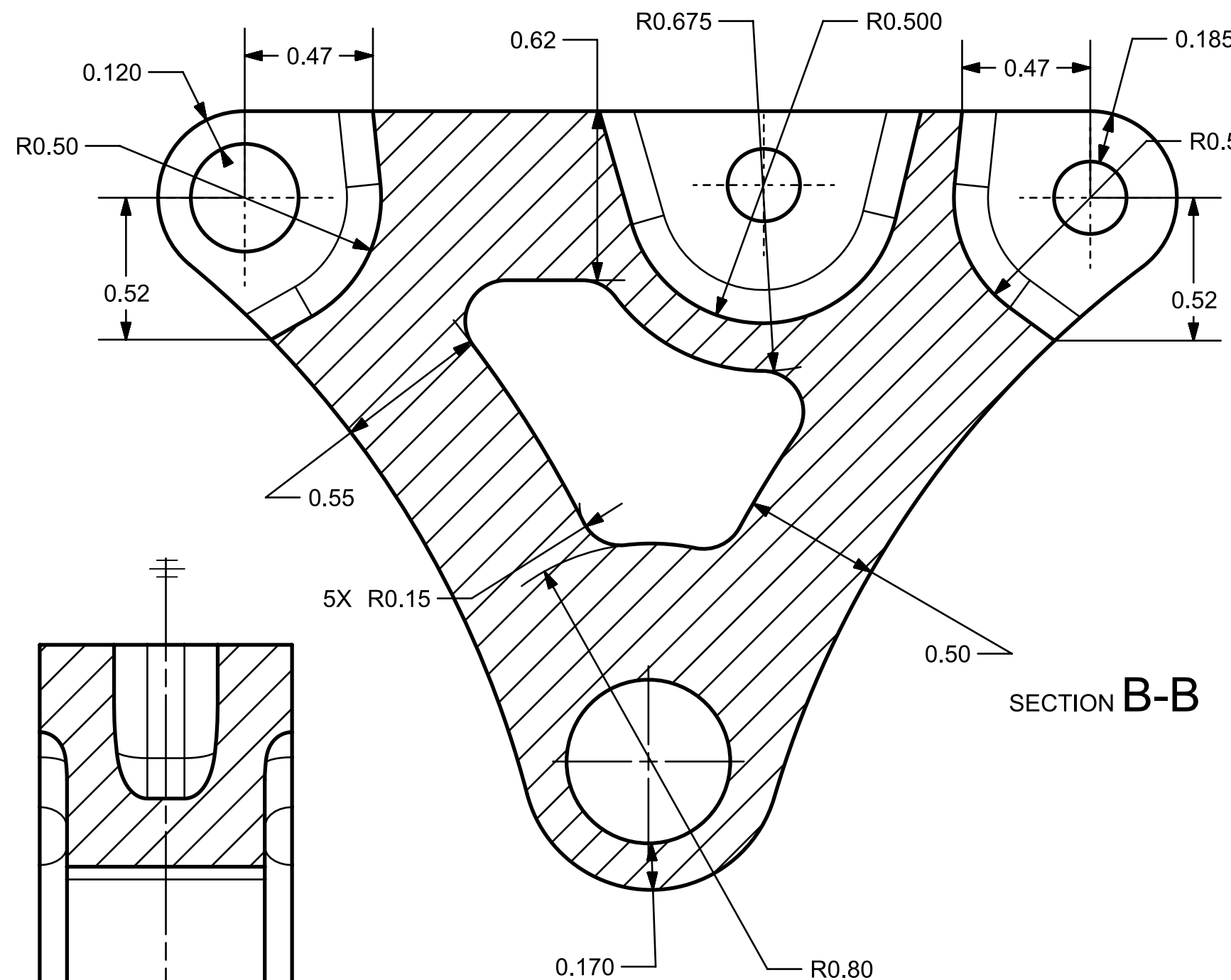
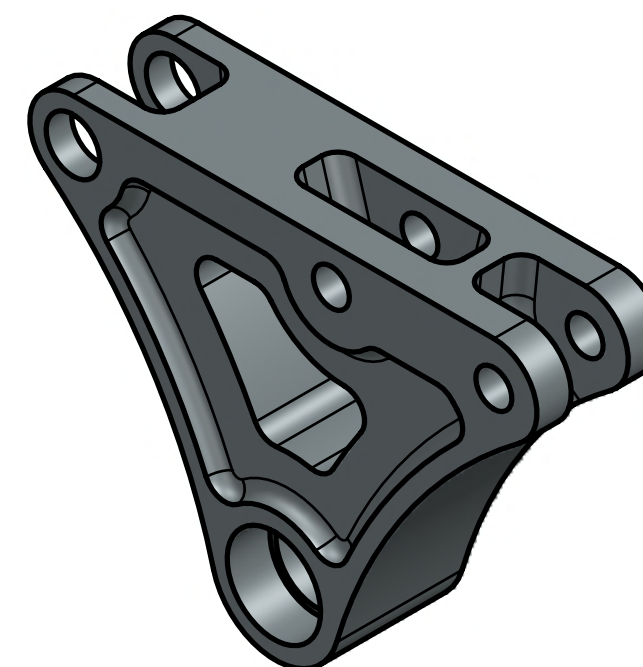


REVISIONS				
ZONE	REV	DESCRIPTIONS	DATE	APPR
	A	INITIAL RELEASE	09/24/2020	TT
	B	DRAWING UPDATE TO REFLECT DESIGN CHANGE	10/17/20	TT



SECTION A-A



**UNLESS OTHERWISE SPECIFIED
DIMENSIONS ARE IN INCHES**

TOLERANCES ARE:

DECIMALS:	
.X = ±0.1	ANGLES:
.XX = ±0.01	ALL = ±0.5°
.XXX = ±0.003	

UNDIMENSIONED FEATURES ±0.03

DO NOT SCALE PRINT

**INTERPRET DRAWING IN ASSOCIATION
WITH ASME Y14.5-2009**

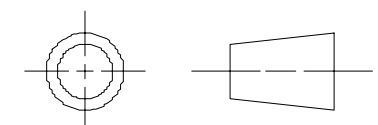
**REMOVE BURRS AND SHARP EDGES
CBORE AND SPOTFACE
EQUIVALENT TO CORNER RADIUS**

R = 0.031 FOR DIA THRU 1.25
R = 0.062 FOR DIA ≥ 1.25
R = 0.031 MIN FOR MATCH PARTS

MACHINED ROUGHNESS = 0.125 RMS MAX

DRAWN BY	T. TROJAN	09/24/20
DESIGN BY	T. TROJAN	09/24/20
DRAWING CHECK		
DESIGN CHECK		
MFG BY		
APPROVED BY		

THIRD ANGLE PROJECTION



REAR BELL CRANK

SIZE C	DRG NO. Rear Bell Crank)2-		SHEET REV A
SCALE 1:1		SHEET 2 OF 2	