



Example Schematic for nRF52820 Dxx from Config 2:  
[https://infocenter.nordicsemi.com/index.jsp?topic=%2Fstruct\\_nrf52%2Fstruct%2Fnrf52820.html](https://infocenter.nordicsemi.com/index.jsp?topic=%2Fstruct_nrf52%2Fstruct%2Fnrf52820.html)  
 With USB Support and DC/DC Enabled

IO




File: io.kicad\_sch

Power



File: power.kicad\_sch

Sensors



File: sensors.kicad\_sch

- H1 MountingHole
- H2 MountingHole
- H3 MountingHole
- H4 MountingHole

