

# User's Manual

## Which wallets you can use to buy tokens

Tokens can be bought from wallets that support the standard ERC20. The most common wallets are:

- MyEtherWallet
- Ethereum Wallet / Mist
- Parity

Do not buy tokens directly from stock exchanges or exchangers!

## Creating a wallet

To participate in the sale you will need an ethereum wallet supporting ERC20. If you do not already have one, we recommend using <https://www.myetherwallet.com>.

1. Go to <https://www.myetherwallet.com>

DON'T GET PHISHED, please! Thank you!

1. BOOKMARK MYETHERWALLET.COM. 2. INSTALL EAL or MetaMask or Cryptonite

MyEtherWallet 3.21.15 English Gas Price: 4 Gwei Network ETH (myetherwallet.com)

The network is really full right now. Check Eth Gas Station for gas price to use.

New Wallet Send Ether & Tokens Swap Send Offline Contracts ENS DomainSale Check TX Status View Wallet Info Help

### Create New Wallet

Enter a password

Do NOT forget to save this!

Create New Wallet

This password *encrypts* your private key. This does not act as a seed to generate your keys. **You will need this password + your private key to unlock your wallet.**

[How to Create a Wallet](#) • [Getting Started](#)

Already have a wallet somewhere?

- Ledger / TREZOR / Digital Bitbox / Secalot : Use your **hardware wallet**. Your device *is* your wallet.
- MetaMask Connect via your **MetaMask Extension**. So easy! Keys stay in MetaMask, not on a phishing site! Try it today.
- Jaxx / imToken Use your **Mnemonic Phrase** to access your account.
- Mist / Geth / Parity: Use your **Keystore File (UTC / JSON)** to access your account.

2. Enter a strong but easy to remember password. Do not forget it. Click the "Create New Wallet"

DONT GET PHISHED, please! 🚫 Thank you! 🙏  
 1. BOOKMARK MYETHERWALLET.COM 2. INSTALL [EAL](#) or [MetaMask](#) or [Cryptonite](#)

**MyEtherWallet** 3.21.15 English Gas Price: 4 Gwei Network ETH (myetherwallet.com)  
The network is really full right now. Check [Eth Gas Station](#) for gas price to use.

[New Wallet](#) [Send Ether & Tokens](#) [Swap](#) [Send Offline](#) [Contracts](#) [ENS](#) [DomainSale](#) [Check TX Status](#) [View Wallet Info](#) [Help](#)

## Create New Wallet

**Enter a password**

[Create New Wallet](#)

This password *encrypts* your private key. This does not act as a seed to generate your keys. **You will need this password + your private key to unlock your wallet.**

[How to Create a Wallet](#) · [Getting Started](#)

**Already have a wallet somewhere?**

- [Ledger / TREZOR / Digital Bitbox / Secalot](#) : Use your **hardware wallet** . Your device is your wallet.
- [MetaMask](#) Connect via your [MetaMask Extension](#) . So easy! Keys stay in MetaMask, not on a phishing site! Try it today.
- [Jaxx / imToken](#) Use your [Mnemonic Phrase](#) to access your account.
- [Mist / Geth / Parity](#): Use your [Keystore File \(UTC / JSON\)](#) to access your account.

3. Download your Keystore file & save this file to a USB drive.  
 Read the warning. If you understand it, click the "I understand. Continue" button.

DONT GET PHISHED, please! 🚫 Thank you! 🙏  
 1. BOOKMARK MYETHERWALLET.COM 2. INSTALL [EAL](#) or [MetaMask](#) or [Cryptonite](#)

**MyEtherWallet** 3.21.15 English Gas Price: 4 Gwei Network ETH (myetherwallet.com)  
The network is really full right now. Check [Eth Gas Station](#) for gas price to use.

[New Wallet](#) [Send Ether & Tokens](#) [Swap](#) [Send Offline](#) [Contracts](#) [ENS](#) [DomainSale](#) [Check TX Status](#) [View Wallet Info](#) [Help](#)

## Save your **Keystore** File.

[Download Keystore File \(UTC / JSON\)](#)

\*\*Do not lose it!\*\* It cannot be recovered if you lose it.  
 \*\*Do not share it!\*\* Your funds will be stolen if you use this file on a malicious/phishing site.  
 \*\*Make a backup!\*\* Secure it like the millions of dollars it may one day be worth.

[I understand. Continue.](#)

**Not Downloading a File?**

- Try using Google Chrome
- Right click & save file as.  
 Filename:

**Don't open this file on your computer**

- Use it to unlock your wallet via MyEtherWallet (or Mist, Geth, Parity and other wallet clients.)

**Guides & FAQ**

- [How to Back Up Your Keystore File](#)
- [What are these Different Formats?](#)

4. Print your paper wallet backup and/or carefully hand-write the private key on a piece of paper. Copy & paste your address into a text document somewhere.

DONT GET PHISHED, please! 🙏 Thank you! 🙏  
 1. BOOKMARK MYETHERWALLET.COM 2. INSTALL EAL or MetaMask or Cryptonite

**MyEtherWallet** 3.21.15 English Gas Price: 4 Gwei Network ETH (myetherwallet.com)  
 The network is really full right now. Check Eth Gas Station for gas price to use.

New Wallet Send Ether & Tokens Swap Send Offline Contracts ENS DomainSale Check TX Status View Wallet Info Help

## Save Your Private Key.

7b19d54d2dbd2311f0e43803a3408cd1918ee4a1e6529d71e683606c85b1b3a7

Print Paper Wallet

**\*\*Do not lose it!\*\*** It cannot be recovered if you lose it.  
**\*\*Do not share it!\*\*** Your funds will be stolen if you use this file on a malicious/phishing site.  
**\*\*Make a backup!\*\*** Secure it like the millions of dollars it may one day be worth.

Save Your Address. →

### Guides & FAQ

- How do I save/backup my wallet?
- Preventing loss & theft of your funds.
- What are these Different Formats?

### Why Should I?

- To have a secondary backup.
- In case you ever forget your password.
- Cold Storage

**ProTip:** If you cannot print this right now, click "Print" and save it as a PDF until you are able to get it printed. Remove it from your computer afterwards!

5. Click "View Wallet Info" to see information about your wallet.

DONT GET PHISHED, please! 🙏 Thank you! 🙏  
 1. BOOKMARK MYETHERWALLET.COM 2. INSTALL EAL or MetaMask or Cryptonite

**MyEtherWallet** 3.21.15 English Gas Price: 4 Gwei Network ETH (myetherwallet.com)  
 The network is really full right now. Check Eth Gas Station for gas price to use.

New Wallet Send Ether & Tokens Swap Send Offline Contracts ENS DomainSale Check TX Status View Wallet Info Help

## View Wallet Info

This allows you to download different versions of private keys and re-print your paper wallet. You may want to do this in order to [import your account into Geth/Mist](#). If you want to check your balance, we recommend using a blockchain explorer like [etherscan.io](#).

### How would you like to access your wallet?

- ☐ View w/ Address Only
- ☐ MetaMask / Mist
- ☐ Ledger Wallet
- ☐ TREZOR
- ☐ Digital Bitbox
- ☐ Secalot
- ☒ Keystore / JSON File ?
- ☐ Mnemonic Phrase ?
- ☐ Private Key ?
- Parity Phrase ?

### Select Your Wallet File

⚠ This is not a recommended way to access your wallet.  
 Entering your private key on a website dangerous. If our website is compromised or you accidentally visit a different website, your funds will be stolen. Please consider:

- [MetaMask](#) or [A Hardware Wallet](#) or [Running MEW Offline & Locally](#)
- [Learning How to Protect Yourself and Your Funds](#)

If you must, please double-check the URL & SSL cert. It should say <https://www.myetherwallet.com> & **MYETHERWALLET INC.** in your URL bar.

SELECT WALLET FILE...

6. Click "Select wallet file", select Keystore file, enter password. Then click "Unlock".

3.21.15
English
Gas Price: 4 Gwei
Network ETH (myetherwallet.com)

The network is really full right now. Check Eth Gas Station for gas price to use.

[New Wallet](#)
[Send Ether & Tokens](#)
[Swap](#)
[Send Offline](#)
[Contracts](#)
[ENS](#)
[DomainSale](#)
[Check TX Status](#)
[View Wallet Info](#)
[Help](#)

## View Wallet Info

This allows you to download different versions of private keys and re-print your paper wallet. You may want to do this in order to [import your account into Geth/Mist](#). If you want to check your balance, we recommend using a blockchain explorer like [etherscan.io](#).

### How would you like to access your wallet?

- ☐ View w/ Address Only
- ☐ MetaMask / Mist
- ☐ Ledger Wallet
- ☐ TREZOR
- ☐ Digital Bitbox
- ☐ Secalot
- ☒ Keystore / JSON File
- ☐ Mnemonic Phrase
- ☐ Private Key
- ☐ Parity Phrase

### Select Your Wallet File

✖ This is not a recommended way to access your wallet.

Entering your private key on a website dangerous. If our website is compromised or you accidentally visit a different website, your funds will be stolen. Please consider:

- [MetaMask or A Hardware Wallet or Running MEW Offline & Locally](#)
- [Learning How to Protect Yourself and Your Funds](#)

If you must, please double-check the URL & SSL cert. It should say <https://www.myetherwallet.com> & **MYETHERWALLET INC** in your URL bar.

SELECT WALLET FILE...

Your wallet is encrypted. Good! Please enter the password.

.....

Unlock

7. The address of your wallet will be displayed in the field "Your address"

3.21.15
English
Gas Price: 4 Gwei
Network ETH (myetherwallet.com)

The network is really full right now. Check Eth Gas Station for gas price to use.

[New Wallet](#)
[Send Ether & Tokens](#)
[Swap](#)
[Send Offline](#)
[Contracts](#)
[ENS](#)
[DomainSale](#)
[Check TX Status](#)
[View Wallet Info](#)
[Help](#)

## View Wallet Info

### Your Address

0x93a79d05d3683efa51AE1C34dE7bA1A1EaFb1C33

### Keystore File (UTC / JSON - Recommended - Encrypted)

Download

### Private Key (unencrypted)

.....

### Print Paper Wallet

Print Paper Wallet

### Account Address

0x93a79d05d3683efa51AE1C34dE7bA1A1EaFb1C33

### Account Balance

0 ETH

### Transaction History

[ETH \(https://etherscan.io\)](https://etherscan.io)
[Tokens \(Ethplorer.io\)](#)

Learn more about protecting your funds.

### Your Address

### Private Key (unencrypted)

### Token Balances

[How to See Your Tokens](#)

You can also view your Balances on [Blockchain Explorer](#)

## Buying ethereum

To participate in the sale you will need an Ether (ETH). You can purchase ETH using Visa or MasterCard bank cards through such services as:

- Changelly: <https://changelly.com>
- Cex.io: <https://cex.io>
- Coinbase <https://www.coinbase.com>

During the purchase you will need the wallet address created in the previous section. All services have different commissions and different rates. Make sure that the exchange rate suits you.

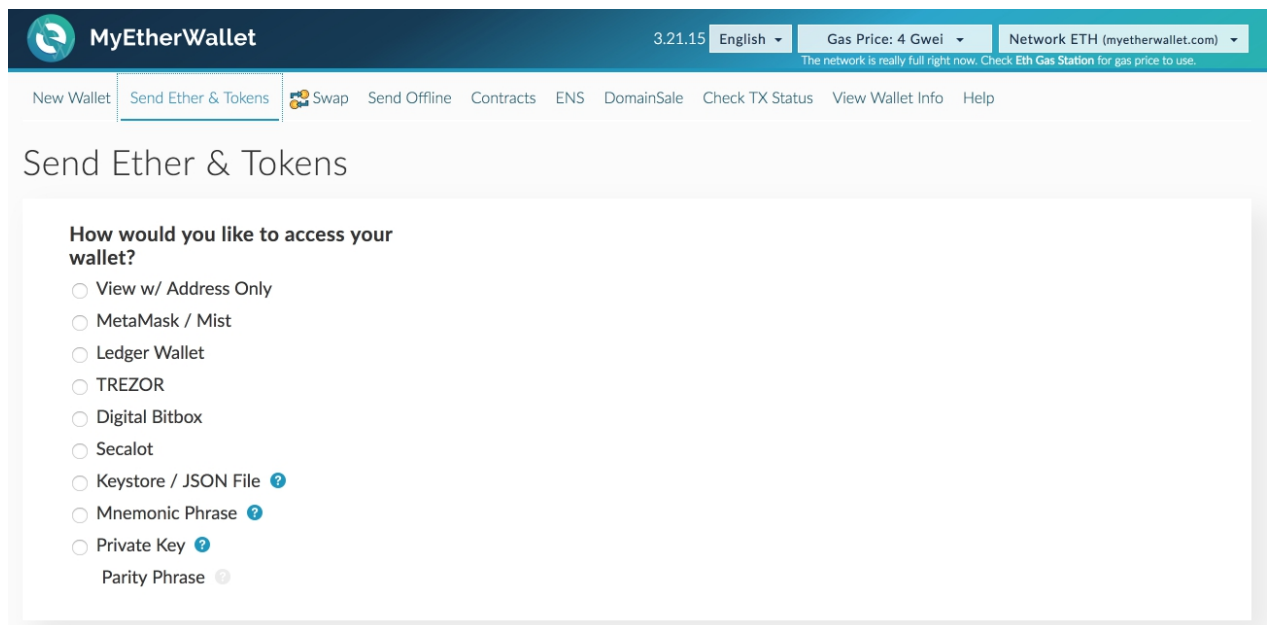
## Buying tokens

In order to buy tokens you need to send at least 0.1 ether to the wallet  
0xaCF62c626904a17244cA6eEfd31Bf6Eb06895A82. Before sending, make sure that:

1. You send at least 0.1 ETH (depending on the configuration of the sales contract, the value may be different. Look to minInvestedLimit at the corresponding contract).
2. The amount of gas is greater than 250 000
3. Gas price — at least 30 Gwei. Transactions with less gas price will take longer.

If you are using MyEtherWallet, you need to do the following:

1. Go to <https://www.myetherwallet.com>
2. Click "Send Ether & Tokens"



**MyEtherWallet** 3.21.15 English Gas Price: 4 Gwei Network ETH (myetherwallet.com)

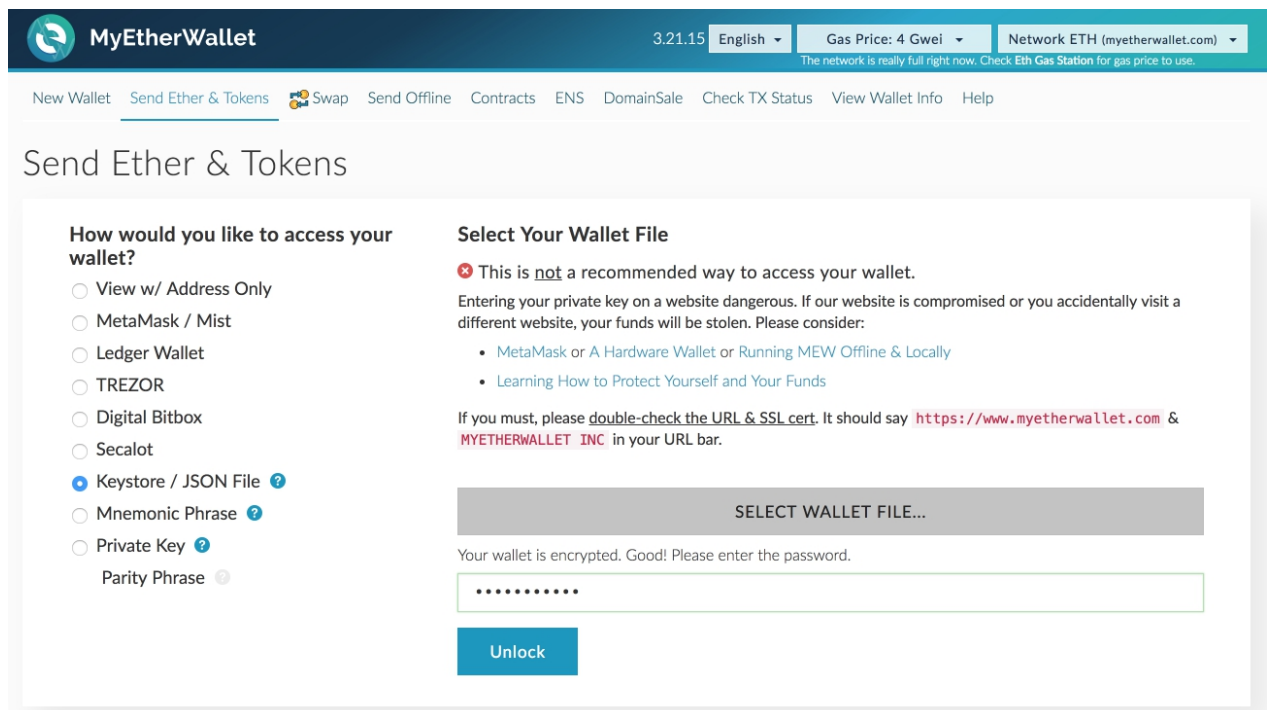
New Wallet **Send Ether & Tokens** Swap Send Offline Contracts ENS DomainSale Check TX Status View Wallet Info Help

## Send Ether & Tokens

**How would you like to access your wallet?**

- ☐ View w/ Address Only
- ☐ MetaMask / Mist
- ☐ Ledger Wallet
- ☐ TREZOR
- ☐ Digital Bitbox
- ☐ Secalot
- ☐ Keystore / JSON File ?
- ☐ Mnemonic Phrase ?
- ☐ Private Key ?
- Parity Phrase ?

3. Select "Keystore / JSON File". Click "Select wallet file", enter password and click "Unlock".



**MyEtherWallet** 3.21.15 English Gas Price: 4 Gwei Network ETH (myetherwallet.com)

New Wallet **Send Ether & Tokens** Swap Send Offline Contracts ENS DomainSale Check TX Status View Wallet Info Help

## Send Ether & Tokens

**How would you like to access your wallet?**

- ☐ View w/ Address Only
- ☐ MetaMask / Mist
- ☐ Ledger Wallet
- ☐ TREZOR
- ☐ Digital Bitbox
- ☐ Secalot
- ☒ Keystore / JSON File ?
- ☐ Mnemonic Phrase ?
- ☐ Private Key ?
- Parity Phrase ?

**Select Your Wallet File**

✖ This is not a recommended way to access your wallet.

Entering your private key on a website is dangerous. If our website is compromised or you accidentally visit a different website, your funds will be stolen. Please consider:

- [MetaMask or A Hardware Wallet or Running MEW Offline & Locally](#)
- [Learning How to Protect Yourself and Your Funds](#)

If you must, please double-check the URL & SSL cert. It should say <https://www.myetherwallet.com> & **MYETHERWALLET INC** in your URL bar.


**SELECT WALLET FILE...**

Your wallet is encrypted. Good! Please enter the password.

.....

**Unlock**


4. Enter 0xaCF62c626904a17244cA6eEfd31Bf6Eb06895A82 in the address field.  
Enter the amount of ether which you want to exchange to tokens.


**MyEtherWallet**
3.21.15
English
Gas Price: 4 Gwei
Network ETH (myetherwallet.com)

[New Wallet](#)
[Send Ether & Tokens](#)
[Swap](#)
[Send Offline](#)
[Contracts](#)
[ENS](#)
[DomainSale](#)
[Check TX Status](#)
[View Wallet Info](#)
[Help](#)

## Send Ether & Tokens

**To Address**



**Amount to Send**

ETH


[Send Entire Balance](#)

**Gas Limit**

[+Advanced: Add Data](#)

**Generate Transaction**

**Account Address**

 0x93a79d05d3683efa51AE1C34dE7bA1A1EaFb1C33

**Account Balance**


1 ETH


**Transaction History**

[ETH \(https://etherscan.io\)](https://etherscan.io)


[Tokens \(Ethplorer.io\)](#)

Learn more about protecting your funds.

 [Ledger](#)

 [TREZOR](#)

5. Click "Generate transaction", click "Send transaction".



**Amount to Send**

ETH

[Send Entire Balance](#)

**Gas Limit**

[+Advanced: Add Data](#)

**Generate Transaction**

**Raw Transaction**

```
{
  "nonce": "0x00",
  "gasPrice": "0xee6b2800",
  "gasLimit": "0x01fcce",
  "to": "0xaCF62c626904a17244cA6eEfd31Bf6Eb06895A82",
  "value": "0x0de0b"
}
```

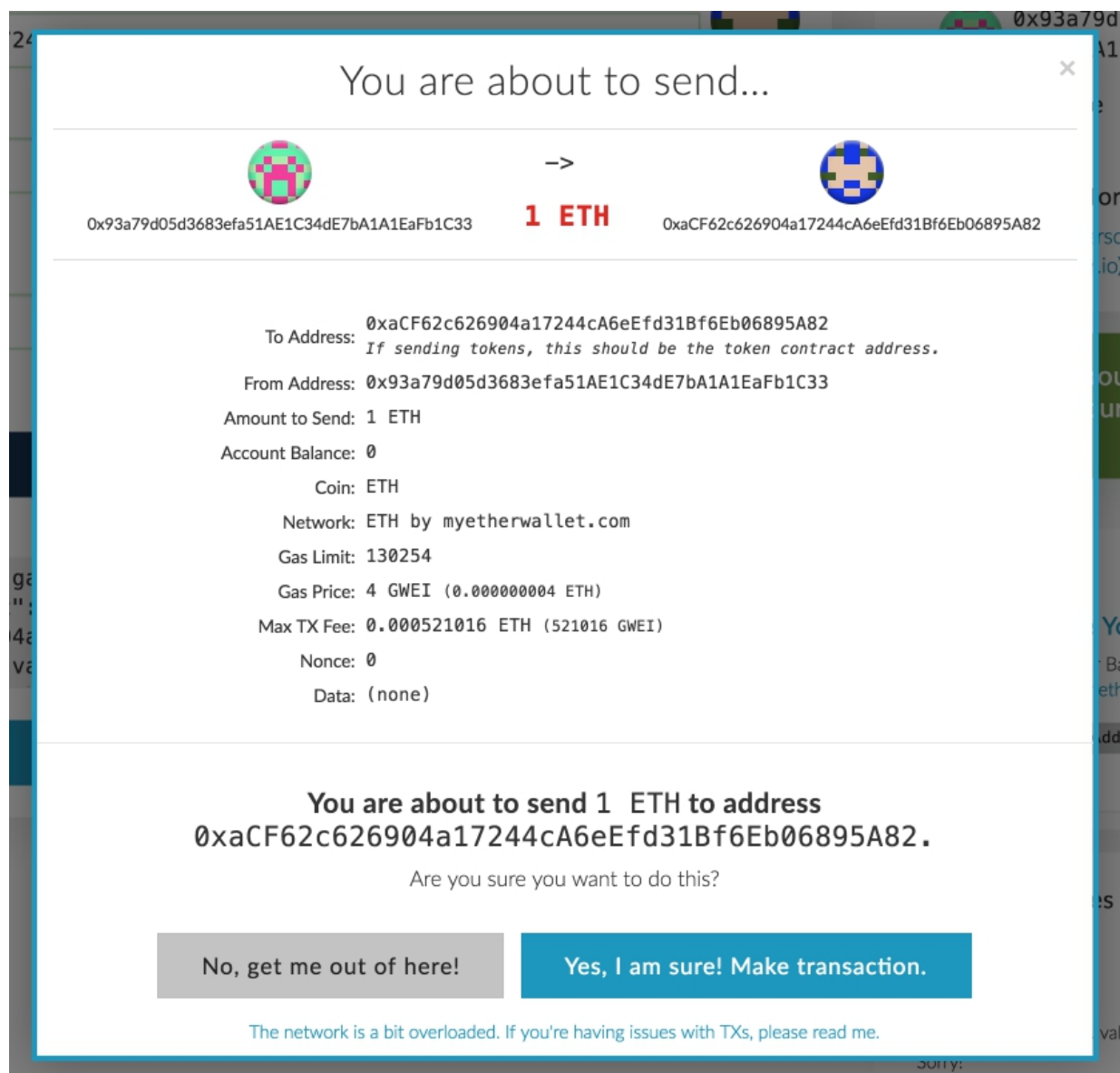
**Signed Transaction**

```
0xf86c8084ee6b28008301fcce94acf62c626904a17244ca6eefd31bf6eb06895a82880de0b6b3a76400008026a0918fb467b27b8f2a4b829ab764d5b150873f
```

**Send Transaction**

6. In the window that appears, click "Yes, I am sure! Send transaction".





## Managing tokens

To add tokens to your wallet, you need the following information:

- Token Contract Address - 0x083802265C0585A788df3C890fbb17D5362502b2
- Token Symbol — GSE
- Decimals — 2

If you are using MyEtherWallet, you need to do the following:

1. Go to <https://www.myetherwallet.com>
2. Click "View Wallet Info"

DON'T GET PHISHED, please! 🙏 Thank you! 🙏  
 1. BOOKMARK MYETHERWALLET.COM 2. INSTALL EAL or MetaMask or Cryptonite

**MyEtherWallet** 3.21.15 English Gas Price: 4 Gwei Network ETH (myetherwallet.com)  
 The network is really full right now. Check Eth Gas Station for gas price to use.

New Wallet Send Ether & Tokens Swap Send Offline Contracts ENS DomainSale Check TX Status View Wallet Info Help

## Create New Wallet

**Enter a password**

Do NOT forget to save this!

Create New Wallet

This password *encrypts* your private key. This does not act as a seed to generate your keys. You will need this password + your private key to unlock your wallet.

[How to Create a Wallet](#) · [Getting Started](#)

**Already have a wallet somewhere?**

- **Ledger / TREZOR / Digital Bitbox / Secalot** : Use your **hardware wallet** . Your device *is* your wallet.
- **MetaMask** Connect via your **MetaMask Extension** . So easy! Keys stay in MetaMask, not on a phishing site! Try it today.
- **Jaxx / imToken** Use your **Mnemonic Phrase** to access your account.
- **Mist / Geth / Parity**: Use your **Keystore File (UTC / JSON)** to access your account.

3. Select "Keystore / JSON File", click "Select wallet file", enter password and click "Unlock".

**MyEtherwallet** 3.21.15 English Gas Price: 4 Gwei Network ETH (myetherwallet.com)  
 The network is really full right now. Check Eth Gas Station for gas price to use.

New Wallet Send Ether & Tokens Swap Send Offline Contracts ENS DomainSale Check TX Status View Wallet Info Help

## View Wallet Info

This allows you to download different versions of private keys and re-print your paper wallet. You may want to do this in order to [import your account into Geth/Mist](#). If you want to check your balance, we recommend using a blockchain explorer like [etherscan.io](#).

### How would you like to access your wallet?

- ☐ View w/ Address Only
- ☐ MetaMask / Mist
- ☐ Ledger Wallet
- ☐ TREZOR
- ☐ Digital Bitbox
- ☐ Secalot
- ☒ Keystore / JSON File
- ☐ Mnemonic Phrase
- ☐ Private Key
- ☐ Parity Phrase

### Select Your Wallet File

✖ This is not a recommended way to access your wallet.

Entering your private key on a website dangerous. If our website is compromised or you accidentally visit a different website, your funds will be stolen. Please consider:

- [MetaMask](#) or [A Hardware Wallet](#) or [Running MEW Offline & Locally](#)
- [Learning How to Protect Yourself and Your Funds](#)

If you must, please double-check the URL & SSL cert. It should say **https://www.myetherwallet.com** & **MYETHERWALLET INC** in your URL bar.

SELECT WALLET FILE...

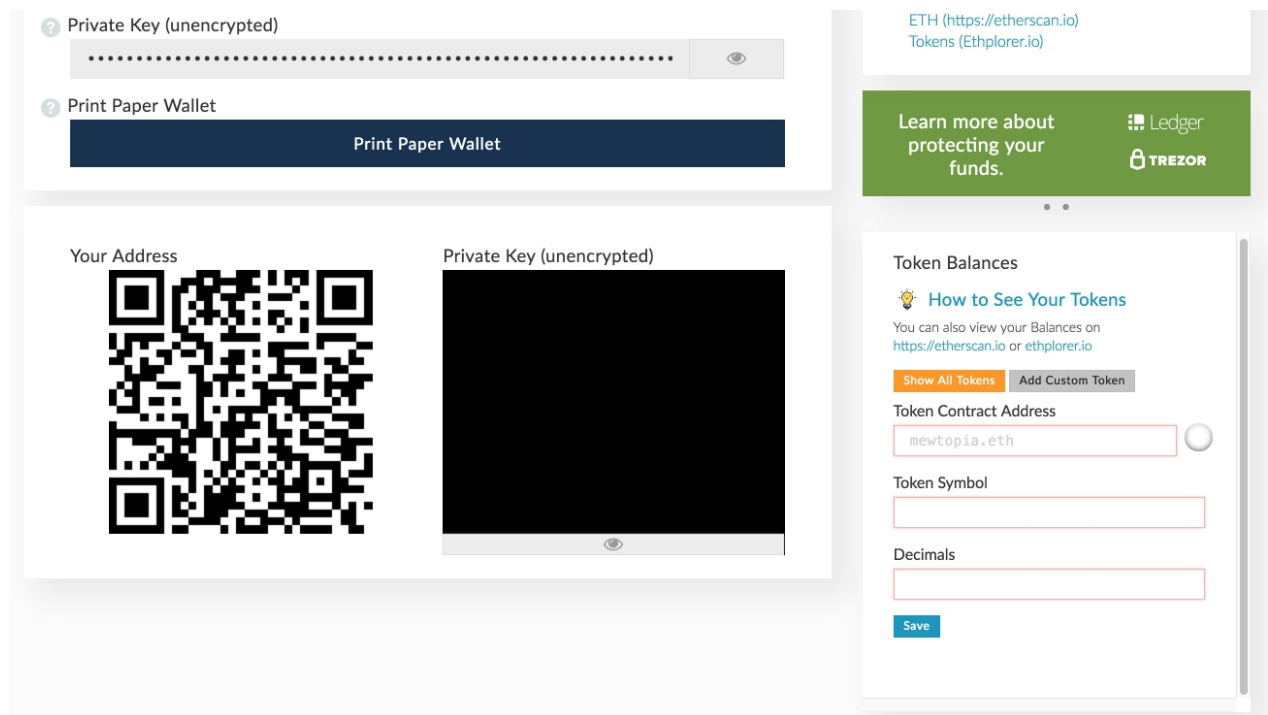
Your wallet is encrypted. Good! Please enter the password.

.....

Unlock

4. In the right sidebar you will see "Token Balances" panel. Click "Add custom token".





5. Enter token info and click "Save".

