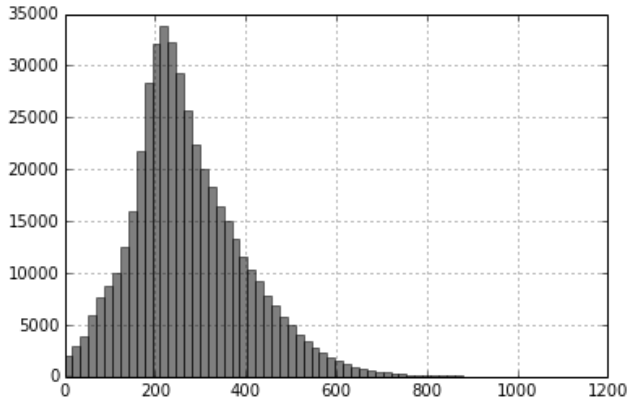


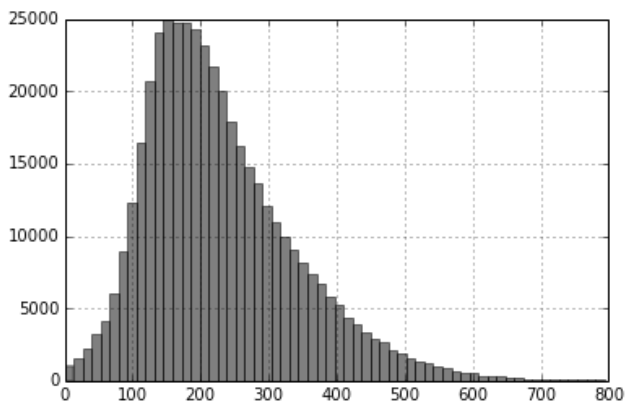
1 ALAMEDA - Residential price/sqft in 2010 dollars, 1988-2014

0.01 pct: 33.44 \$/sqft
0.99 pct: 642.88 \$/sqft
0.999 pct: 1054.1988 \$/sqft



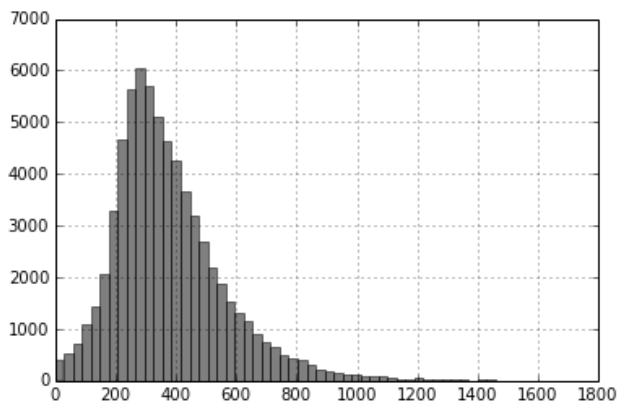
13 CONTRA COSTA - Residential price/sqft in 2010 dollars, 1988-2014

0.01 pct: 37.0 \$/sqft
0.99 pct: 568.08 \$/sqft
0.999 pct: 793.69408 \$/sqft



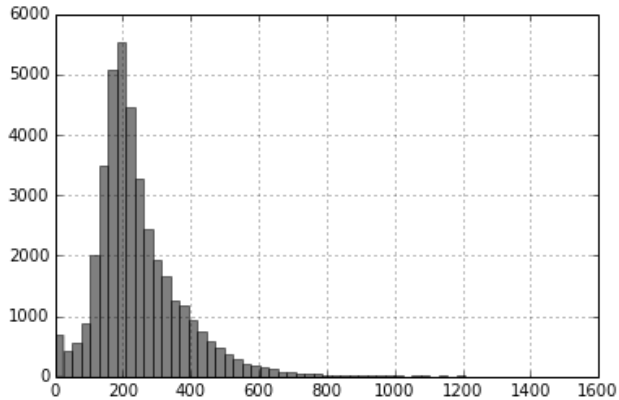
41 MARIN - Residential price/sqft in 2010 dollars, 1988-2014

0.01 pct: 45.9836 \$/sqft
0.99 pct: 1004.391 \$/sqft
0.999 pct: 1787.91652 \$/sqft



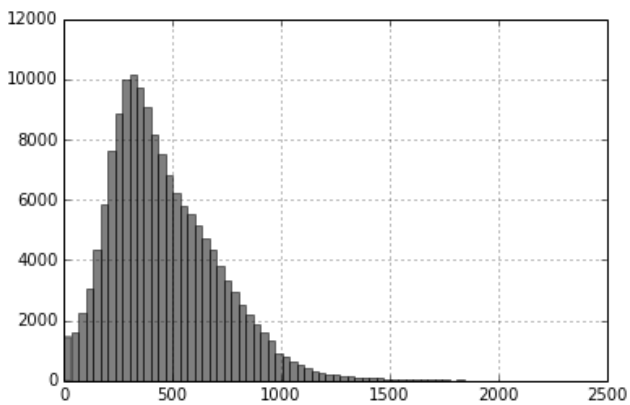
55 NAPA - Residential price/sqft in 2010 dollars, 1988-2014

0.01 pct: 12.88 \$/sqft
0.99 pct: 727.4832 \$/sqft
0.999 pct: 1577.24144 \$/sqft



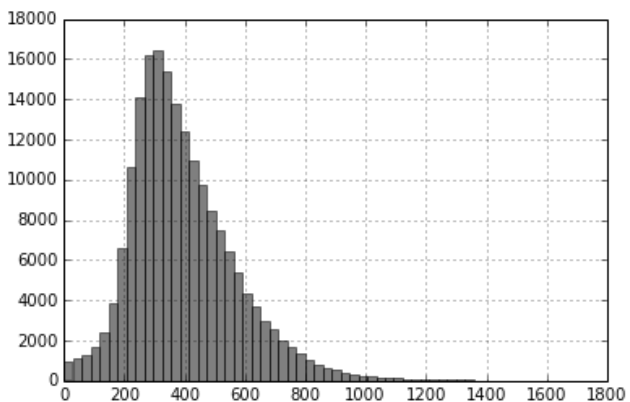
75 SAN FRANCISCO - Residential price/sqft in 2010 dollars, 1988-2014

0.01 pct: 35.37 \$/sqft
0.99 pct: 1219.934 \$/sqft
0.999 pct: 2014.46 \$/sqft



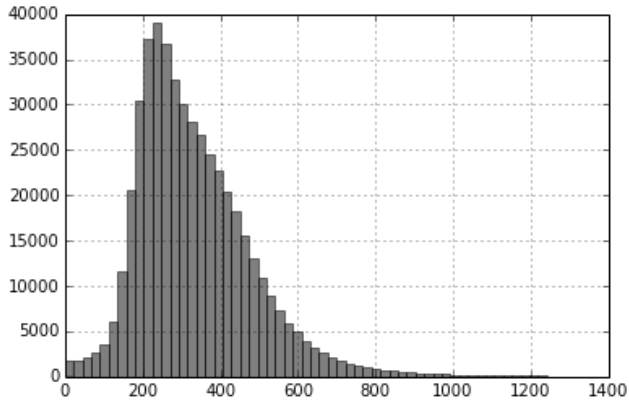
81 SAN MATEO - Residential price/sqft in 2010 dollars, 1988-2014

0.01 pct: 55.2 \$/sqft
0.99 pct: 953.1933 \$/sqft
0.999 pct: 1772.62899 \$/sqft



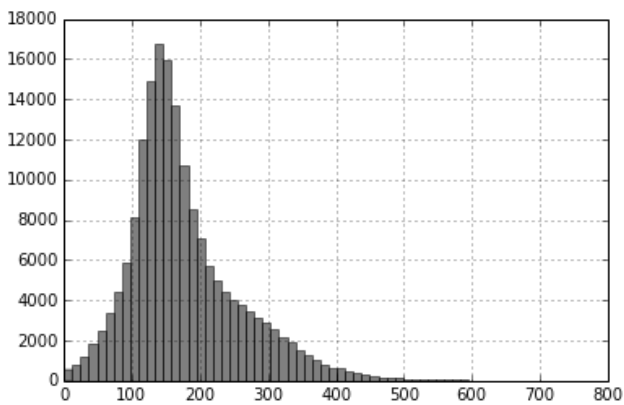
85 SANTA CLARA - Residential price/sqft in 2010 dollars, 1988-2014

0.01 pct: 61.18 \$/sqft
0.99 pct: 826.77 \$/sqft
0.999 pct: 1354.47397 \$/sqft



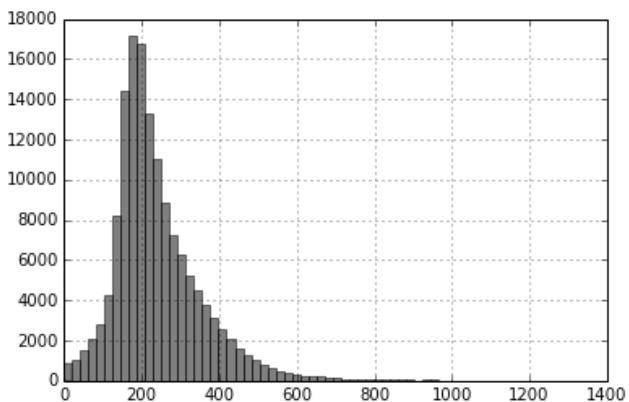
95 SOLANO - Residential price/sqft in 2010 dollars, 1988-2014

0.01 pct: 29.48 \$/sqft
0.99 pct: 436.32 \$/sqft
0.999 pct: 729.3956 \$/sqft



97 SONOMA - Residential price/sqft in 2010 dollars, 1988-2014

0.01 pct: 34.0 \$/sqft
0.99 pct: 639.52 \$/sqft
0.999 pct: 1260.35096 \$/sqft



In []: