



Smart Factory Performance Dashboard

Select Machine

All

Total Units

62248

Scrap Rate %

3.53

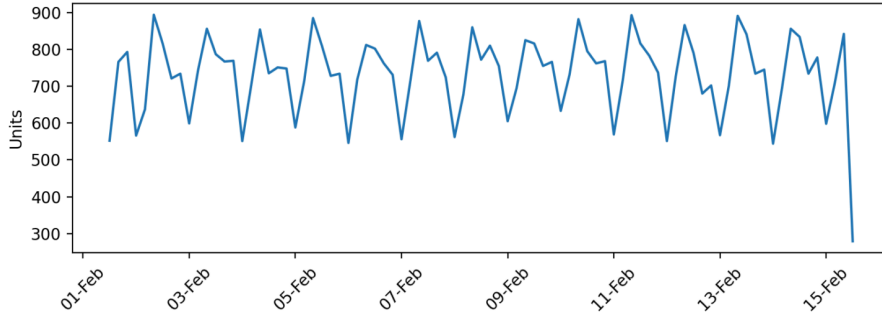
Availability %

94.8

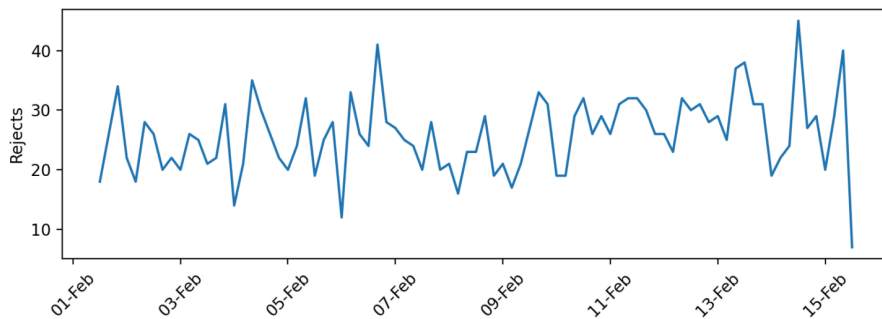
OEE %

82.3

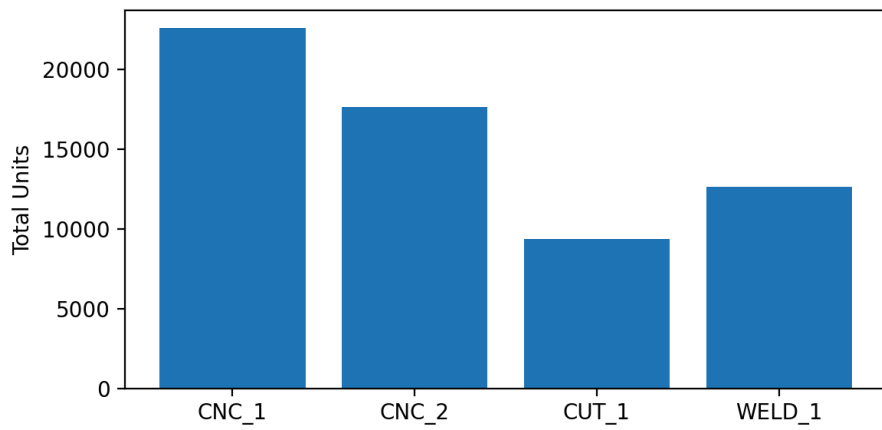
Production Trend



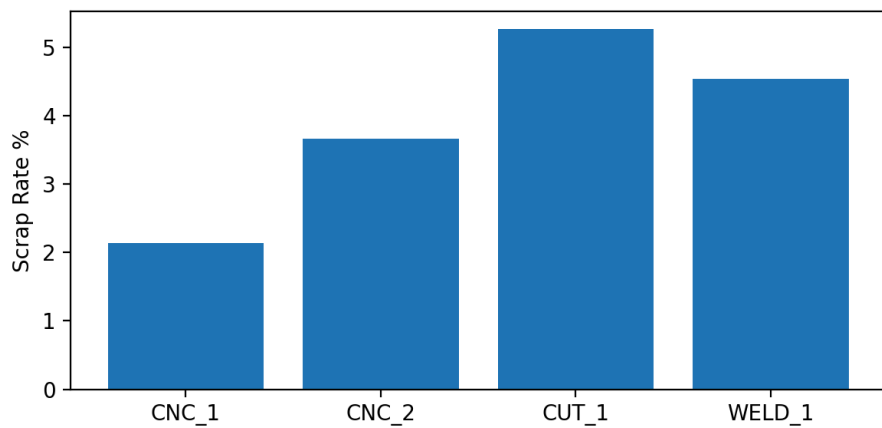
Scrap Trend



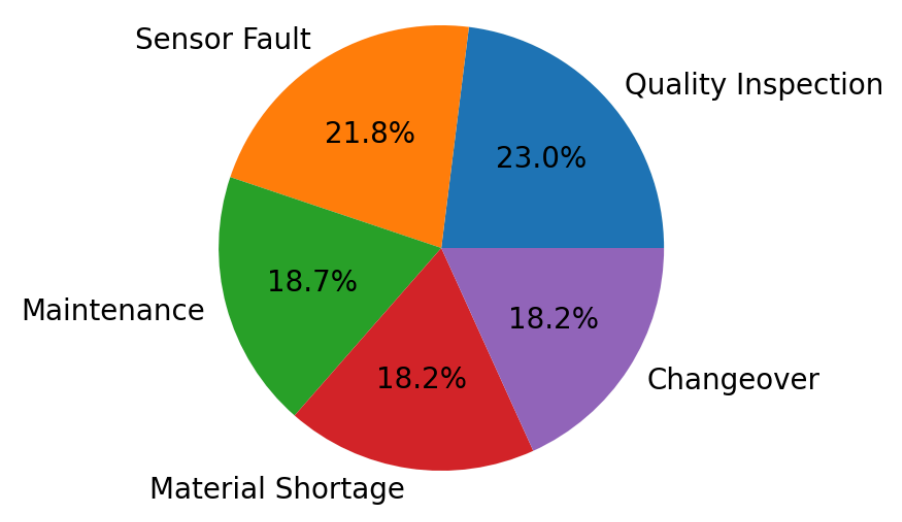
Machine Output Comparison



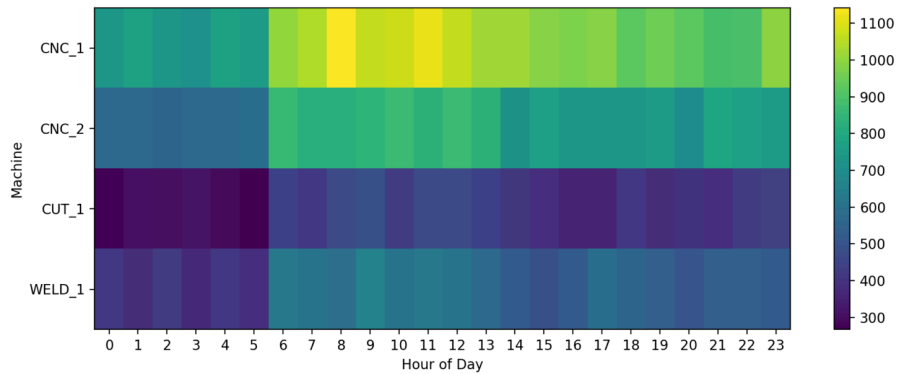
Scrap Rate by Machine



Downtime Breakdown



Hourly Production Heatmap



Daily Summary

timestamp	units	rejects	scrap_rate_%
2026-02-01 00:00:00	2111	78	3.6949
2026-02-02 00:00:00	4368	136	3.1136
2026-02-03 00:00:00	4521	145	3.2073
2026-02-04 00:00:00	4340	148	3.4101
2026-02-05 00:00:00	4459	148	3.3191
2026-02-06 00:00:00	4371	164	3.752
2026-02-07 00:00:00	4431	144	3.2498
2026-02-08 00:00:00	4437	131	2.9524
2026-02-09 00:00:00	4461	150	3.3625
2026-02-10 00:00:00	4572	154	3.3683