


## Receive products in stock

YourCompany Receipts



WH-RECEIPTS

Desk Stand with Screen



601647855638

Validate



O-BTN.validate

## Deliver products to your customers

WH/OUT/00005



WH/OUT/00005

Desk Combination



601647855644


Validate



O-BTN.validate


## Receive products tracked by lot number (activate Lots & Serial Numbers)

YourCompany Receipts




WH-RECEIPTS

Corner Desk Black




601647855640

Cable Management Box




601647855631

LOT-000002



LOT-000002

LOT-000003



LOT-000003

Validate



O-BTN.validate

## Internal transfer (activate Storage Locations)

WH/Stock



WH-STOCK

Pedal Bin



601647855649

WH/Stock/Shelf1



2601892

Validate



O-BTN.validate

## Put in Pack (activate Packages)

YourCompany Receipts



WH-RECEIPTS

Large Cabinet



601647855650


Put in Pack



O-BTN.pack

Don't have any barcode scanner? Right click on your screen > Inspect > Console and type the following command:  
`odoo.__DEBUG__.services["web.core"].bus.trigger("barcode_scanned", "setyourbarcodehere", $("o_web_client")[0])`  
and replace "setyourbarcodehere" by the barcode you would like to scan OR use our mobile app.

Validate



O-BTN.validate

## Batch picking (activate Batch Pickings)

BATCH/00002



BATCH/00002

Large Meeting Table




601647855637

Four Person Desk




601647855651

Three-Seat Sofa



601647855635

Validate



O-BTN.validate


## Batch picking with cluster pickings (activate Batch Pickings and Packages)

BATCH/00001




BATCH/00001

Cabinet with Doors



601647855652

CLUSTER-PACK-1



CLUSTER-PACK-1

Acoustic Bloc Screens



601647855653

CLUSTER-PACK-1




CLUSTER-PACK-1

Four Person Desk



601647855651

CLUSTER-PACK-2



CLUSTER-PACK-2

Validate




O-BTN.validate

Don't have any barcode scanner? Right click on your screen > Inspect > Console and type the following command:  
`odoo.__DEBUG__.services["web.core"].bus.trigger("barcode_scanned", "setyourbarcodehere", $("._o_web_client")[0])`  
and replace "setyourbarcodehere" by the barcode you would like to scan OR use our mobile app.

## GS1 Barcodes (set Barcode Nomenclature to Default GS1 Nomenclature)


### Receive products tracked by lot (activate Lots & Serial Numbers)

YourCompany Receipts




WH-RECEIPTS

Cable Management Box x5 Lot0001




(01)06016478556677(30)5(10)Lot0001

Cable Management Box x5 Lot0002




(01)06016478556677(30)5(10)Lot0002

Cable Management Box x5 Lot0003



(01)06016478556677(30)5(10)Lot0003


Validate



O-BTN.validate


### Receive products with different unit of measures (activate Units of Measure)

YourCompany Receipts




WH-RECEIPTS

Customized Cabinet (USA) 10 ft<sup>3</sup>




(01)06016478559999(3650)000010

Customized Cabinet (Metric) 2 m<sup>3</sup>



(01)06016478559982(3160)000002

Validate




O-BTN.validate

Don't have any barcode scanner? Right click on your screen > Inspect > Console and type the following command:  
`odoo.__DEBUG__.services["web.core"].bus.trigger("barcode_scanned", "setyourbarcodehere", `$( ".o_web_client" )[0]`)`  
and replace "setyourbarcodehere" by the barcode you would like to scan OR use our mobile app.  
For GS1 barcodes, add "\u001d" in front of all "("s and remove the "(" and ")"s


## Put in Pack (activate Packages)

YourCompany Receipts




WH-RECEIPTS

Individual Workplace x10




(01)06016478556332(30)10

Put in Pack: Pallet with SSCC



(00)060164712345678905(91)PAL

Validate



O-BTN.validate

Don't have any barcode scanner? Right click on your screen > Inspect > Console and type the following command:  
odoo.\_\_DEBUG\_\_.services["web.core"].bus.trigger("barcode\_scanned", "setyourbarcodehere", \\$(".o\_web\_client")[0])  
and replace "setyourbarcodehere" by the barcode you would like to scan OR use our mobile app.  
For GS1 barcodes, add "\u001d" in front of all "("s and remove the "(" and ")"s