

blinkit

India's Last Minute App

Filter Panel

Outlet Location Type

All

Outlet Size

All

Item Type

All

\$1.20M

Total sales



\$141

Avg sales



8523

No of Items



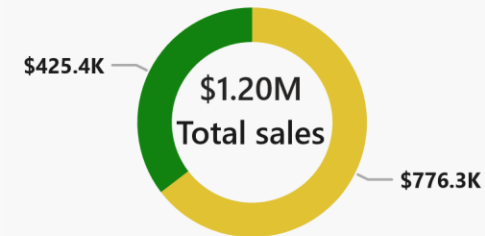
3.9

Avg Rating



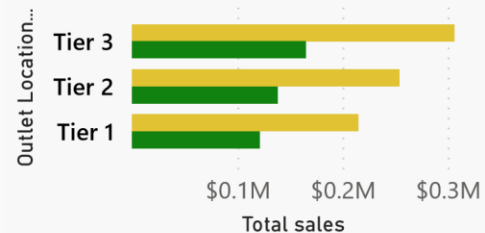
Fat Content

Low Fat Regular

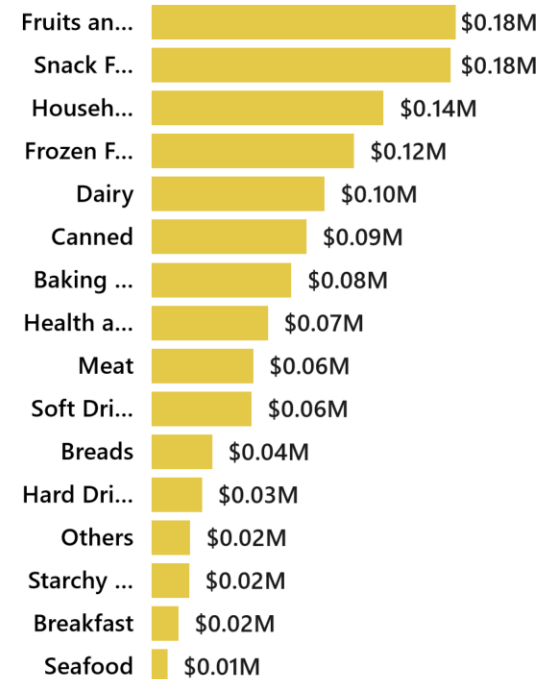


Fat by Outlet

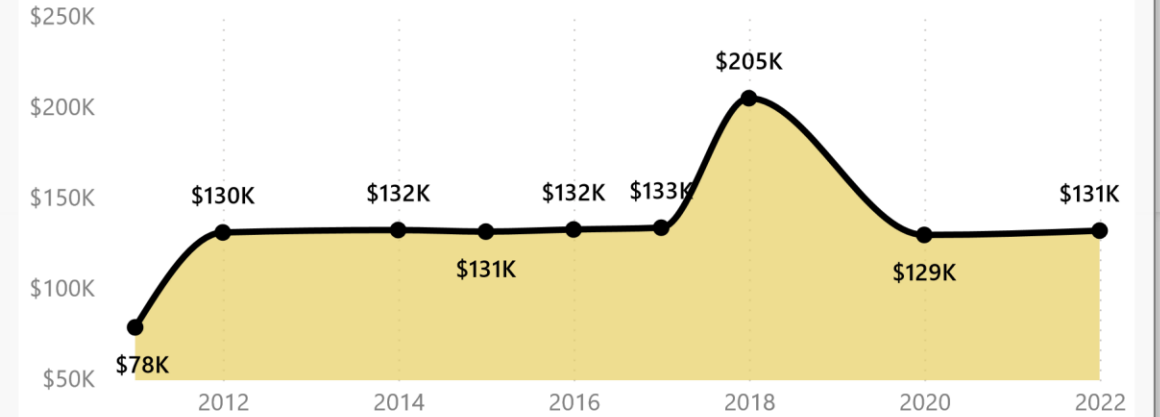
Low Fat Regular



Item Type

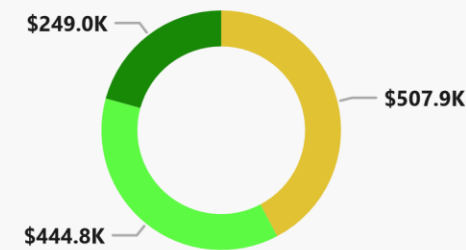


Outlet Establishment

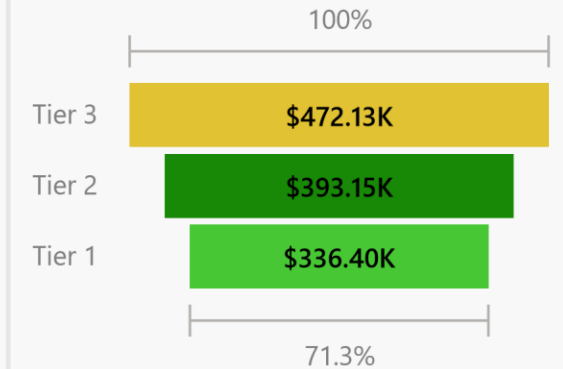


Outlet Size

Medium Small High



Outlet Location



Outlet Type

Outlet Type	Total sales	Avg sales	No of Items	Item Visibility	Avg Rating
Grocery Store	\$151,939.15	\$140.29	1083	113.57	3.93
Supermarket Type1	\$787,549.89	\$141.21	5577	338.65	3.92
Supermarket Type2	\$131,477.78	\$141.68	928	56.62	3.93
Supermarket Type3	\$130,714.67	\$139.80	935	54.80	3.91