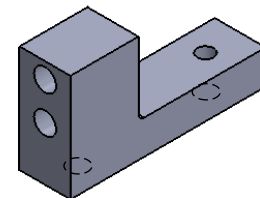


2

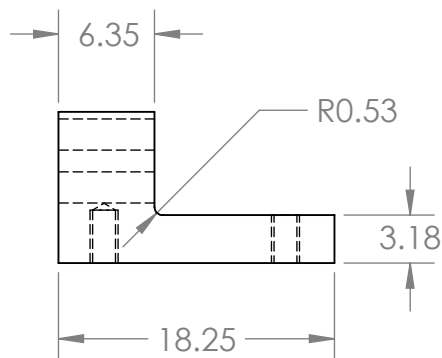
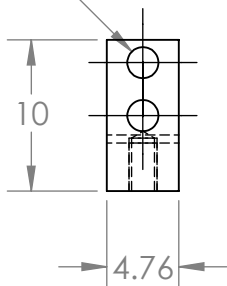
1

B

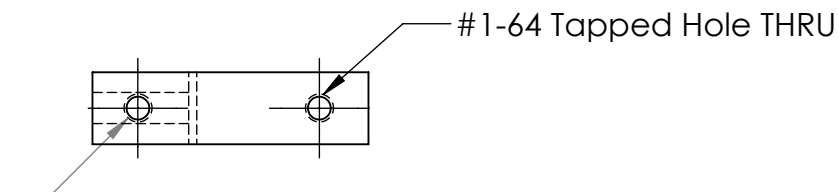
B



Ø 2.06 THRU
#1 CLR 2x



1-64 Tapped Hole
▽ 3.50



SOLIDWORKS Student Edition.
For Academic Use Only.

SidePlateSide

Dimensions are in MM
Material: Aluminum
Scale 2:1

2

1

A