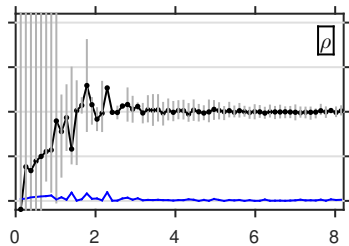
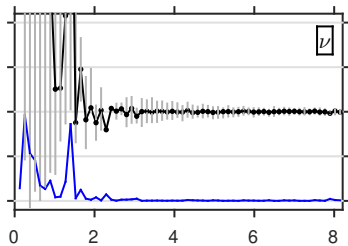
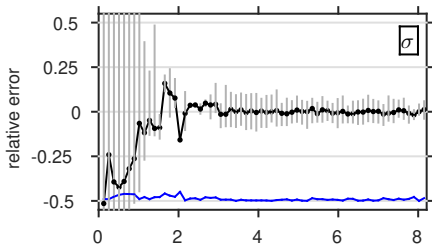


$\sigma = 1.0 \text{ km} ; \quad \nu = 2.0 ; \quad \rho = 50 \text{ km}$



$\sigma = 1.0 \text{ km} ; \quad \nu = 3.0 ; \quad \rho = 100 \text{ km}$

