

- 1) School/College Students
- 2) Remote Workers
- 3) Business people
- 4) Professors/Teachers
- 5) Bodybuilders/Athletes
- 6) Celebrities
- 7) People who wants to change their life (like obese people)
- 8) Quite possible anyone with variable daily schedules

To be specific:

Maybe people who just wants to keep track of their daily life, and being able to log the highlights/lowlights of days.

Maybe people who wants to change their life by keep track of what they are doing (new habits and etc).

Our Users: People who want their daily tasks to be organized and their historical records traceable.

User Expectation

Tracking habits/
highlights/lowligh
ts/task not done



List of Features

```
graph LR; A[List of Features] --> B[Necessary Features]; B --> C[Optional features];
```

Necessary Features:

- 1) Rapid Logging - 1 Week
- 2) Month and Date Panes - 3 Days
- 3) Different Types of Bullets - 2 days
- 4) Responsive Design - Ongoing (worked on parallelly)
- 5) Tags - 2 Days
- 6) Special List for Important Ongoing Tasks with no fixed due date - 1 Week
- 7) Session Management - Ongoing
- 8) Import images - 3 Days
- 9) Guide to use App on Landing Page - 2 Days

Optional features:

- 1) Customized templates
- 2) Export to pdf
- 3) Labels to generate weekly/monthly summary, including user-created and auto-generated
- 4) Login and database
- 5) Drag elements around for personalized layouts
- 6) 2 themes: dark/bright
- 7) Disabilities support
- 8) Handwriting
- 9) Static panel to jump around sections
- 10) Pre-built templates

customized journals - Proposed
Feature: Custom Designs and
Sketches can be added with custom
fonts. (User Personalization)



Tracking habits/
highlights/lowligh
ts/task not done

Basic feature:
bullets, daily task.
symbol, keep
things short and
simple.

Simple, Clean
UI
that's easy for
users; Intuitive
Design

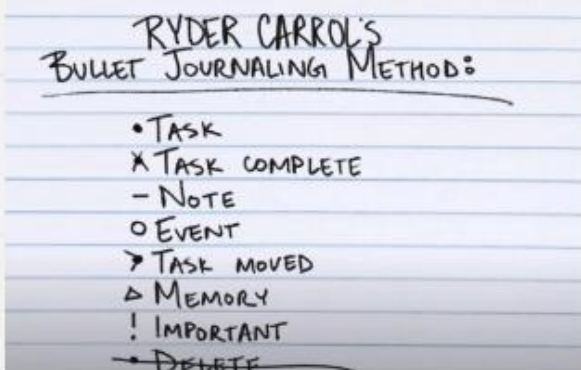
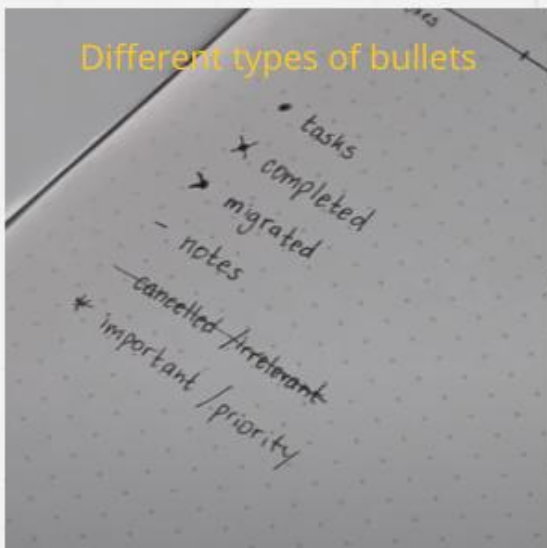
Can use color
and shape to
boost user
experience

Some idea pieces

Color
coding,
Important

Secret
Journals

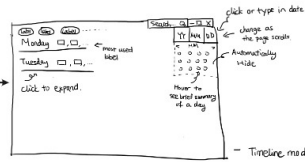
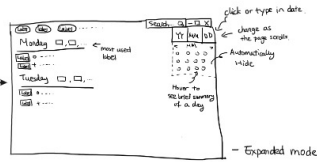
Different types of
Bullets to denote
different
meanings for the
tasks



Label:
Automatic generate / u
// Can show the label of
User can search for labe
Labels will be automatica
// Label suggestion for fr
Small button to expand
Delete keywords from cl

Sample Desktop Design
Expanded Mode: display every
bullet journals in each day

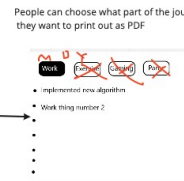
Timeline Mode: Bullet Journals are hidden
for faster scroll. Each day of the week has
the labels shown, and we can click on any
day to switch to expanded mode



Responsive Design (For Screens with lesser Width - Mobile/Tablet)
Top Pane with 7 Days of the Week that can be clicked/touched to
shift focus on to that
By sliding down the top pane, the days of the entire month
can be seen.

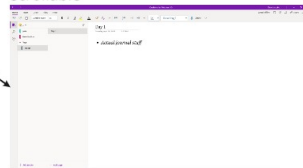
Interface design

A static panel that can jump between sessions of the journal
Tags are used to better organise the different types of
points taken down in the different days. By selecting the tag,
you can view/modify the related bullets.

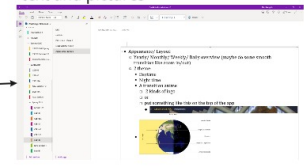


PDF Mockup(Work,Exercise tags corresponds
to static panels shown in the left)

Possible Layout with Two Left Navigation Panes
Left Most - Months with a Year Selection
Option on the Top
Second Pane - Dates of the Month that is
scrollable



Example Journal Note populated with different bullets,
text and pictures



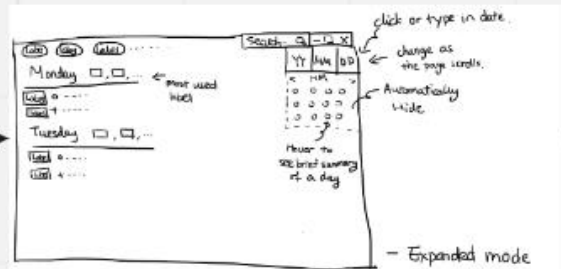
Appearance/ Layout:

Yearly/ Monthly/Weekly/ Daily preview (maybe do
some smooth transition like zoom in/out)

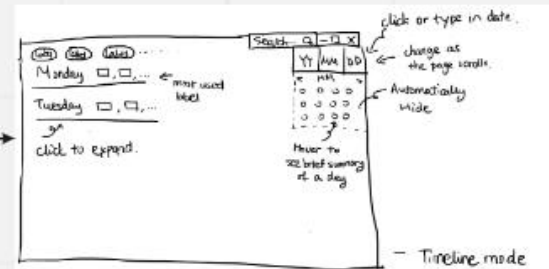
Maybe 2 themes
Bright/Dark



Sample Desktop Design
Expanded Mode: display every
bullet journals in each day

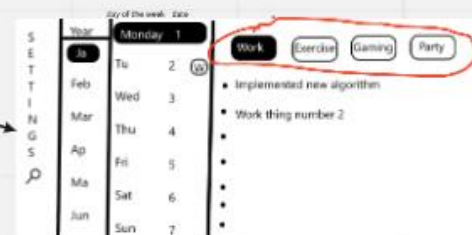


Timeline Mode: Bullet Journals are hidden
for faster scroll. Each day of the week has
the labels shown, and we can click on any
day to switch to expanded mode

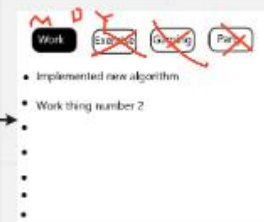


Responsive Design (For Screens with lesser Width - Mobile/Tablet)
Top Pane with 7 Days of the Week that can be clicked/touched to
shift focus on to that
By sliding down the top pane, the days of the entire month can
be seen.


A static panel that can jump between sessions of the journal
Tags are used to better organise the different types of
points taken down in the different days. By selecting the tag,
you can view/modify the related bullets.



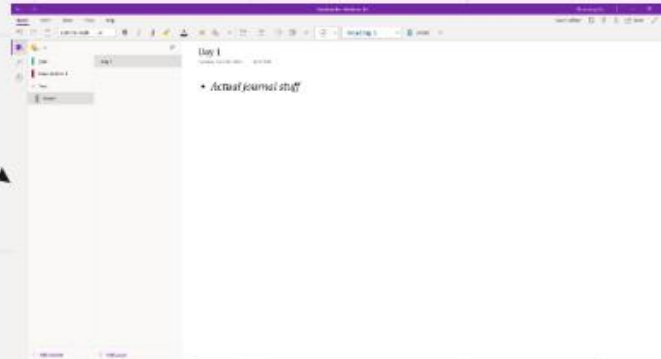
People can choose what part of the journal
they want to print out as PDF



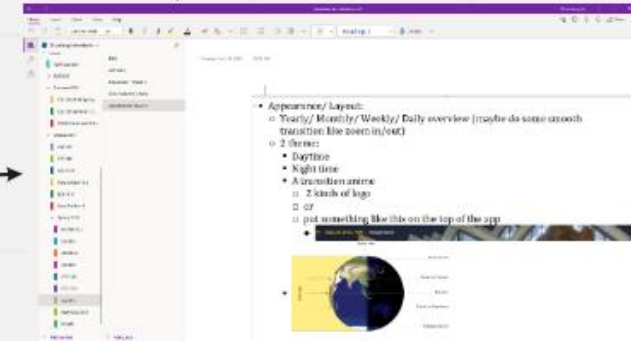
PDF Mockup(Work,Exercise tags corresponds
to static panels shown in the left)



Possible Layout with Two Left Navigation Panes
Left Most - Months with a Year Selection
Option on the Top
Second Pane - Dates of the Month that is
scrollable




Example Journal Note populated with different bullets, text and pictures



Appearance/ Layout:

Yearly/ Monthly/ Weekly/ Daily preview (maybe do some smooth transition like zoom in/out)

Maybe 2 themes
Bright/Dark




Specific Functional Explanation

Label:

Automatic generate / user create themselves (primarily)
// Can show the label of the day/month/year
User can search for labels to highlight days with these labels.
Labels will be automatically shown beside the days of the week
// Label suggestion for frequent keywords
Small button to expand and show labels
Delete keywords from choices after user actively wants to

Different looking for dates with "important" stuffs (maybe a different color or a special icon)



After Expanded



People can see the weekly/monthly/yearly overview of summaries for days with certain labels

