

The Skyscraper Center

The Global Tall Building Database of the CTBUH



This PDF was downloaded from The Skyscraper Center on 2015/11/26 UTC
For the most up to date version, please visit <http://skyscrapercenter.com>








Building List

100 Tallest Completed Buildings in the World

Completed	Architecturally Topped Out	Structurally Topped Out	Under Construction	On Hold	Never Completed	Proposed	Vision	Demolished
-----------	----------------------------	-------------------------	--------------------	---------	-----------------	----------	--------	------------

#	Building Name	City	Height (m)	Height (ft)	Floors	Completed	Material	Use
1	Burj Khalifa	Dubai	828	2,717	163	2010	steel/concrete	office / residential / hotel
2	Makkah Royal Clock Tower	Mecca	601	1,972	120	2012	steel/concrete	other / hotel
3	One World Trade Center	New York City	541.3	1,776	94	2014	composite	office
4	TAIPEI 101	Taipei	508	1,667	101	2004	composite	office
5	Shanghai World Financial Center	Shanghai	492	1,614	101	2008	composite	hotel / office
6	International Commerce Centre	Hong Kong	484	1,588	108	2010	composite	hotel / office
7	Petronas Twin Tower 1	Kuala Lumpur	451.9	1,483	88	1998	composite	office
7	Petronas Twin Tower 2	Kuala Lumpur	451.9	1,483	88	1998	composite	office
9	Zifeng Tower	Nanjing	450	1,476	66	2010	composite	hotel / office
10	Willis Tower	Chicago	442.1	1,451	108	1974	steel	office
11	KK100	Shenzhen	441.8	1,449	100	2011	composite	hotel / office
12	Guangzhou International Finance Center	Guangzhou	438.6	1,439	103	2010	composite	hotel / office
13	Trump International Hotel & Tower	Chicago	423.2	1,389	98	2009	concrete	residential / hotel
14	Jin Mao Tower	Shanghai	420.5	1,380	88	1999	composite	hotel / office
15	Princess Tower	Dubai	413.4	1,356	101	2012	steel/concrete	residential
16	Al Hamra Tower	Kuwait City	412.6	1,354	80	2011	concrete	office
17	Two International Finance Centre	Hong Kong	412	1,352	88	2003	composite	office
18	23 Marina	Dubai	392.4	1,287	88	2012	concrete	residential
19	CITIC Plaza	Guangzhou	390.2	1,280	80	1996	concrete	office
20	Shun Hing Square	Shenzhen	384	1,260	69	1996	composite	office
21	Burj Mohammed Bin Rashid	Abu Dhabi	381.2	1,251	88	2014	concrete	residential
22	Empire State Building	New York City	381	1,250	102	1931	steel	office
23	Elite Residence	Dubai	380.5	1,248	87	2012	concrete	residential
24	Central Plaza	Hong Kong	373.9	1,227	78	1992	concrete	office
25	Bank of China Tower	Hong Kong	367.4	1,205	72	1990	composite	office
26	Bank of America Tower	New York City	365.8	1,200	55	2009	composite	office
27	Almas Tower	Dubai	360	1,181	68	2008	concrete	office
28	JW Marriott Marquis Hotel Dubai Tower 1	Dubai	355.4	1,166	82	2012	concrete	hotel
28	JW Marriott Marquis Hotel Dubai Tower 2	Dubai	355.4	1,166	82	2013	concrete	hotel
30	Emirates Tower One	Dubai	354.6	1,163	54	2000	composite	office
31	OKO - Residential Tower	Moscow	353.6	1,160	90	2015	concrete	residential / serviced apartments / hotel
32	The Torch	Dubai	352	1,155	86	2011	concrete	residential
33	The Pinnacle	Guangzhou	350.3	1,149	60	2012	concrete	office
34	T & C Tower	Kaohsiung	347.5	1,140	85	1997	composite	hotel / office / retail
35	Aon Center	Chicago	346.3	1,136	83	1973	steel	office
36	The Center	Hong Kong	346	1,135	73	1998	steel	office
37	John Hancock Center	Chicago	343.7	1,128	100	1969	steel	residential / office
38	ADNOC Headquarters	Abu Dhabi	342	1,122	76	2015	concrete	office
39	Wuxi International Finance Square	Wuxi	339	1,112	68	2014	composite	hotel / office
40	Chongqing World Financial Center	Chongqing	338.9	1,112	72	2015	composite	office
41	Mercury City Tower	Moscow	338.8	1,112	75	2013	concrete	residential / office
42	Tianjin World Financial Center	Tianjin	336.9	1,105	75	2011	composite	office
43	Shimao International Plaza	Shanghai	333.3	1,094	60	2006	concrete	hotel / office / retail

#	Building Name	City	Height (m)	Height (ft)	Floors	Completed	Material	Use
44	Rose Rayhaan by Rotana	Dubai	333	1,093	71	2007	composite	hotel
45	Minsheng Bank Building	Wuhan	331	1,086	68	2008	steel	office
46	China World Tower	Beijing	330	1,083	74	2010	composite	hotel / office
47	Keangnam Hanoi Landmark Tower	Hanoi	328.6	1,078	72	2012	concrete	hotel / residential / office
48	Longxi International Hotel	Jiangyin	328	1,076	72	2011	composite	residential / hotel
49	Al Yaqoub Tower	Dubai	328	1,076	69	2013	concrete	hotel / office
50	Wuxi Suning Plaza 1	Wuxi	328	1,076	67	2014	composite	hotel / serviced apartments / office
51	The Index	Dubai	326	1,070	80	2010	concrete	residential / office
52	The Landmark	Abu Dhabi	324	1,063	72	2013	concrete	residential / office
53	Deji Plaza	Nanjing	324	1,063	62	2013	composite	hotel / office
54	Q1 Tower	Gold Coast	322.5	1,058	78	2005	concrete	residential
55	Wenzhou Trade Center	Wenzhou	321.9	1,056	68	2011	concrete	hotel / office
56	Burj Al Arab	Dubai	321	1,053	56	1999	composite	hotel
57	Nina Tower	Hong Kong	320.4	1,051	80	2006	concrete	hotel / office
58	Chrysler Building	New York City	318.9	1,046	77	1930	steel	office
59	New York Times Tower	New York City	318.8	1,046	52	2007	steel	office
60	HHHR Tower	Dubai	317.6	1,042	72	2010	concrete	residential
61	Nanjing International Youth Cultural Centre T...	Nanjing	314.5	1,032	68	2015	composite	hotel / office
62	Bank of America Plaza	Atlanta	311.8	1,023	55	1992	composite	office
63	Moi Center Tower A	Shenyang	311	1,020	75	2014	composite	hotel / office
64	U.S. Bank Tower	Los Angeles	310.3	1,018	73	1990	steel	office
65	Ocean Heights	Dubai	310	1,017	83	2010	concrete	residential
66	Menara Telekom	Kuala Lumpur	310	1,017	55	2001	concrete	office
67	Fortune Center	Guangzhou	309.4	1,015	73	2015	composite	office
68	Pearl River Tower	Guangzhou	309.4	1,015	71	2013	composite	office
69	Emirates Tower Two	Dubai	309	1,014	56	2000	concrete	hotel
70	Stalnaya Vershina	Moscow	308.9	1,013	72	2015	composite	hotel / office
71	Burj Rafal	Riyadh	307.9	1,010	68	2014	concrete	residential / hotel
72	The Franklin - North Tower	Chicago	306.9	1,007	60	1989	composite	office
73	Cayan Tower	Dubai	306.4	1,005	73	2013	concrete	residential
74	One57	New York City	306.1	1,004	75	2014	steel/concrete	residential / hotel
75	East Pacific Center Tower A	Shenzhen	306	1,004	85	2013	concrete	residential
76	The Shard	London	306	1,004	73	2013	composite	residential / hotel / office
77	JPMorgan Chase Tower	Houston	305.4	1,002	75	1982	composite	office
78	Etihad Towers T2	Abu Dhabi	305.3	1,002	80	2011	concrete	residential
79	Northeast Asia Trade Tower	Incheon	305	1,001	68	2011	composite	residential / hotel / office
80	Baiyoke Tower II	Bangkok	304	997	85	1997	concrete	hotel
81	Wuxi Maoye City - Marriott Hotel	Wuxi	303.8	997	68	2014	composite	hotel
82	Two Prudential Plaza	Chicago	303.3	995	64	1990	concrete	office
83	Diwang International Fortune Center	Liuzhou	303	994	75	2015	composite	residential / hotel / office
84	Jiangxi Nanchang Greenland Central Plaza 1	Nanchang	303	994	59	2015	composite	office
84	Jiangxi Nanchang Greenland Central Plaza 2	Nanchang	303	994	59	2015	composite	office
86	Shenzhen Changcheng Center	Shenzhen	303	994	61	2014	composite	hotel / office
87	Leatop Plaza	Guangzhou	302.7	993	64	2012	composite	office
88	Wells Fargo Plaza	Houston	302.4	992	71	1983	steel	office
89	Kingdom Centre	Riyadh	302.3	992	41	2002	steel/concrete	residential / hotel / office
90	The Address	Dubai	302.2	991	63	2008	concrete	residential / hotel
91	Capital City Moscow Tower	Moscow	301.8	990	76	2010	concrete	residential
92	Greenland Puli Center	Jinan	301	988	61	2015	composite	residential / office
93	Doosan Haeundae We've the Zenith Tower A	Busan	300	984	80	2011	concrete	residential

#	Building Name	City	Height (m)	Height (ft)	Floors	Completed	Material	Use
94	 Torre Costanera	Santiago	300	984	62	2014	concrete	office
95	 Abeno Harukas	Osaka	300	984	60	2014	steel	hotel / office / retail
95	 Arraya Tower	Kuwait City	300	984	60	2009	concrete	office
97	 Aspire Tower	Doha	300	984	36	2007	composite	hotel / office
98	 First Canadian Place	Toronto	298.1	978	72	1975	steel	office
99	 One Island East	Hong Kong	298.1	978	68	2008	concrete	office
100	 Ilham Baru Tower	Kuala Lumpur	298	978	64	2015	concrete	residential / office