

Global Cybersecurity Threats Report - 2015-2024

Year

▼

All

▼

Country

▼

All

▼

Attack Type

▼

All

▼

Attack Source

▼

All

▼

Target Industry

▼

All

▼

Security Vulnerability

▼

All

▼

151.48K

Financial Loss

2bn

Affected Users

36.5

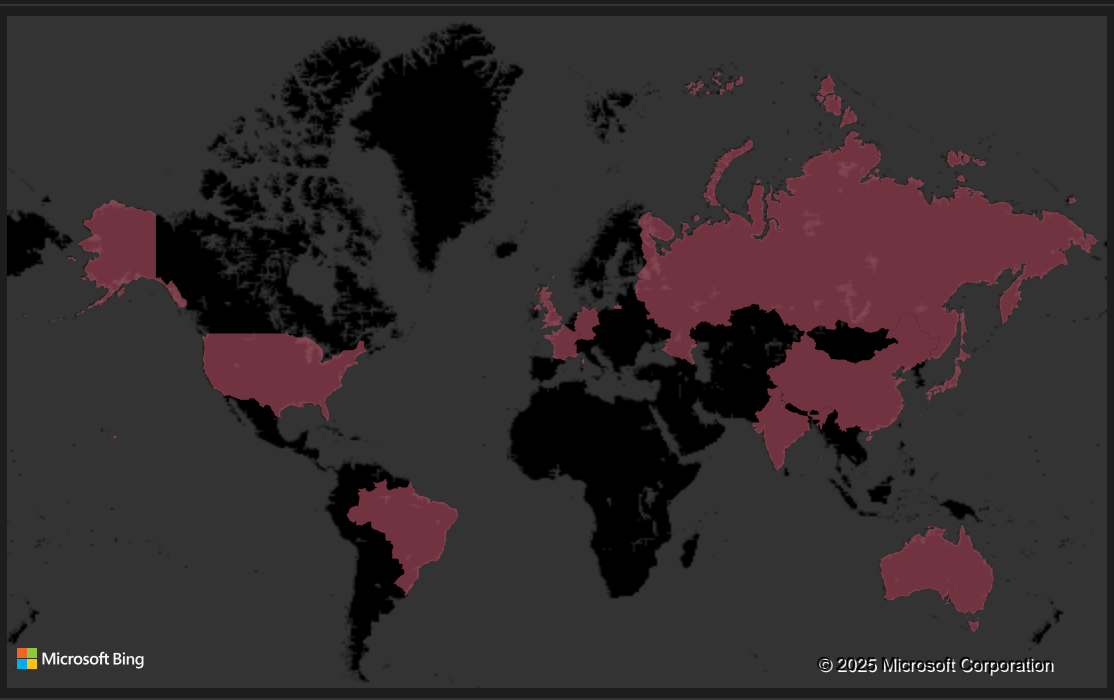
Avg Resolution Time

3000

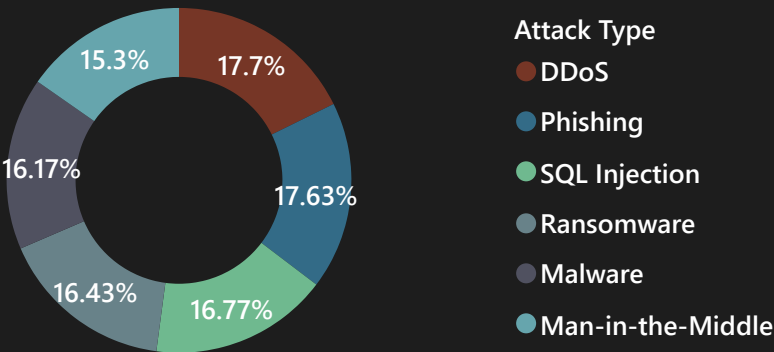
AttackCount

Phishing

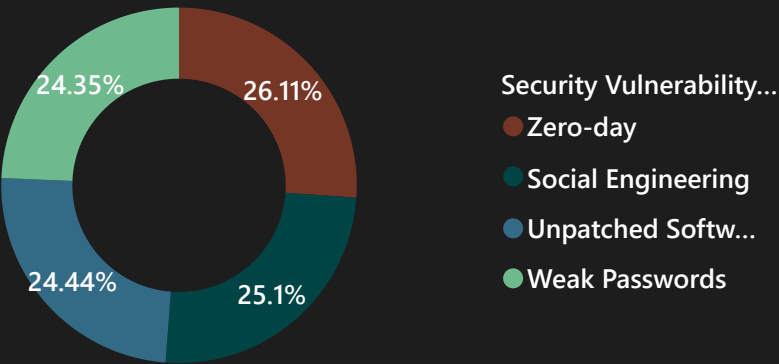
TopThreatType




Attack Type



Security Vulnerability Type



Financial Loss by Target Industry



1,51,478.91

Financial Loss

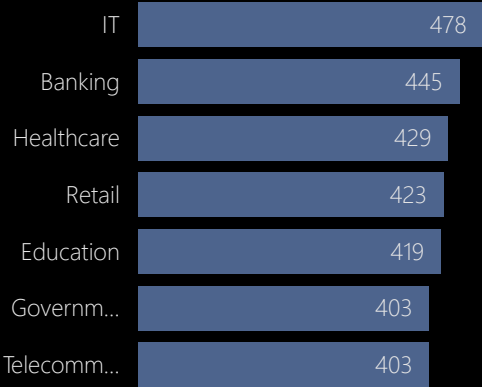
Global Industry Threats Report - All Years

2015	2016	2017	2018	2019	2020	2021	2022	2023	2024
------	------	------	------	------	------	------	------	------	------

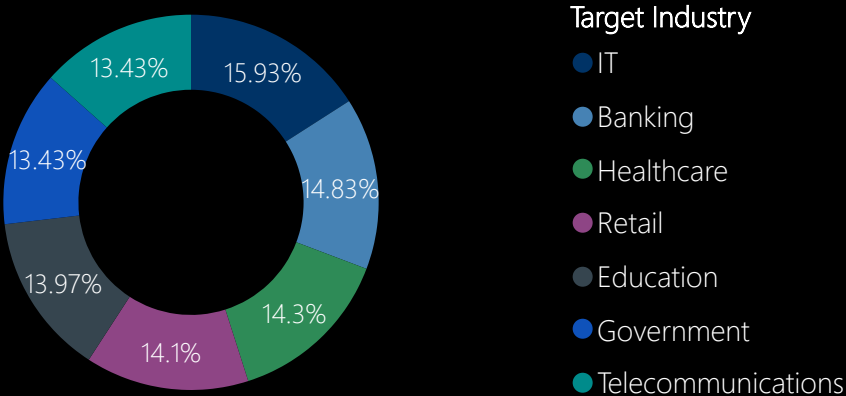
Financial Loss by Industry



Attacks



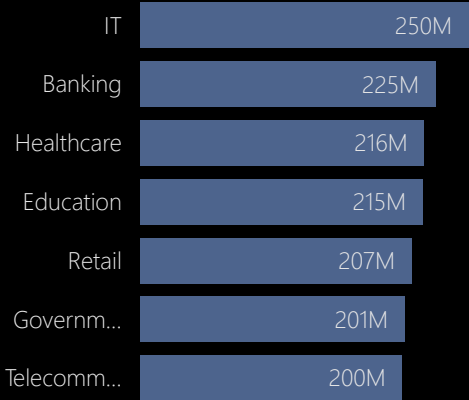
Total Attacks



Avg Resolution Time



Affected Users



Impacted Industry	Financial Loss	Attacks	Avg Res. by Mitig.	Affected User:
Telecommunications	20.46K	403	37.18	200M
Retail	21.12K	423	37.17	207M
IT	24.81K	478	36.02	250M
Healthcare	21.04K	429	35.78	216M
Government	21.21K	403	37.59	201M
Education	20.07K	419	35.91	215M
Banking	22.77K	445	35.72	225M

Year

All

14,566.12

Financial Loss


Global Cybersecurity Threats- Country: In...

- Australia
- Brazil
- China
- France
- Germany
- India
- Japan
- Russia
- UK
- USA

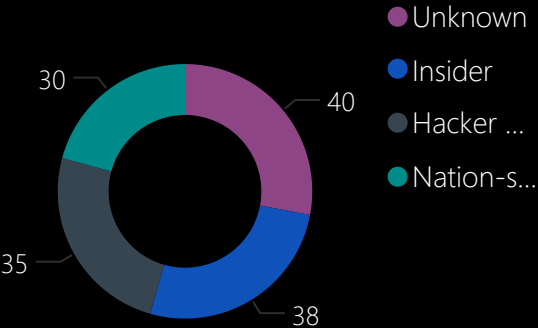
Attack Type



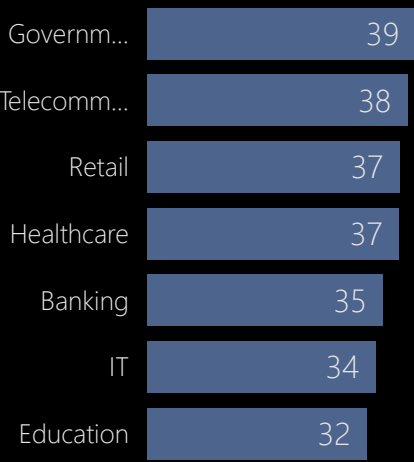
Financial Loss by Industry



Resolution Time - Source



Attack Source



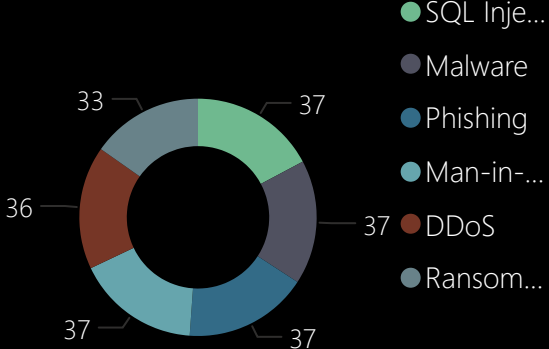
Attack Source



Affected Users



Resolution Time -Attack Type



Number of
Affected Users

424

Country

Total Attacks

Avg Resol

Australia

Brazil

China

France

Germany

India

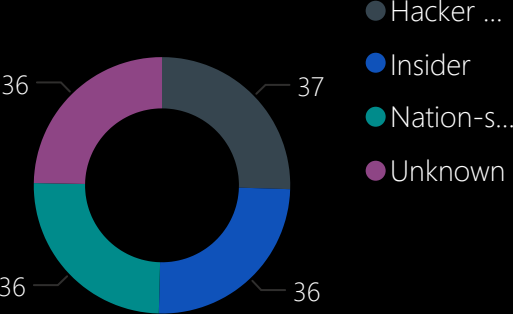
Total

1

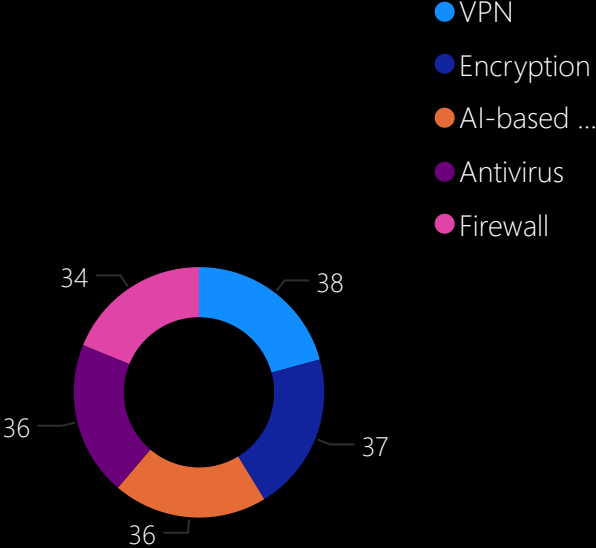
1

Country	Total Financial Loss	Total Attacks	Total Affected Users	Avg Resolution Time	Avg Resolution by Mitigation
UK	16,502.99	321	157464983	36.925233644859816	36.75
Germany	15,793.24	291	147675358	36.017182130584196	36.16
Brazil	15,782.62	310	168806980	37.76129032258064	38.38
Australia	15,403.00	297	150011830	36.48148148148148	36.84
Japan	15,197.34	305	148711814	37.09836065573771	37.02
France	14,972.28	305	156229142	36.21639344262295	36.27
USA	14,812.12	287	144200870	35.30662020905923	35.29
Russia	14,734.73	295	152191835	35.53559322033898	35.57
India	14,566.12	308	149178659	35.93181818181818	36.04
China	13,714.47	281	139580938	37.39857651245551	37.50
Total	1,51,478.91	3000	1514052409	36.476	36.47

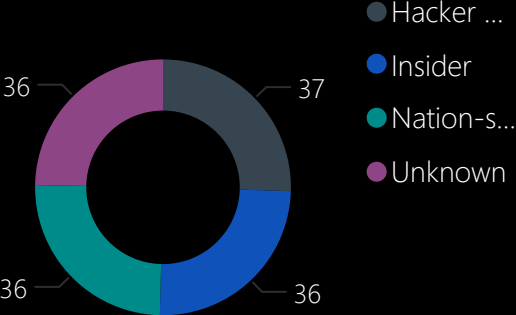
Resolution Time - Source



Resolution Time - Source



Resolution Time - Source



Build visuals with your data

Select or drag fields from the **Data** pane onto the report canvas.

