


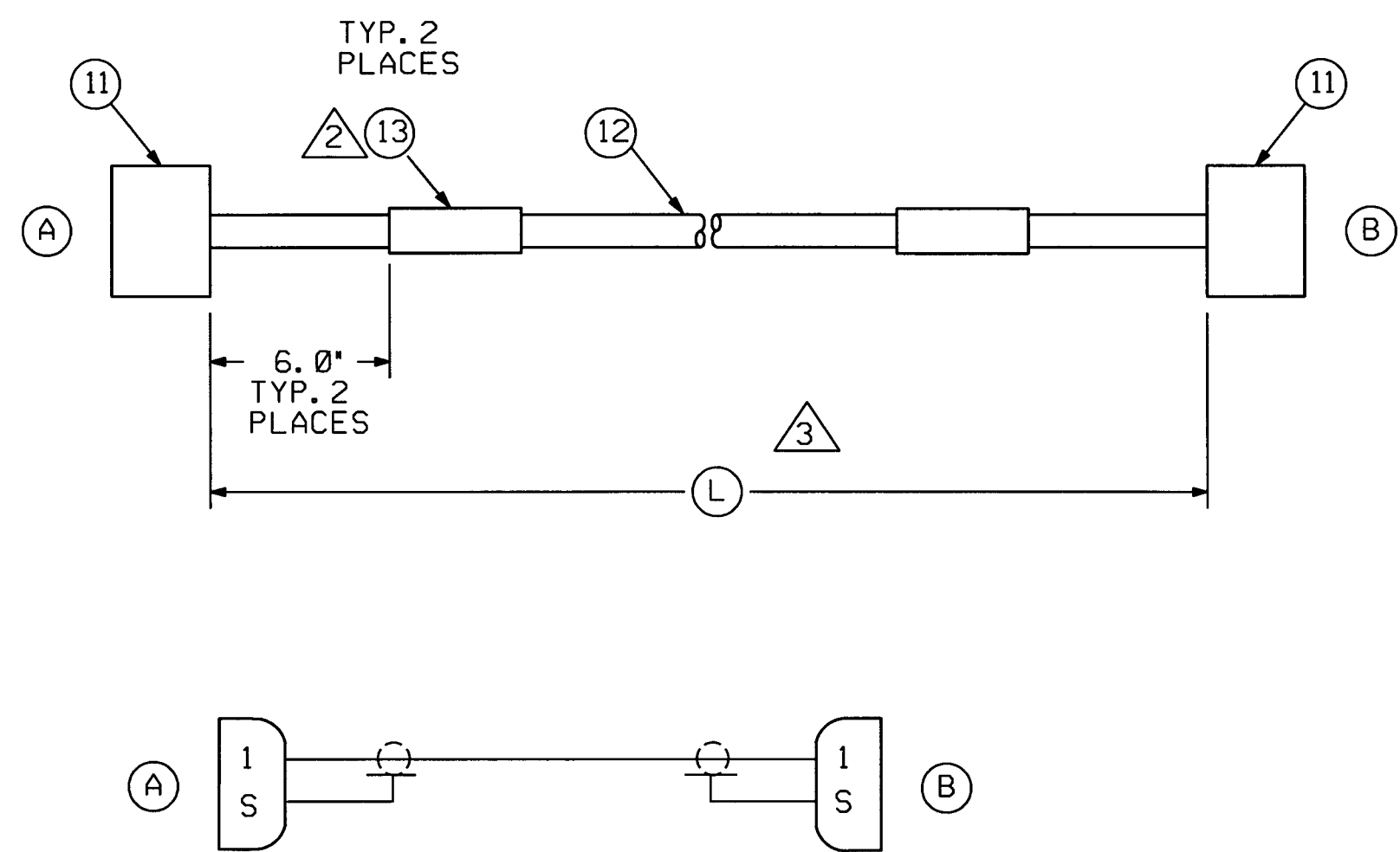
RELEASED	REVISIONS				
	ZONE	LTR	DESCRIPTION	DATE	APPROVED
		H	ECR: 1181640 INC. LIVIU CONSTANTINESCU	23 OCT. 01	S. H.

NOTES: 1. NOTES, WIRE DESCRIPTION & ASSOCIATED SPECS. ARE CONTAINED IN CONTROL DWG 49100.01.7.300 USE AS REQUIRED.


2. INSTALL MARKERS AS SHOWN AT THE END OF EACH BREAKOUT TO IDENTIFY DRAWING NUMBER.

3. CABLE LENGTHS ARE LISTED IN TABLE BELOW REFER TO PARTS LIST FOR VALID TABULATIONS.

PART NUMBER	LENGTH (L)	REMARKS
351 81 - CA1 75638 - 01	01 FOOT	SEE SEPARATE PARTS LIST FOR DIFFERENCES
351 81 - CA1 75638 - 02	03 FEET	
351 81 - CA1 75638 - 03	06 FEET	
351 81 - CA1 75638 - 04	10 FEET	
351 81 - CA1 75638 - 05	15 FEET	
351 81 - CA1 75638 - 06	30 FEET	
351 81 - CA1 75638 - 07	100 FEET	
351 81 - CA1 75638 - 08	191 FEET	
351 81 - CA1 75638 - 09	40 FEET	
351 81 - CA1 75638 - 10	145 FEET	
351 81 - CA1 75638 - 18	60 FEET	
351 81 - CA1 75638 - 19	278 FEET	
351 81 - CA1 75638 - 20	70 FEET	



DISTRIBUTION STATEMENT D. Distribution authorized to the Department of Defense and U.S. Department of Defense contractors only due to critical technology, effective 2 Feb 2004. Other requests for this document shall be referred to U.S. PEO STRI - SFAE-STRI-PS-E-V. Warning: This document contains technical data whose export is restricted by Arms-Export Control Act (Title 22, U.S.C 2751, et seq.) or the Export Administration Act of 1979, as amended (Title 50, U.S.C., App. 2401, et seq.)

UNLESS OTHERWISE SPECIFIED TOLERANCES XXX .XXX XXXX ANGLES + + + + ALL DIMENSIONS APPLY AFTER FINISHING ALL DIMENSIONS IN INCHES		CONTRACT GENERAL		CAE MONTREAL CANADA			
		DRAWN	R.TAILLON	15OCT93	TITLE CABLE ASSEMBLY		
		CHECKED	RP BRAIS	19OCT93			
		APPROVED (D.O.)					
MATERIAL		APPROVED		23 OCT. 01	SIZE B	CAGE CODE 35181	DWG. NO. CA175638.01.3.817
SPEC FINISH		NEXT ASSY		USED ON	SCALE	NONE	WT
SPEC		APPLICATION			SHEET 1 OF 1		