
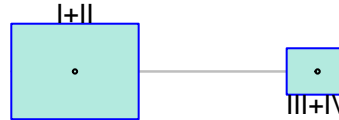


## Nomogram

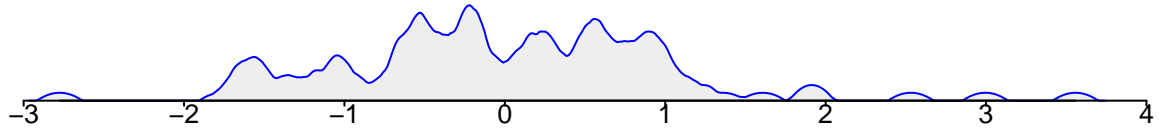
Points



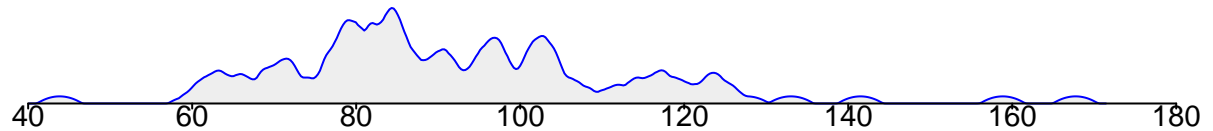
Stage\*\*




RiskScore\*\*\*



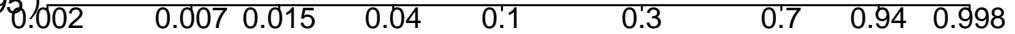
Total points



$Pr(\text{time} < 1825)$



$Pr(\text{time} < 1095)$



$Pr(\text{time} < 365)$

