

Real Estate Sales Performance Dashboard

Multiple selecti... ▾

2.08M

Sales



1.84M

Target

2.68M

Revenue

275

Total Property

Properties

53

Vacant

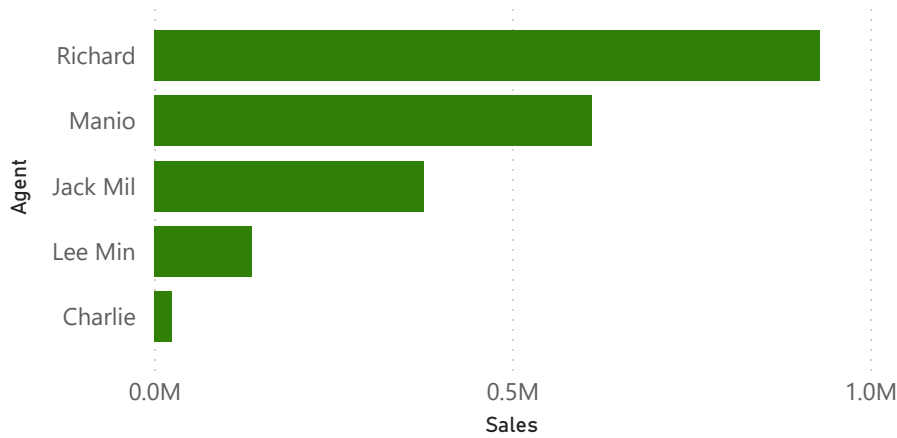
47

Occupied

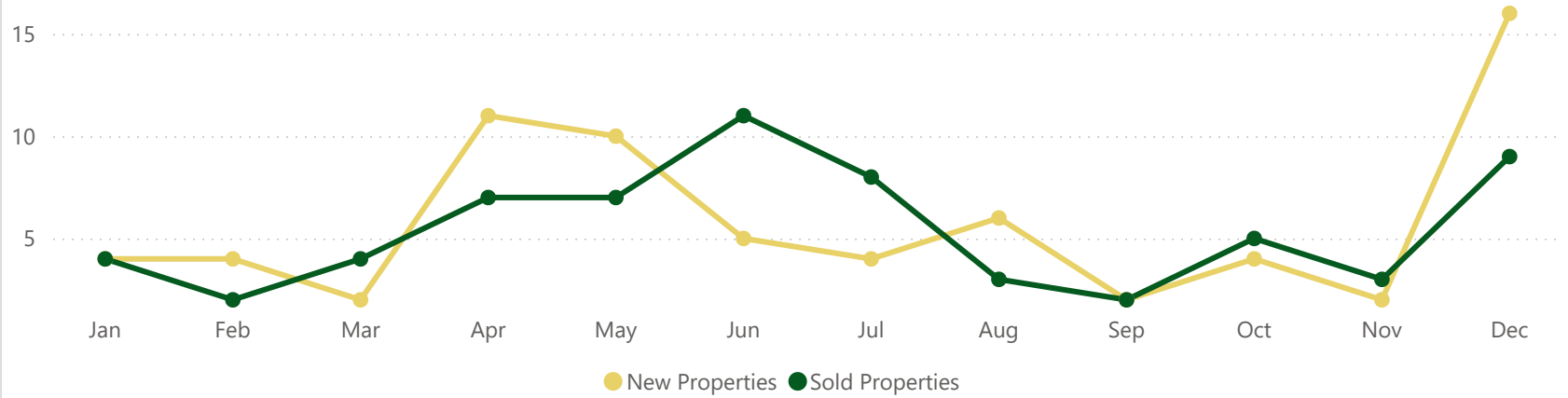
35

Unlisting

Sales by Agent



Sold Properties vs New Properties



Agent Contribution

Richard

44.71%

Manio

29.40%

Jack Mil

18.10%

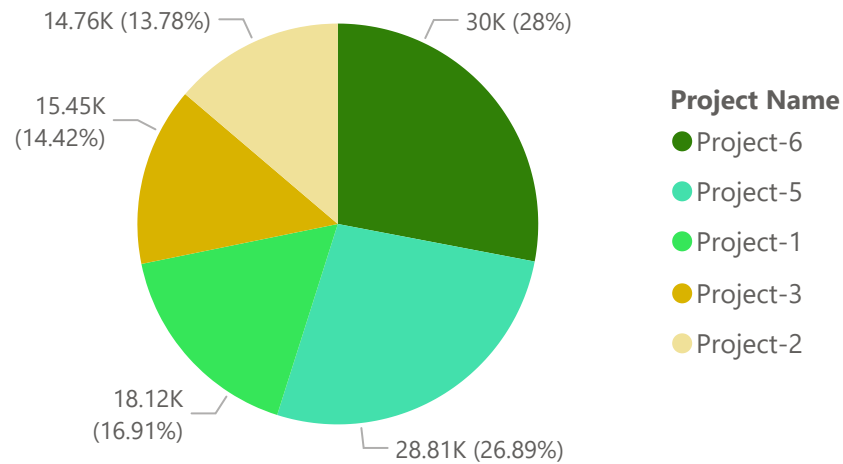
Lee Min

6.58%

Charlie

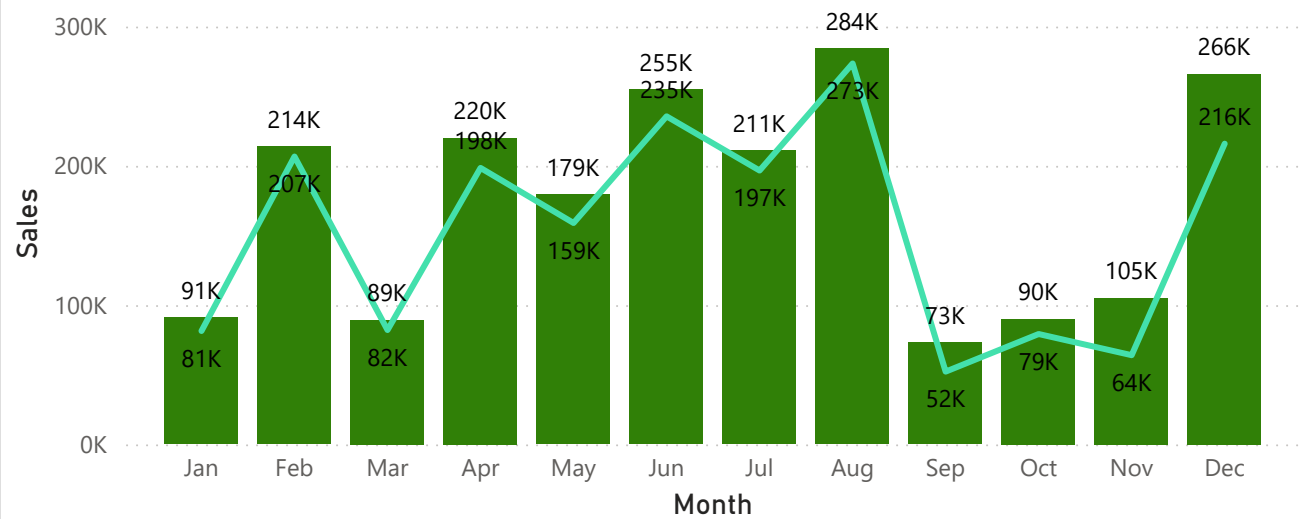
1.20%

Project Wise Average Revenue



Sales and Target by Month

Sales Target

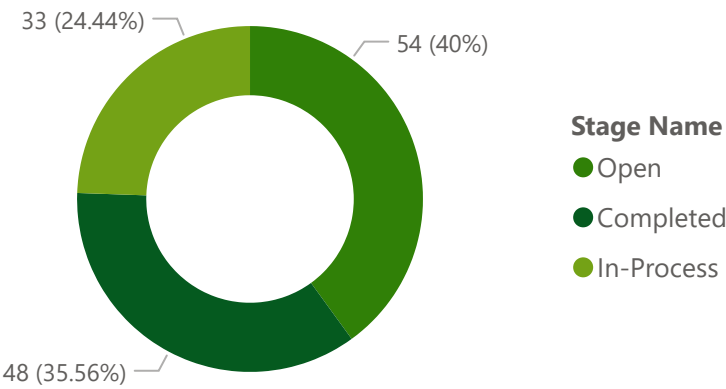


Real Estate Sales Performance Dashboard

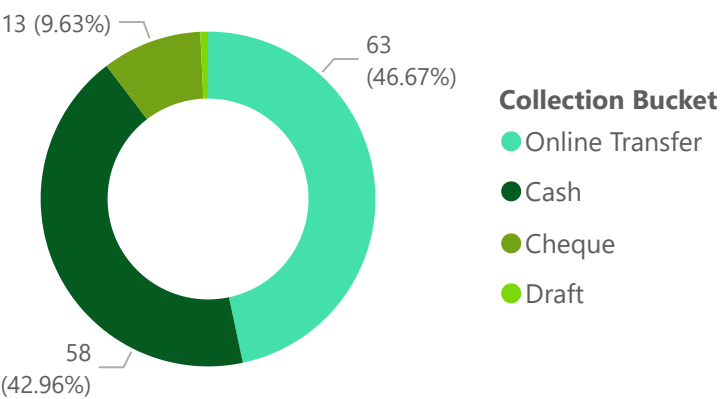
All

▼

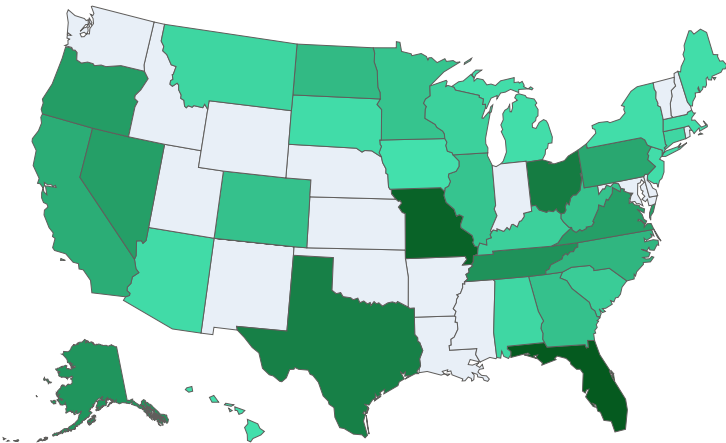
Stage-Wise Count



Count of Account Name by Collection Bucket



State-Wise Sales



Property ID	Agent	Description
00-32641051	Charlie	Meeting Schedule 12/3/2019
00-34563878	Jack Mil	2019 Review
00-34884965	Jack Mil	Review - 2019
00-65680818	Jack Mil	First Meeting - Review 2019
00-66096045	Jack Mil	Insurance Review
00-81969902	Jack Mil	First Meeting 07/08/19
00-97743146	Jack Mil	First Meeting 11/06/19
01-02196851	Jack Mil	2019 Review
01-02469540	Jack Mil	First Meeting - Review 2019
01-12633305	Jack Mil	First Meeting -
01-12633305	Jack Mil	First Meeting - 27th Feb
01-13205634	Jack Mil	First Meeting
01-13205634	Jack Mil	First Meeting 06/02/19
01-23933193	Jack Mil	Commercial Insurance - June 2019
01-57649335	Manio	XYZ Consultancy
01-64577700	Manio	Addition File

