

LESSON 8

PROTOTYPE INHERITANCE

Archetypal Patterns of Intelligence

Slides based on material from <https://javascript.info> licensed as [CC BY-NC-SA](#).
As per the CC BY-NC-SA licensing terms, these slides are under the same license.

Wholeness: Inheritance is a fundamental feature of object-oriented programming. Common code is kept in a base component. Specialized components 'inherit' the common code from the more general base component. Science of Consciousness: An archetype is a fundamental pattern or law of nature that gives rise to many variations and realizations at more expressed levels of nature. Deeper levels of awareness make us more connected with these fundamental patterns.

Main Points

1. Prototypal inheritance and `[[Prototype]]`
2. Setting prototypes with constructors and `Object.create`

Main Point Preview: Prototypal inheritance and `Object.create`

Prototypal inheritance allows object to inherit properties from a 'prototype' parent object. The main purpose of inheritance is to promote code reuse and avoid duplication. Science of Consciousness: Reuse of code for common tasks is efficient and avoids errors that can arise from inconsistent updates of duplicated code. Natural law takes the path of least action. Do less and accomplish more.

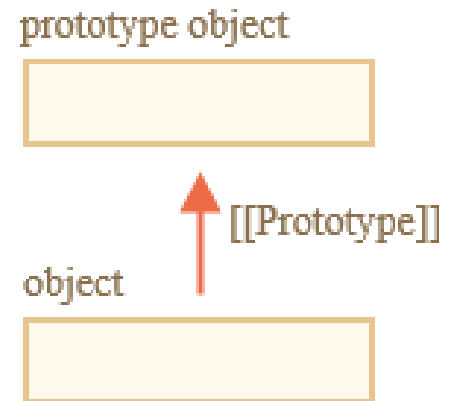
Programmers cannot directly access the special `[[Prototype]]` property. All functions have a regular 'prototype' property. When they are called as constructors with 'new' that property will be set as the value of `[[Prototype]]`. `[[Prototype]]` can also be set with the `__proto__` property, but that is now deprecated in favor of `Object.create`. Science of Consciousness: JavaScript's prototype is like "archetype", which is an original object that is a basis for other objects. Deeper levels of thought are connected to archetypal patterns of intelligence or 'laws of nature'.

Prototypal inheritance

- In programming, often want to take something and extend it.
 - user object with its properties and methods,
 - make admin and guest as slightly modified variants of it.
 - reuse what we have in user, not copy/reimplement its methods
- Prototypal inheritance is a language feature that helps in that

[[Prototype]]

- every object has special hidden property `[[Prototype]]`
 - either null or references another object.
 - object is called “a prototype”:
- read a property from object, and it's missing,
 - JavaScript automatically takes it from the prototype.
 - called “prototypal inheritance”.
 - property `[[Prototype]]` is internal and hidden, but there are many ways to set it.



```
let animal = {  
  eats: true  
};  
let rabbit = {  
  jumps: true  
};  
rabbit.__proto__ = animal; // __proto__ is a 'sneaky' (deprecated) way to access [[Prototype]]
```

Object.create versus __proto__

- `__proto__` is considered outdated and “sort of” deprecated
- `Object.create(proto)` sets `[[Prototype]]` without needing a constructor function
 - creates an empty object with given proto as `[[Prototype]]`
 - `Object.create` should be used instead of `__proto__`

```
let animal = {  
  eats: true  
};  
// create a new object with animal as a prototype  
let rabbit = Object.create(animal);  
alert(rabbit.eats); // true
```

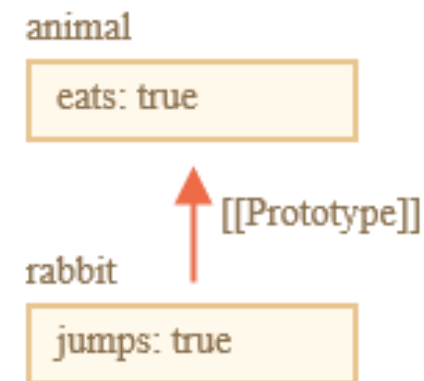

Inherit properties

- If look for a property in `rabbit`, and it's missing, JavaScript automatically takes it from `animal`.
- line (*) sets `animal` to be a prototype of `rabbit`.
- `console.log` tries to read property `rabbit.eats` (**),
 - it's not in `rabbit`,
 - JavaScript follows the `[[Prototype]]` reference and finds it in `animal`

```
let animal = { eats: true };
```

```
let rabbit = Object.create(animal); //(*)  
rabbit.jumps = true;
```

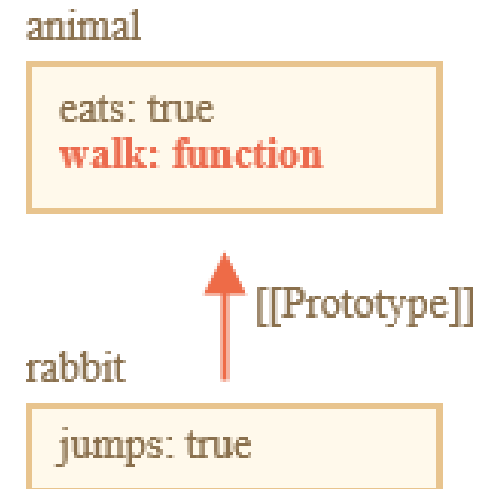
```
// we can find both properties in rabbit now:  
console.log( rabbit.eats ); // true (**)  
console.log( rabbit.jumps ); // true
```



Inherit methods

➤ method in `animal`, it can be called on `rabbit`

```
let animal = {  
  eats: true,  
  walk: function() {  
    alert("Animal walk");  
  }  
};  
let rabbit = Object.create(animal);  
rabbit.jumps = true;  
  
// walk is taken from the prototype  
rabbit.walk(); // Animal walk
```



Prototype chain

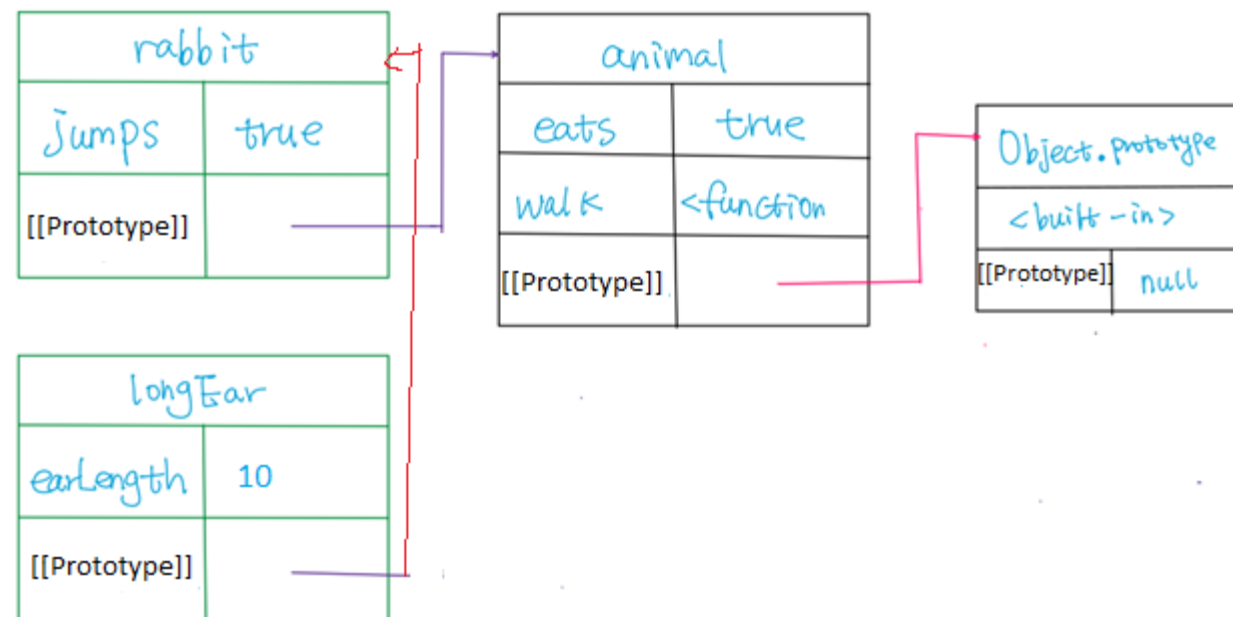
- prototype chain can be longer
- restrictions:
 - references can't go in circles..
 - value of `[[Prototype]]` can be either an object or null.
 - there can be only one `[[Prototype]]`.

```
let animal = {
  eats: true,
  walk: function() { alert("Animal walk"); }
};
```

```
let rabbit = Object.create(animal);
rabbit.jumps = true;
```

```
let longEar = Object.create(rabbit);
longEar.earLength = 10;
```

```
longEar.walk();
```



Own properties do not use prototype chain

- Properties declared on an object work directly with the object
 - “shadow” anything further up the prototype chain

```
let animal = {  
  eats: true,  
  walk: function () { /* this method won't be used by rabbit */ }  
};  
let rabbit = Object.create(animal);  
rabbit.walk = function () {  
  alert("Rabbit! Bounce-bounce!");  
};
```

- From now on, `rabbit.walk()` call finds the method in the object without using prototype

```
rabbit.walk(); // Rabbit! Bounce-bounce!
```

The value of “this”

- what's the value of `this` inside an inherited method
 - answer: `this` is not affected by prototypes at all.
 - No matter where the method is found:
 - in an object or its prototype
 - `this` is always the object before the dot
- a super-important thing,
 - may have a big object with many methods and inherit from it.
 - **descendent objects can run its methods, and they will modify their own state**
- **methods are often shared, but the object state generally is not**

methods often shared, object state generally not



// animal has methods

```
let animal = {  
  walk: function() {  
    if (!this.isSleeping) {  
      alert(`I walk`);  
    }  
  },  
  sleep: function() {  
    this.isSleeping = true;  
  }  
};
```

```
let rabbit = Object.create(animal);  
rabbit.name = "White Rabbit";
```

// modifies rabbit.isSleeping

```
rabbit.sleep();  
alert(rabbit.isSleeping); // true  
alert(animal.isSleeping); // undefined (no such property in the prototype)
```

animal

walk: function
sleep: function

rabbit

name: "White Rabbit"
isSleeping: true





For...in loop

➤ `for...in` loops over inherited properties too.

```
let animal = {  
  eats: true  
};
```

```
let rabbit = Object.create(animal);  
rabbit.jumps = true;
```

```
// Object.keys only return own keys  
alert(Object.keys(rabbit)); // jumps
```

```
// for...in loops over both own and inherited keys  
for (let prop in rabbit) alert(prop); // jumps, then eats
```

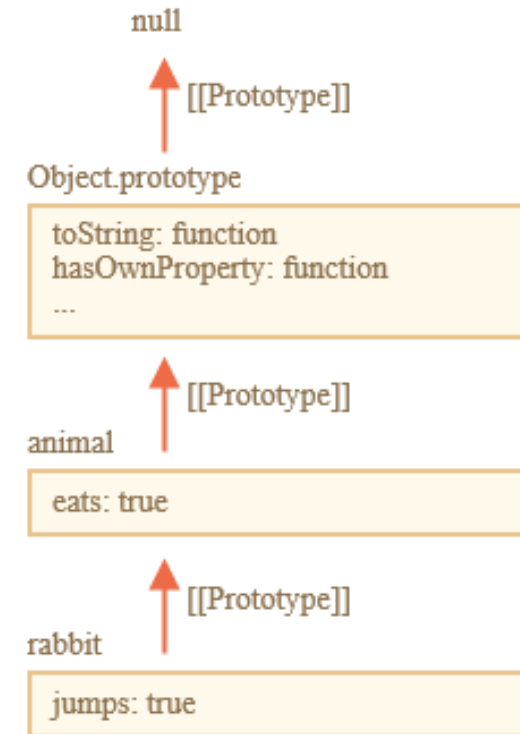
built-in method `obj.hasOwnProperty(key)`

- it returns true if `obj` has its own property named `key`
 - can filter out inherited properties

```
let animal = {
  eats: true
};
```

```
let rabbit = Object.create(animal);
rabbit.jumps = true;
```

```
for (let prop in rabbit) {
  let isOwn = rabbit.hasOwnProperty(prop);
  if (isOwn) {
    alert(`Our: ${prop}`); // Our: jumps
  } else {
    alert(`Inherited: ${prop}`); // Inherited: eats
  }
}
```



Main Point: Prototypal inheritance and Object.create

Prototypal inheritance allows object to inherit properties from a 'prototype' parent object. The main purpose of inheritance is to promote code reuse and avoid duplication. Science of Consciousness: Reuse of code for common tasks is efficient and avoids errors that can arise from inconsistent updates of duplicated code. Natural law takes the path of least action. Do less and accomplish more.

Programmers cannot directly access the special `[[Prototype]]` property. All functions have a regular 'prototype' property. When they are called as constructors with 'new' that property will be set as the value of `[[Prototype]]`. `[[Prototype]]` can also be set with the `__proto__` property, but that is now deprecated in favor of `Object.create`. Science of Consciousness: JavaScript's prototype is like "archetype", which is an original object that is a basis for other objects. Deeper levels of thought are connected to archetypal patterns of intelligence or 'laws of nature'.

Main Point Preview: **Constructor, operator "new"**

Constructor functions are helpful when we need to create many similar objects. They are also used in establishing prototype relations and underly JavaScript classes.

Constructor functions, operator “new”

- Object literal { . . . } syntax creates a single object.
- often need to create many similar objects,
 - multiple users or menu items and so on.
- Use constructor functions and the "new" operator
- Constructor functions technically are regular functions.
- two conventions:
 - start with capital letter
 - executed only with "new" operator

```
function User(name) {  
    this.name = name;  
    this.isAdmin = false;  
}
```

```
let user = new User("Jack");
```

```
alert(user.name); // Jack  
alert(user.isAdmin); // false
```

`new User(...)` does the following steps:

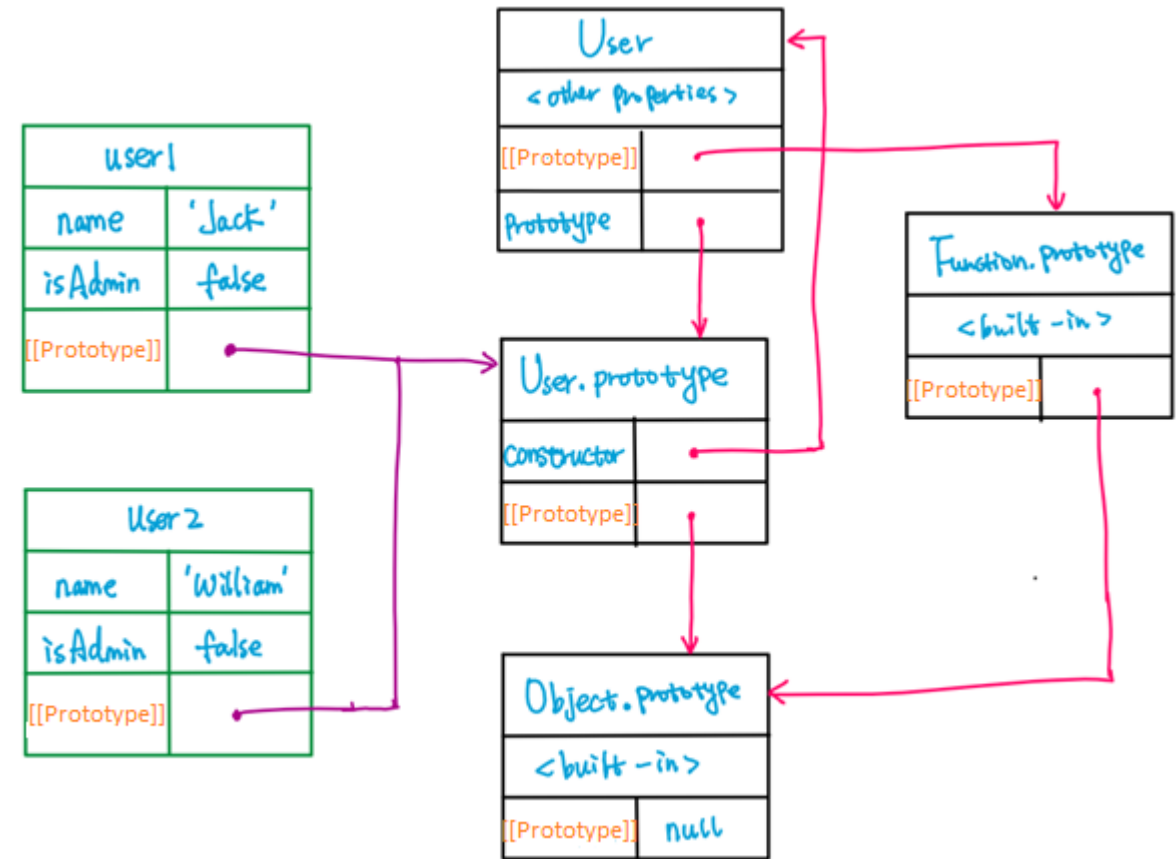
1. A new empty object is created and assigned to `this`.
 2. The function body executes. Usually it modifies `this`, adds new properties to it.
 3. The value of `this` is returned.
- In other words, `new User(...)` does something like:

```
function User(name) {  
    // this = {}; (implicitly)  
  
    // add properties to this  
    this.name = name;  
    this.isAdmin = false;  
  
    // return this; (implicitly)  
}  
new User('John');
```

F.prototype -- Set [[Prototype]] using constructor function

- F.prototype is a regular property named "prototype" on F.
 - This is not the 'special hidden' [[Prototype]] property
- F.prototype is an object,
 - new operator uses it to set [[Prototype]] for the new object.

```
function User(name) {
  this.name = name;
  this.isAdmin = false;
}
let user1 = new User("Jack");
let user2 = new User("William");
```



Default `F.prototype` constructor property

- Every function has "prototype" property by default
 - object with property 'constructor' that points back to function

```
function Rabbit() { }
/* default prototype */
Rabbit.prototype = { constructor: Rabbit };
```

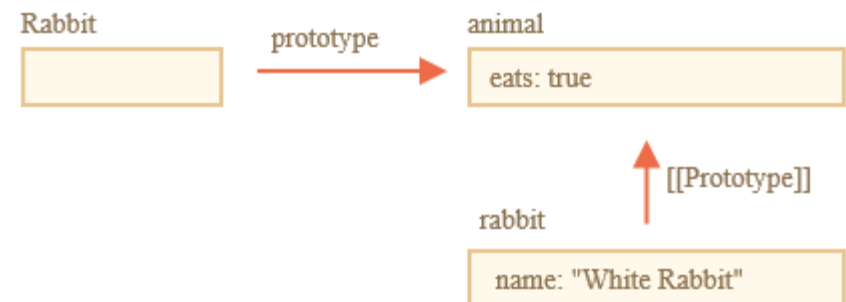


- handy if don't know constructor was for an object
 - need to create another one of the same kind.


```
let rabbit2 = new rabbit.constructor("Black Rabbit");
```

- Can lose constructor link if set prototype property

```
function Rabbit() { }
Rabbit.prototype = {
  jumps: true
};
let rabbit = new Rabbit();
alert(rabbit.constructor === Rabbit); // false
```



Extend functionality using `F.prototype` property

- add/remove properties to default 'prototype' property

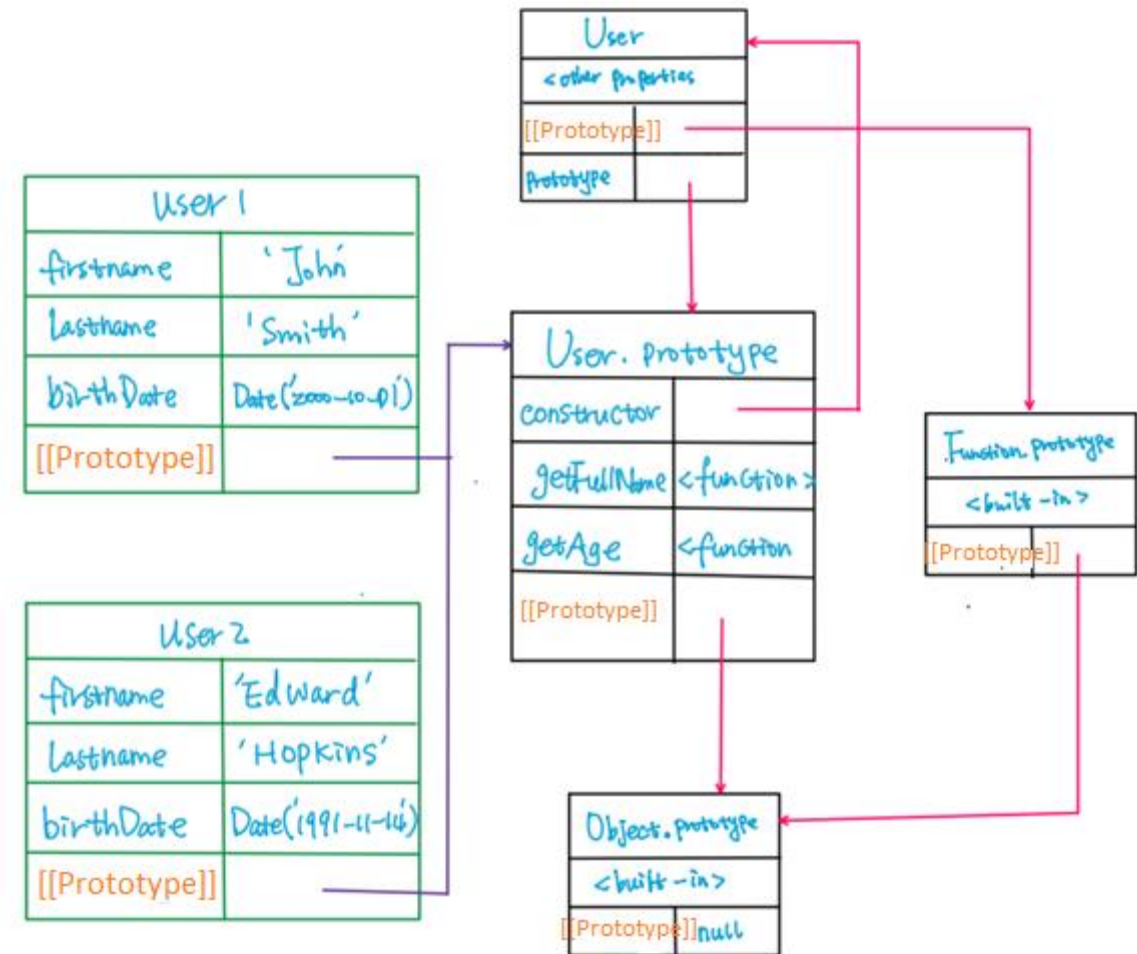
```
function User(firstname, lastname, birthDate) {
  this.firstname = firstname;
  this.lastname = lastname;
  this.birthDate = birthDate;
}

let user1 = new User('John', 'Smith', new Date('2000-10-01'));
let user2 = new User('Edward', 'Hopkins', new Date('1991-11-14'));

User.prototype.getFullName = function() {
  return this.firstname + ' ' + this.lastname;
}

User.prototype.getAge = function() {
  return new Date().getFullYear() - this.birthDate.getFullYear();
}

console.log(user1.getFullName()); //John Smith
console.log(user1.getAge()); //21
```



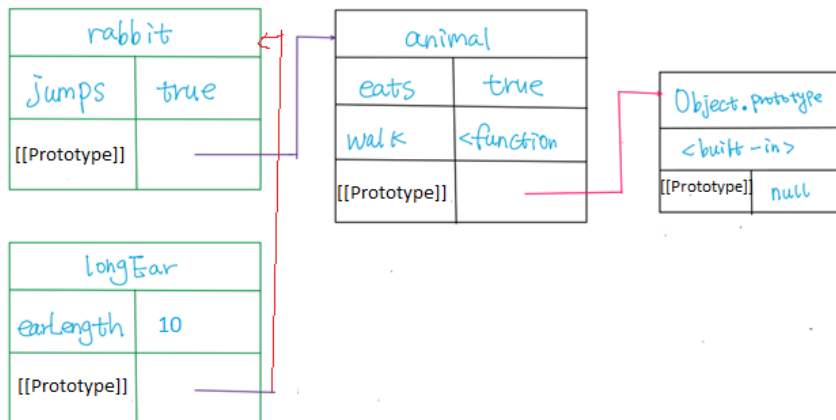
Constructor Function vs object literal

```
let animal = {
  eats: true,
  walk: function() { alert("Animal walk"); }
};
```

```
let rabbit = Object.create(animal);
rabbit.jumps = true;
```

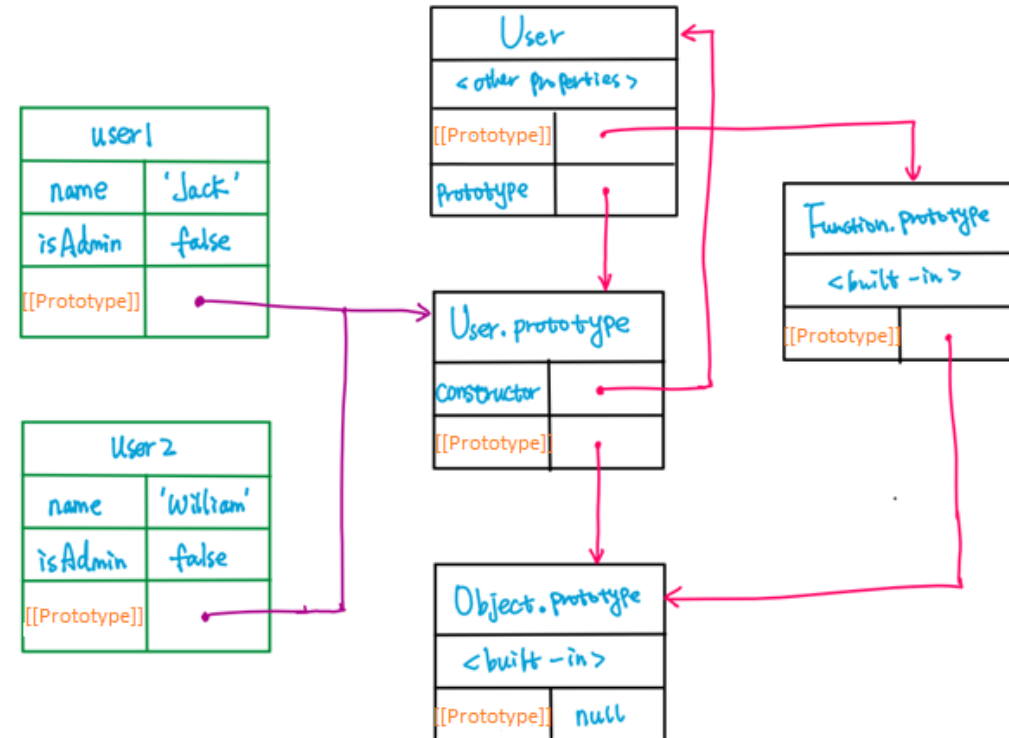
```
let longEar = Object.create(rabbit);
longEar.earLength = 10;
```

```
longEar.walk();
```



```
function User(name) {
  this.name = name;
  this.isAdmin = false;
}

let user1 = new User("Jack");
let user2 = new User("William");
```



Constructor Function vs object literal

In previous slide:

- `rabbit` and `longEar` `[[Prototype]]` properties point to
 - `animal` for `Object.create`
- `user1` and `user2` `[[Prototype]]` properties point to
 - `User.prototype` for constructor function, using `new` keyword
- Extensions are made by adding new properties to
 - the prototype object with `Object.create`
 - added in object `animal`
 - `FunctionConstructor.prototype` with constructor function
 - Added in `User.prototype`
- `new ConstructorFunction()` is `Object.create(ConstructorFunction.prototype)` plus run constructor function

Native prototypes

- "prototype" property is widely used by core of JavaScript
 - All built-in constructor functions use

```
const a = new Number(12);  
const b = new String("Hello");  
const c = new Date(2016, 03, 01);
```
 - for adding new capabilities to built-in objects.
 - Define your own filter, map, etc functions in Array

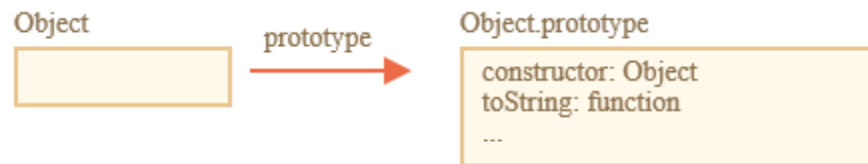
```
let obj = {};
```

```
alert(obj); // "[object Object]"
```

- Where's code that generates the "[object Object]"?
 - a built-in toString method, but where is it?

Object.prototype

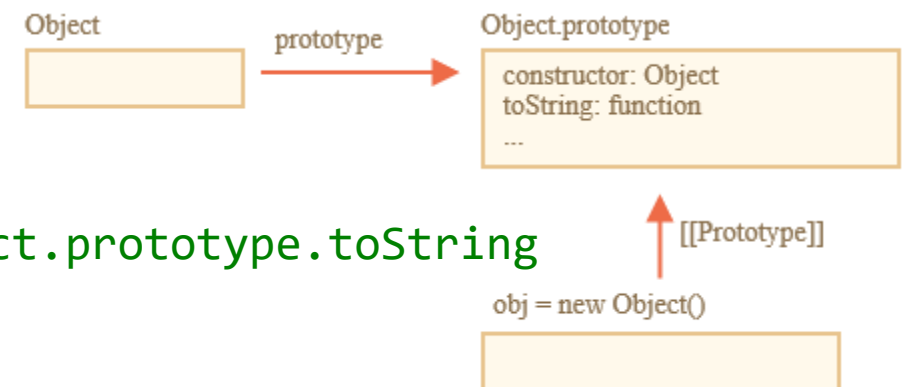
- `obj = {}` is the same as `obj = new Object()`
 - `Object` is a built-in object constructor function,
 - `prototype` is huge object with `toString` and other methods.



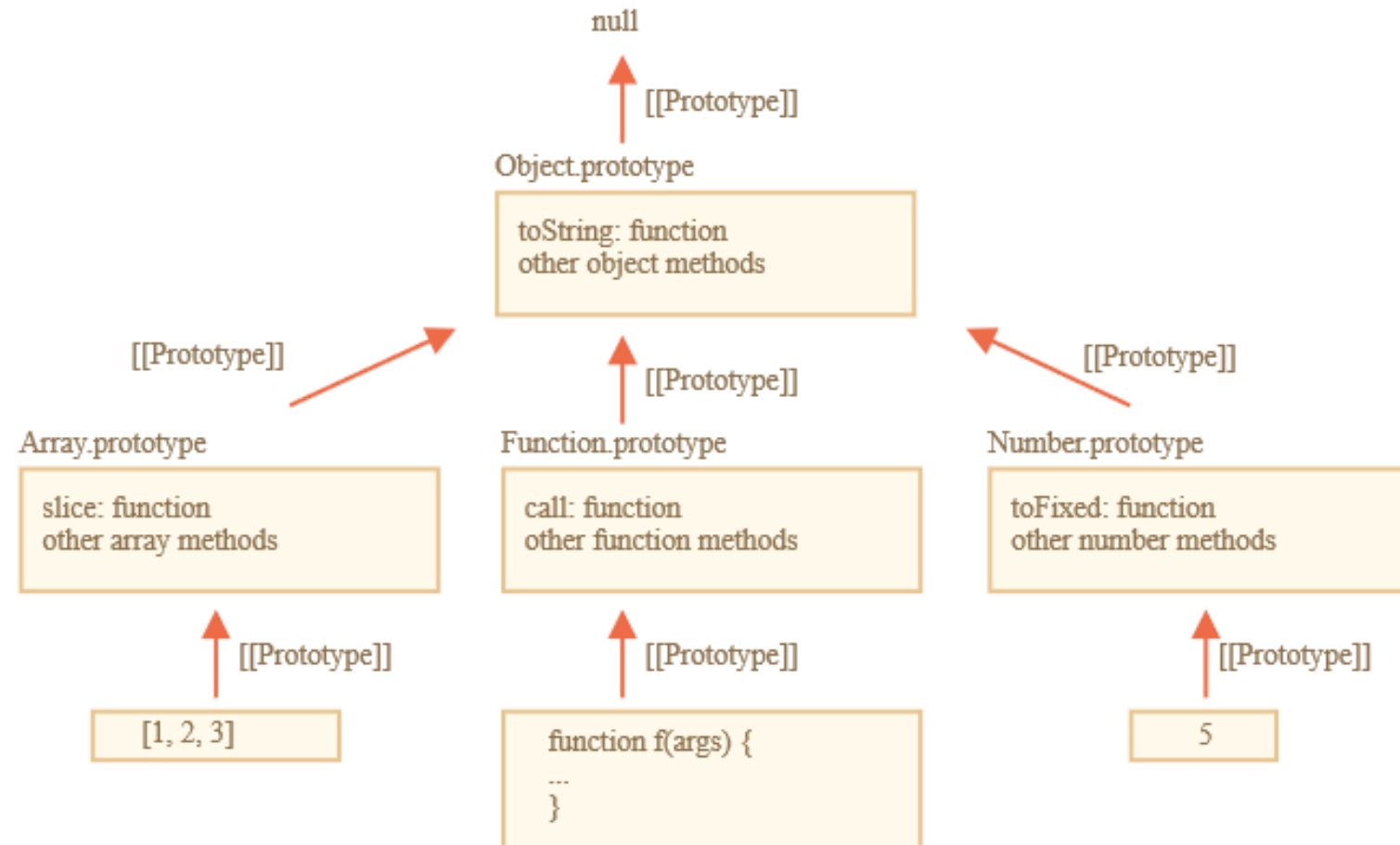
- When `new Object()` is called (or create object literal `{ ... }`)
 - `[[Prototype]]` of it is set to `Object.prototype`
- `obj.toString()` is inherited from `Object.prototype`.

```

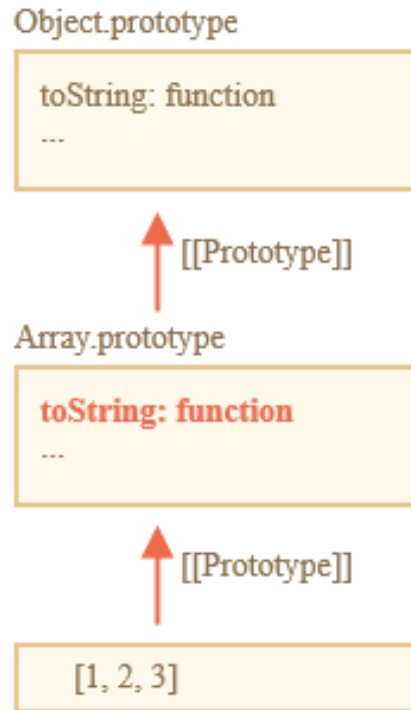
let obj = {};
alert(obj.__proto__ === Object.prototype); // true
// obj.toString === obj.__proto__.toString === Object.prototype.toString
  
```



Other built-in prototypes



JS object hierarchy



```

> console.dir([1,2,3])
▼ Array[3] ⓘ
  0: 1
  1: 2
  2: 3
  length: 3
  ▼ __proto__: Array.prototype
    ► concat: function concat() { [native code] }
    ► ...
    ► unshift: function unshift() { [native code] }
  ▼ __proto__: Object.prototype
    ► ...
    ► constructor: function Object() { [native code] }
    ► hasOwnProperty: function hasOwnProperty() { [native code] }
    ► isPrototypeOf: function isPrototypeOf() { [native code] }
    ► ...
  
```

Main Point: **Constructor, operator "new"**

Constructor functions are helpful when we need to create many similar objects. They are also used in establishing prototype relations and underly JavaScript classes.

CONNECTING THE PARTS OF KNOWLEDGE WITH THE WHOLENESS OF KNOWLEDGE

Archetypal Patterns of Intelligence

1. JavaScript objects often share common methods through prototype chains.
 2. Modern JavaScript sets up prototype chains using the prototype property of constructor functions and the Object.create method.
-
3. **Transcendental consciousness.** Is the experience of pure consciousness, the level of awareness that is the basis of all existence and all patterns of intelligence.
 4. **Impulses within the transcendental field:** Thoughts arising from this level have direct access to the deepest patterns of intelligence of nature.
 5. **Wholeness moving within itself:** In unity consciousness all levels of existence are perceived as expressions of these archetypal patterns of intelligence.

