

NFL

Week 1

Thu - 8:20 PM
NBC/Peacock
★ DAL 0-0
PHI 0-0

Fri - 8:00 PM
YouTube
KC 0-0
LAC 0-0

Sun - 1:00 PM
CBS
ARI 0-0
NO 0-0

Sun - 1:00 PM
CBS
MIA 0-0
IND 0-0

Sun - 1:00 PM
CBS
LV 0-0
NE 0-0

Sun - 1:00 PM
CBS
PIT 0-0
NYJ 0-0

Sun - 1:00 PM
FOX
NYG 0-0
WSH 0-0

Sun - 1:00
CAR 0-0
JAX 0-0

>

Full Scoreboard >



NFL Standings 2009

Standings

Playoff

Expanded

Vs. Division

League

















Conference













Division

2009-10

Regular Season

American Football Conference

AFC EAST	W	L	T	PCT	HOME	AWAY	DIV	CONF	PF	PA	DIFF	STRK
<div><div>z</div><div> New England Patriots</div></div>	10	6	0	.625	8-0	2-6	4-2	7-5	427	285	+142	L1
<div><div>x</div><div> New York Jets</div></div>	9	7	0	.563	4-4	5-3	2-4	7-5	348	236	+112	W2
<div><div></div><div> Miami Dolphins</div></div>	7	9	0	.438	4-4	3-5	4-2	5-7	360	390	-30	L3
<div><div></div><div> Buffalo Bills</div></div>	6	10	0	.375	3-5	3-5	2-4	4-8	258	326	-68	W1
AFC NORTH	W	L	T	PCT	HOME	AWAY	DIV	CONF	PF	PA	DIFF	STRK
<div><div>z</div><div> Cincinnati Bengals</div></div>	10	6	0	.625	6-2	4-4	6-0	7-5	305	291	+14	L1
<div><div>x</div><div> Baltimore Ravens</div></div>	9	7	0	.563	6-2	3-5	3-3	7-5	391	261	+130	W1
<div><div></div><div> Pittsburgh Steelers</div></div>	9	7	0	.563	6-2	3-5	2-4	6-6	368	324	+44	W3
<div><div></div><div> Cleveland Browns</div></div>	5	11	0	.313	3-5	2-6	1-5	5-7	245	375	-130	W4
AFC SOUTH	W	L	T	PCT	HOME	AWAY	DIV	CONF	PF	PA	DIFF	STRK
<div><div>*</div><div> Indianapolis Colts</div></div>	14	2	0	.875	7-1	7-1	6-0	10-2	416	307	+109	L2
<div><div></div><div> Houston Texans</div></div>	9	7	0	.563	4-4	5-3	1-5	6-6	388	333	+55	W4
<div><div></div><div> Tennessee Titans</div></div>	8	8	0	.500	5-3	3-5	2-4	4-8	354	402	-48	W1
<div><div></div><div> Jacksonville Jaguars</div></div>	7	9	0	.438	5-3	2-6	3-3	6-6	290	380	-90	L4
AFC WEST	W	L	T	PCT	HOME	AWAY	DIV	CONF	PF	PA	DIFF	STRK
<div><div>z</div><div> San Diego Chargers</div></div>	13	3	0	.813	6-2	7-1	5-1	9-3	454	320	+134	W11
<div><div></div><div> Denver Broncos</div></div>	8	8	0	.500	4-4	4-4	3-3	6-6	326	324	+2	L4
<div><div></div><div> Oakland Raiders</div></div>	5	11	0	.313	2-6	3-5	2-4	4-8	197	379	-182	L2
<div><div></div><div> Kansas City Chiefs</div></div>	4	12	0	.250	1-7	3-5	2-4	3-9	294	424	-130	W1

National Football Conference														
NFC EAST	W	L	T	PCT	HOME	AWAY	DIV	CONF	PF	PA	DIFF	STRK		
x  Philadelphia Eagles	11	5	0	.688	6-2	5-3	4-2	9-3	429	337	+92	L1		
z  Dallas Cowboys	11	5	0	.688	6-2	5-3	4-2	9-3	361	250	+111	W3		
 New York Giants	8	8	0	.500	4-4	4-4	4-2	6-6	402	427	-25	L2		
Washington Redskins	4	12	0	.250	3-5	1-7	0-6	2-10	266	336	-70	L3		
NFC NORTH	W	L	T	PCT	HOME	AWAY	DIV	CONF	PF	PA	DIFF	STRK		
z  Minnesota Vikings	12	4	0	.750	8-0	4-4	5-1	9-3	470	312	+158	W1		
x  Green Bay Packers	11	5	0	.688	6-2	5-3	4-2	9-3	461	297	+164	W2		
 Chicago Bears	7	9	0	.438	5-3	2-6	3-3	5-7	327	375	-48	W2		
 Detroit Lions	2	14	0	.125	2-6	0-8	0-6	1-11	262	494	-232	L6		
NFC SOUTH	W	L	T	PCT	HOME	AWAY	DIV	CONF	PF	PA	DIFF	STRK		
*  New Orleans Saints	13	3	0	.813	6-2	7-1	4-2	9-3	510	341	+169	L3		
 Atlanta Falcons	9	7	0	.563	6-2	3-5	3-3	6-6	363	325	+38	W3		
 Carolina Panthers	8	8	0	.500	5-3	3-5	4-2	8-4	315	308	+7	W3		
 Tampa Bay Buccaneers	3	13	0	.188	1-7	2-6	1-5	3-9	244	400	-156	L1		
NFC WEST	W	L	T	PCT	HOME	AWAY	DIV	CONF	PF	PA	DIFF	STRK		
z  Arizona Cardinals	10	6	0	.625	4-4	6-2	4-2	8-4	375	325	+50	L1		
 San Francisco 49ers	8	8	0	.500	6-2	2-6	5-1	7-5	330	281	+49	W2		
 Seattle Seahawks	5	11	0	.313	4-4	1-7	3-3	4-8	280	390	-110	L4		
St. Louis Rams	1	15	0	.063	0-8	1-7	0-6	1-11	175	436	-261	L8		

Standings are updated with the completion of each game.

GLOSSARY

W: Wins	AWAY: Away Record	DIFF: Point Differential
L: Losses	DIV: Division Record	STRK: Current Streak
T: Ties	CONF: Conference Record	Z --: Clinched Division
PCT: Winning Percentage	PP: Total Points For	X --: Clinched Playoff Berth
HOME: Home Record	PA: Total Points Against	* --: Clinched Division and Bye