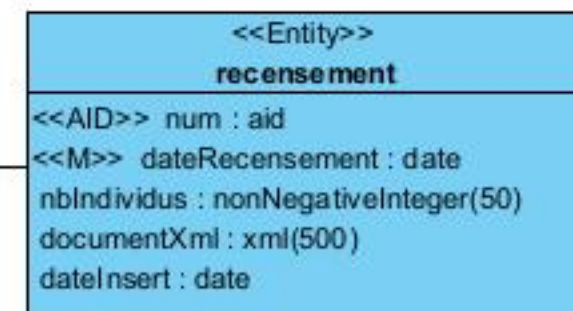
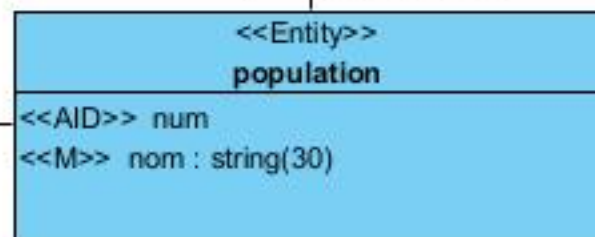
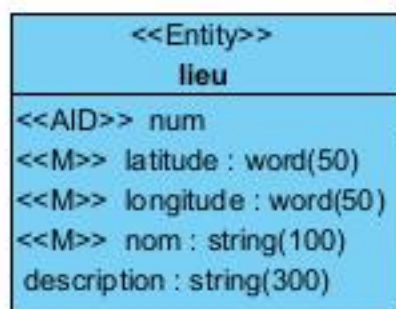

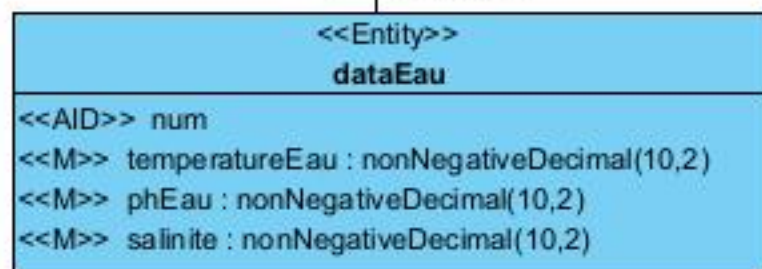


EX - Extinct
 EW - Extinct In The Wild
 RE - Regionally
 CR - Critically
 EN - Endangered
 VU - Vulnerable
 LR - Lower
 NT - Near
 LC - Least
 DD - Data
 NA - Not



Le nbIndividus du recensement est compté sur le nbre de relation entre population et individu



1
peutAvoir

0..*

0..*
possede

estLie

1

possede

1

0..*
est

appartient

1

estCompose

contient

reside

0..*

0..*

avoir

0..*

avoir

1

1
seTrouve