

# Credit card Transaction Report

REVENUE

55.3M

TOTAL AMOUNT

44.5M

TOTAL COUNT

656K

INTREST

7.8M

Week\_Start\_Date

All

Q4

Q3

Q2

Q1

Silver

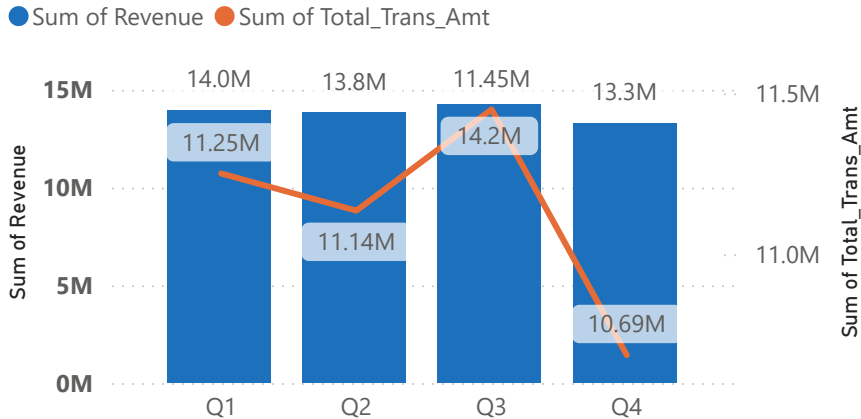
Blue

Gold

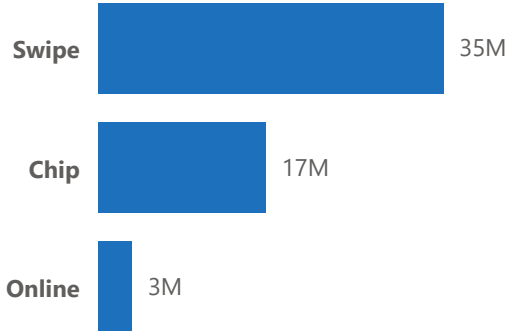
Plati...

Card_Category	Sum of Revenue	Sum of Total_Trans_Amt	Sum of Interest_Ea
Blue	4,61,39,397.74	36957875	64,95,8
Silver	55,86,332.28	4586746	8,12,0
Gold	24,54,072.16	2024078	3,73,7
Platinum	11,35,608.05	953314	1,61,6
Total	5,53,15,410.23	44522013	78,43,3

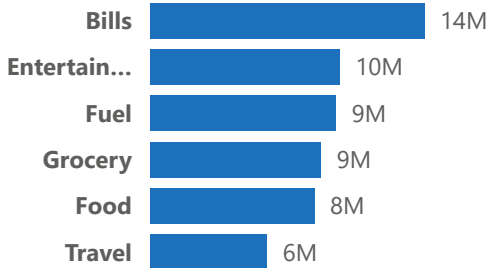
Sum of Revenue and Sum of Total\_Trans\_Amt by Qtr



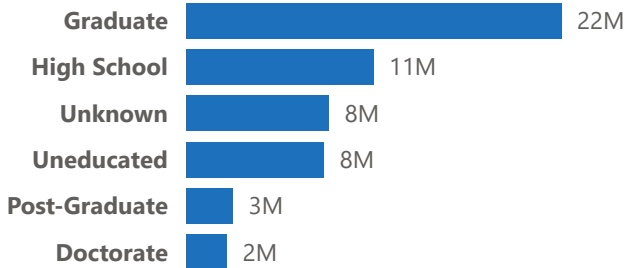
Revenue by Card Type



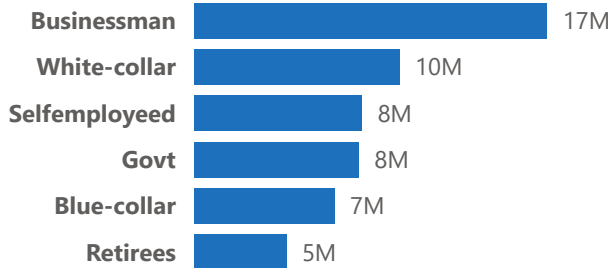
Revenue by Exp Type



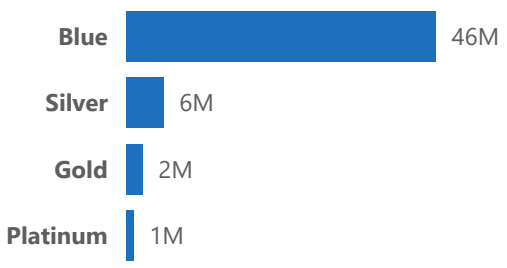
Revenue by Education





Revenue by Job



Revenue by Card Type



# Credit card Customer Report



REVENUE

55.3M

AVG INCOME

57.0K

TOTAL COUNT

656K

CUST SATISFACTION SCORE

3.2

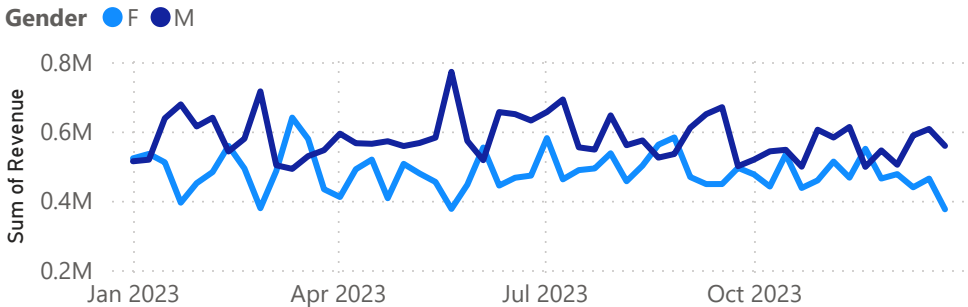


Customer_Job	Sum of Revenue	Average of Income
Blue-collar	69,04,278.57	45764.51
Businessman	1,73,87,832.31	98348.20
Govt	81,11,701.37	58212.45
Retirees	45,35,184.24	49366.16
Selfemployeed	82,61,757.81	29247.88
White-collar	1,01,14,655.93	67399.52
Total	5,53,15,410.23	56976.10

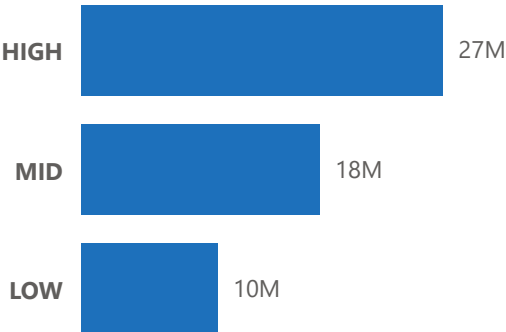
Week\_Start\_Date

All

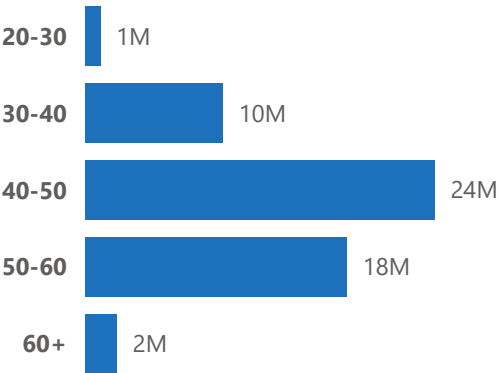
Revenue by Week



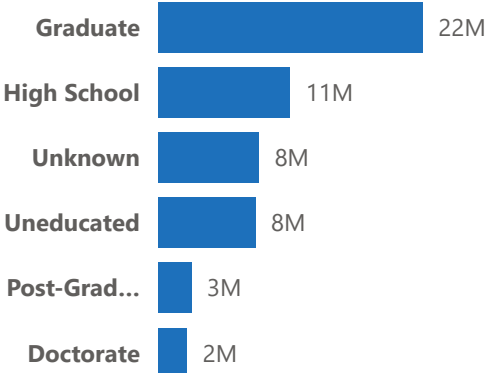
Revenue by Income Group



Revenue by Age Group



Revenue by Education



Top 5 States By Revenue

