

HOME ASSIGNMENT (2025-26)

Thinking Skills

1. Give your child the opportunity to think.
2. Encourage your child to make simple comparison between big/ small.
3. Show your child four objects in a tray. Remove or add one object. Ask your child to think what is missing or extra.

General Knowledge:

1. Children should know their telephone no. and home address.
2. Learn Gayatri Mantra.
3. Learn the names of your grand parents.

Let's be Creative:

1. Make 1 stick puppet of any fruit or vegetable.
2. Make two flash cards of letters----- of size 12 cm x 10 cm with pictures.
3. Do practice of writing alphabet.

Language Development

Children have amazing capacity to learn new words, grasp and correlate stories with real life situation.

Encourage them to speak key words like THANK YOU, PLEASE, EXCUSE ME, SORRY. Teach and encourage children to speak short sentences.

Examples.

1. Give me more.
2. I am hungry.
3. Please give me water.
4. I want to play.
5. Please help me.

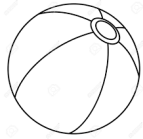
SUB-ENGLISH

Q.1 Look at the pictures and write (a / an):

a) This is _____ mango.



b) Ram has _____ ball.



c) That is _____ cat.



Q.2 Write the names of body parts:

Q.3 Reading Comprehension:

Ben has a new kite. His kite is big and yellow. He will fly his kite at the playground.

- a) Who has a new kite? _____.
- b) The kite is _____ and _____.
- c) Where will Ben fly his kite?

at the zoo.

at the playground.

at the store.

Q.4 Complete the spellings:

m____n

b____s


p____t


k____y

Q.5 Cross the odd one out:

- a) red wed bed fat
- b) fit bit bug pit
- c) bun sun gun pen

Q.6 Look at the pictures and write their names:














Q.7 Write the opposite for the following words:


day _____

empty _____

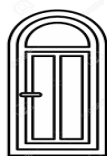
Q.9 Match the rhyming words:

red	top
fan	wed
dog	man
hop	log

Q.10 See the objects and write their names:



1. This is a _____





2. This is a _____.

Q.11 Draw the pictures of the opposite words given in the boxes.

Eg. Draw a small ball			
Big ball	Happy face	Day	Fat boy

SUB-MATHS

Q.1 Count and write:



Q.2 After/Before /Between:

56

78

90

43 45


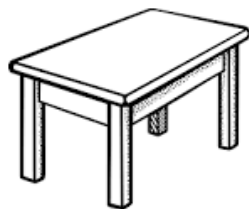
34

69 71

Q.3 Match the number names with the numerals:

6	four
11	thirteen
13	six
4	eleven

Q.7 Match the shape to the corresponding pictures:



Q.8 Circle the smallest number:

33	47	69	23
98	65	23	75

Q.9 Complete the series:

30				26				22	
10			7			4			





Q.10Write the number names:

14 _____ 12 _____ 11 _____

Q.11 Put the sign of $>$ / $<$ or $=$:

34 () 67	59 () 59
45 () 99	89 () 69
88 () 66	45 () 45

Q.12Paste any two pictures of objects those are similar under the given shape:

SUB-HINDI

प्र01 सही वर्ण छाँटकर खाली स्थान में भरिए ।

ग — दन (र / स)

कट — ल (ह / म)

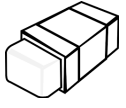
तर — श (क / ज)

— लजम (श / र)

क — रत (स / न)

ज — मग (ब / ग)

प्र02 चित्र पहचानकर सही शब्द कर गोला करो ।



रबड़

कलश



बतख

सड़क



कमल


कलम



शहद

शहर

प्र03 चित्रों की सहायता से वाक्य पूरे कीजिए ।



पर चढ़ ।

अब



चल ।



मत पटक ।

गनपत



इधर रख ।

प्र04 गोले में दिए गए वर्ण की सहायता से अधूरे शब्दों को पूरा कीजिए ।

अनब

कटह

उलझ

न

मखम

ल

उपव

खटम

प्र05 चित्र पहचानकर नाम लिखिए ।



प्र06 गद्यांश ।

अमन घर चल कर पढ़ । बस पर मत चढ़ । मटर चख कर रख । अब बस कर । लड़ मत ।
जल भर कर रख ।

अमन _____ चल ।

बस _____ मत चढ़ ।

_____ भर कर रख ।

समानतुक वाले शब्दों का मिलान कीजिए ।

चढ़ चल

भर पढ़

जल कर

प्र07 वाक्य बनाइए ।





प्र08 चित्रों को उनके नाम से मिलाइए ।

अदरक



टमटम



कमल



FRUITS



apple



watermelon



pineapple



banana



orange



grape



lemon



peach



cherry



avocado



blueberry



kiwi



mango



pear



coconut



melon



































COUNTING FRUITS



Find and count the following items.



Match the words to the correct part of the body.

neck

ear

chest

nose

nose

eye

foot

hair

hand

leg



Match the body parts to their names.



• Eyes



• Cheek



• Forehead



• Lips



• Teeth



• Tongue



• Ear

Unscramble the letters and write the name of the body part on the line provided.



soen



are



nahn



yee



otof



uthom

Fill the Missing Letter to Complete the body parts name



SHOUL-ER



F-OT



KN-E



E-BOW



HE-D



-IPS



-HEST



C-IN



NE-K

Match the Shapes

Draw a line to match the shapes



OCCUPATIONS

Draw lines to match.



Doctor

Farmer

Chef

Firefighter

Secretary



Look at the pictures and circle the correct words

<div>Teacher</div> <div>Doctor</div>	<div>Mail carrier</div> <div>Police officer</div>
<div>Dentist</div> <div>Teacher</div>	<div>Dancer</div> <div>Singer</div>
<div>Police officer</div> <div>Firefighter</div>	<div>Teacher</div> <div>Secretary</div>
<div>Scientist</div> <div>Astronaut</div>	<div>Architect</div> <div>Mail carrier</div>
<div>Chef</div> <div>Waitress</div>	<div>Nurse</div> <div>Vet</div>

Look at the pictures and circle the correct words

<div>Gardener</div> <div>Secretary</div>	<div>Painter</div> <div>Photographer</div>
<div>Teacher</div> <div>Dancer</div>	<div>Painter</div> <div>Writer</div>
<div>TV Reporter</div> <div>Singer</div>	<div>Secretary</div> <div>Flight Attendant</div>
<div>Singer</div> <div>Actor</div>	<div>Musician</div> <div>Writer</div>
<div>Waitress</div> <div>Writer</div>	<div>Dentist</div> <div>Scientist</div>

Name: _____

Fill in the blanks

$8 + \square = 9$

$1 + \square = 6$

$2 + \square = 4$

$\square + 1 = 10$

$\square + 3 = 8$

$4 + \square = 9$

$6 + \square = 7$

$\square + 2 = 3$

$\square + 4 = 6$

$\square + 6 = 10$

$3 + \square = 5$

$8 + \square = 9$

$\square + 9 = 9$

$\square + 6 = 9$

$1 + \square = 3$

$2 + \square = 8$

Name _____

Date _____

FUN ADDITION & SUBTRACTION TO 12 SHEET 2



Write in the answers to each fact in Sally's ball.



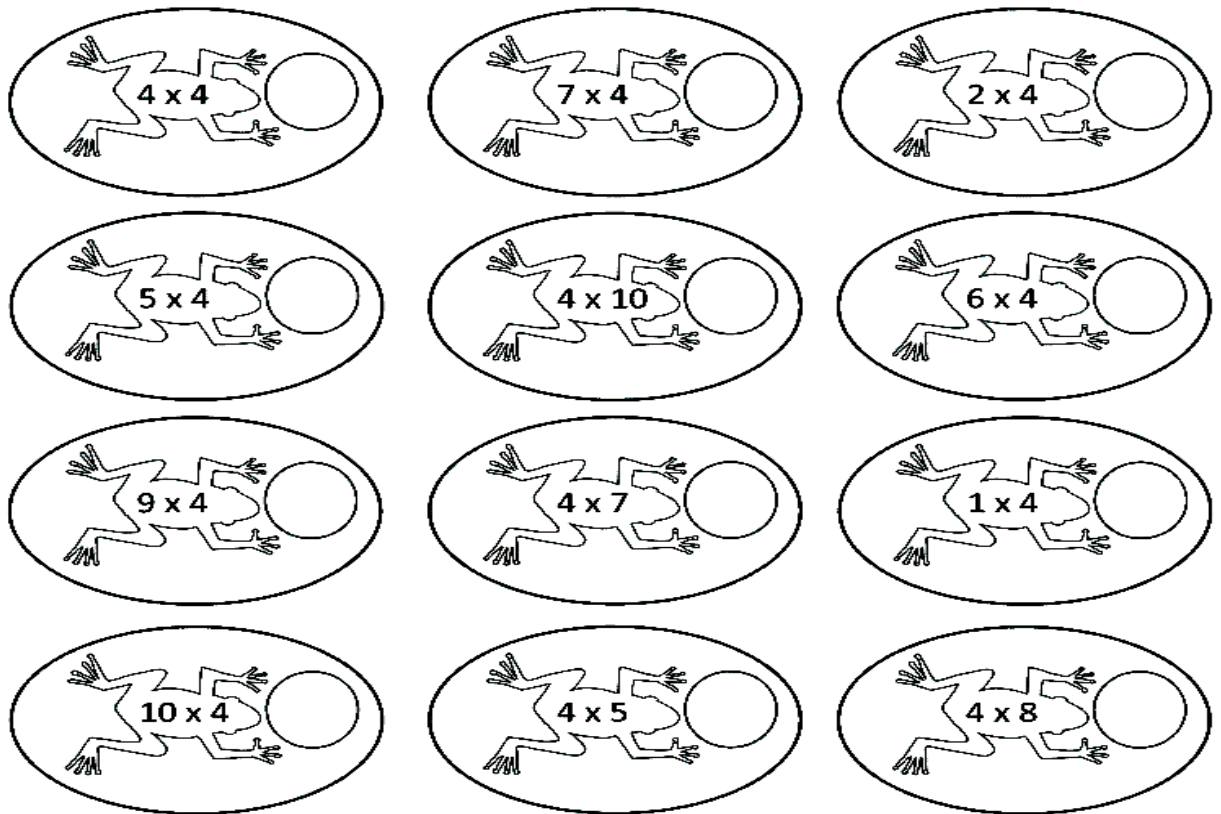
Shade the balls as follows:

Answers from 0 to 4: **red**, 5 to 8: **green**, 9 to 12: **blue**.

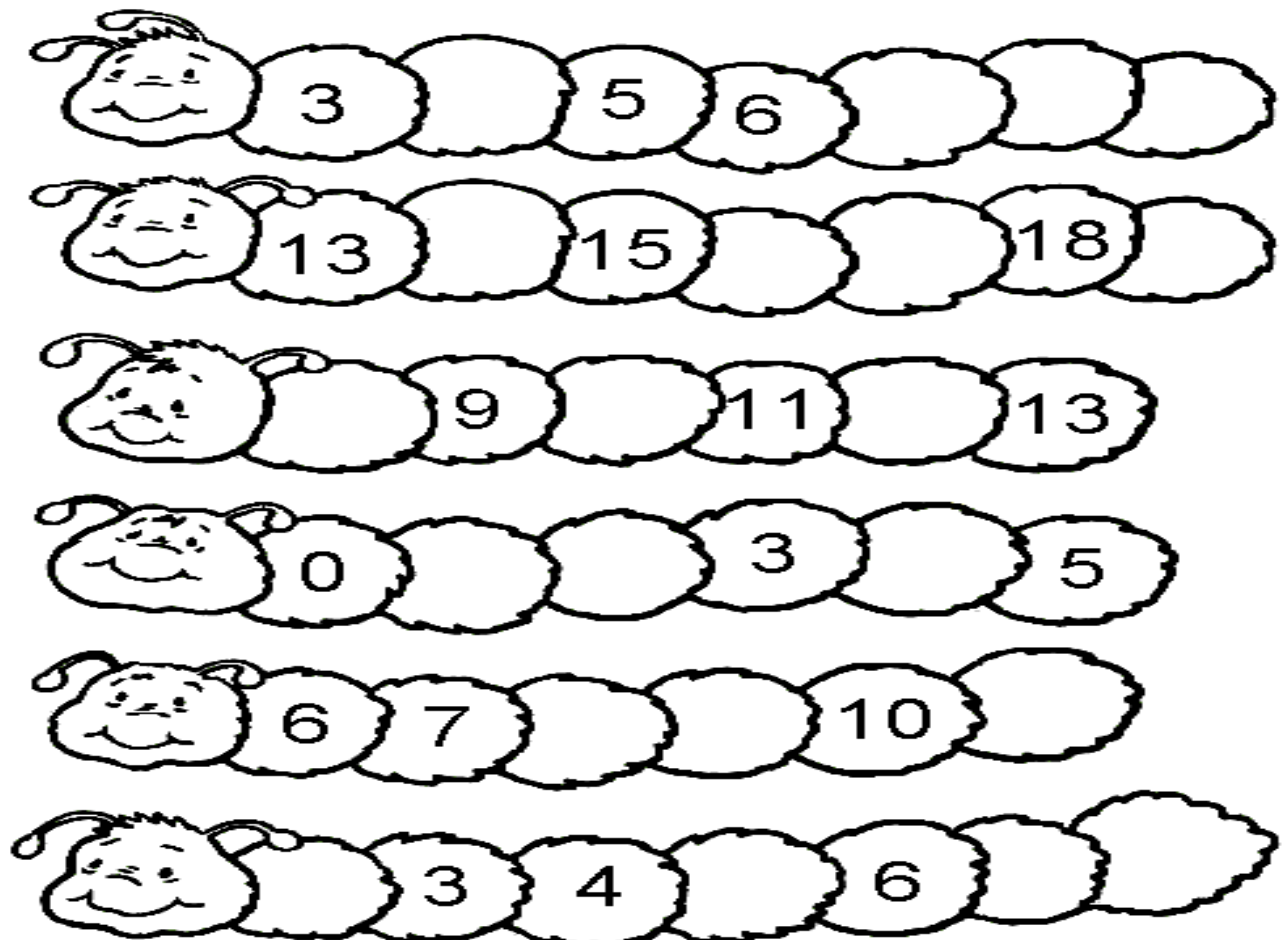
Count to One Hundred (100)

Practice counting to one hundred (100) by filling in the missing numbers below.

1	2						8		
11					16				
		23						29	
						37			
				45					
	52								60
			64						
71							78		
	82				86				
		93						99	



Fill in the Missing Numbers



Note: School will re-open on 23/06/2025
(Monday) at school time