

AOTEAROA IMMUNISATION DASHBOARD

Māori & Non-Māori Vaccination Insights |
FY23–FY25
OCTOBER 2025

Prepared by
Chandler Vulu

[DATASCIENCEPORTFOL.IO/CVULU](https://datascienceportfol.io/cvulu)



Data as of: 30 Jun 2025

Showing Visualisations for: All Regions (FY23-24, FY24-25)

Hauraki-Waikato

Ikaroa-Rāwhiti

Tāmaki Makaurau

Te Tai Hauāuru

Te Tai Tokerau

Waiariki

FY23-24

FY24-25

Collective 1

Collective 10

Collective 11

Collective 12

Collective 13

Collective 14

Collective 15

Collective 16

Collective 2

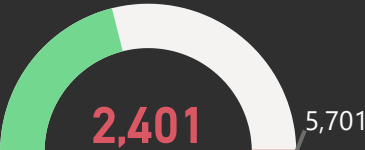
Collective 3

KPI 1 - Total Vaccinations



Exceeded: ✓ 79,251

KPI 2 - HPV Vaccinations



Shortfall: ✗ 3,300

KPI 3 - Child Vaccinations



Exceeded: ✓ 39,426

KPI 4 - Other Vaccinations



Exceeded: ✓ 34,742

Region	Māori	% Māori
Hauraki-Waikato	9460	72%
Collective 15	6282	74%
Partner Clean 19	5721	79%
Partner Clean 24	67	100%
Partner Clean 44	241	72%
Partner Clean 45	253	56%
Collective 9	3178	66%
Partner Clean 20	652	43%
Partner Clean 27	2263	80%
Partner Clean 7	263	60%
Total	50605	64%



Showing Visualisations for: All Regions (FY23-24, FY24-25)

Hauraki-Waikato

Ikaroa-Rāwhiti

Tāmaki Makaurau

Te Tai Hauāuru

Te Tai Tokerau

Waiariki

FY23-24

FY24-25

Collective 1

Collective 10

Collective 11

Collective 12

Collective 13

Collective 14

Collective 15

Collective 16

Collective 2

Collective 3

Total Vaccinations

102,244

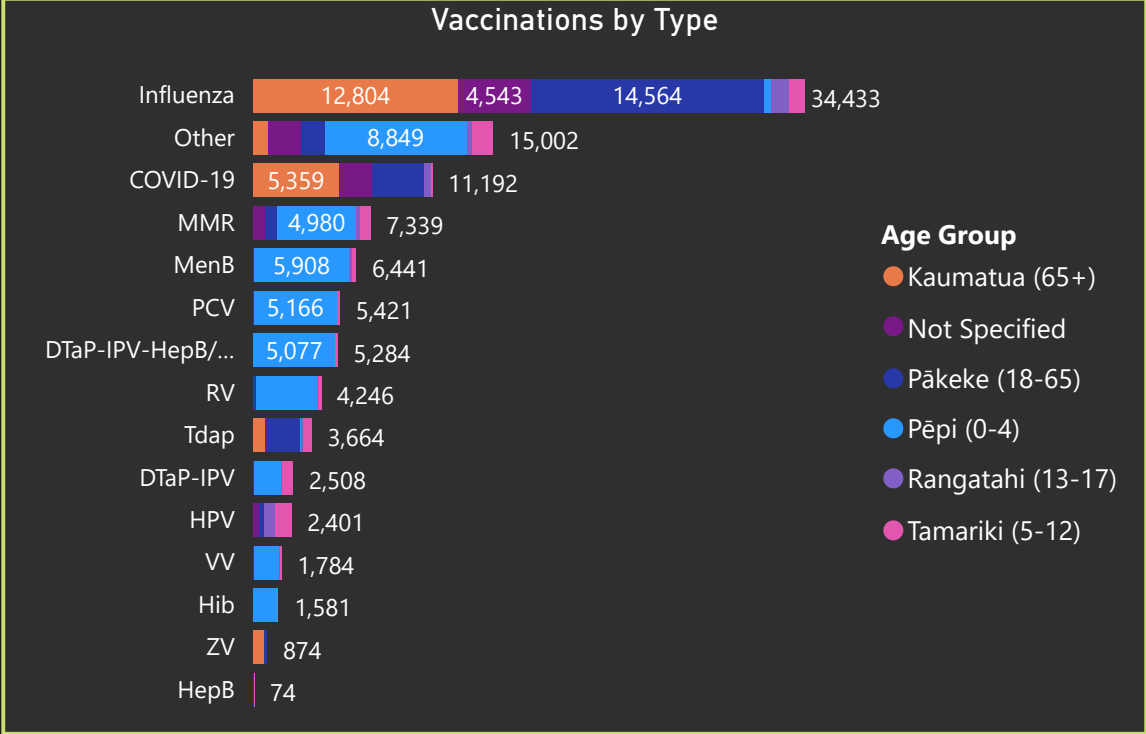
Māori Vaccinations

50,605

Average % Māori Vaccinations

49%

Region	Māori	Non-Māori	Vaccination Count
Waiariki	6,982	3,899	10,881
Collective 8	849	400	1,249
Partner Clean 6	849	400	1,249
Collective 3	4,824	2,860	7,684
Partner Clean 29	3,328	2,159	5,487
Partner Clean 18	969	252	1,221
Partner Clean 10	527	449	976
Collective 14	996	414	1,410
Partner Clean 42	996	414	1,410
Collective 1	313	225	538
Partner Clean 43	169	20	189
Partner Clean 34	144	205	349
Te Tai Tokerau	4,014	2,017	6,031
Total	50,605	51,639	102,244



Showing Visualisations for: All Regions (FY23-24, FY24-25)

Hauraki-Waikato

Ikaroa-Rāwhiti

Tāmaki Makaurau

Te Tai Hauāuru

Te Tai Tokerau

Waiariki

FY23-24

FY24-25

Collective 1

Collective 10

Collective 11

Collective 12

Collective 13

Collective 14

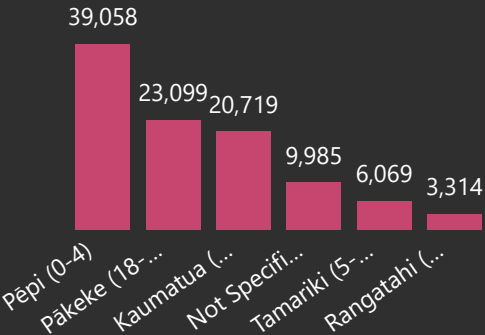
Collective 15

Collective 16

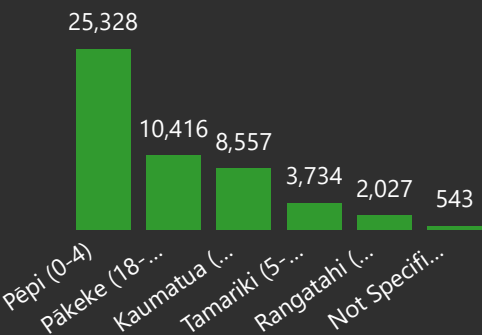
Collective 2

Collective 3

Total Vaccinations by Age



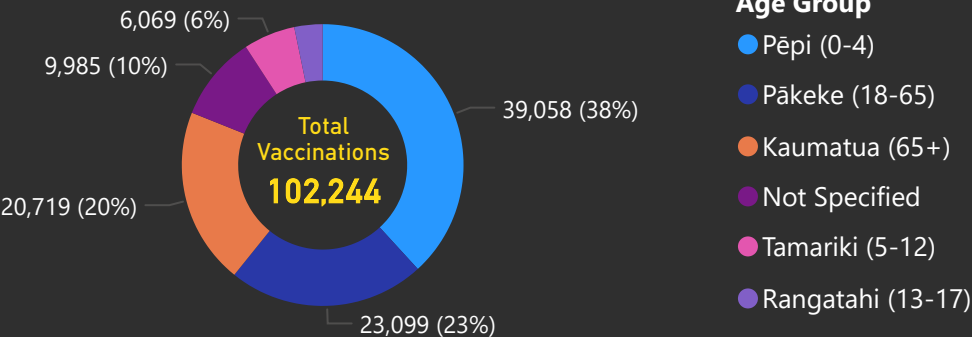
Māori Vaccinations by Age



Individual Collective KPI Ratios

Collective	KPI 1 % Achieved	KPI 2 % Achieved	KPI 3 % Achieved	KPI 4 % Achieved
Collective 9	233%	24%	377%	132%
Collective 8	105%	10%	190%	112%
Collective 7	3081%	275%	6392%	2920%
Collective 6	943%	71%	1542%	459%
Collective 5	412%	22%	732%	449%
Collective 4	405%	0%	653%	423%
Collective 3	677%	97%	1311%	661%
Collective 2	184%	5%	269%	309%
Collective 16	173%	28%	114%	140%
Collective 15	1173%	154%	2777%	883%
Collective 14	391%	1%	923%	315%
Collective 13	441%	15%	527%	611%
Collective 12	332%	38%	347%	479%
Collective 11	218%	24%	370%	148%
Collective 10	372%	3%	97%	693%
Collective 1	66%	5%	135%	63%

Vaccinations by Age



Below Target: 0-49%

Near Target: 50-99%

Met or Exceeded: 100% +

Showing Visualisations for: All Regions (FY23-24, FY24-25)

Hauraki-Waikato

Ikaroa-Rāwhiti

Tāmaki Makaurau

Te Tai Hauāuru

Te Tai Tokerau

Waiariki

FY23-24

FY24-25

Collective 1

Collective 10

Collective 11

Collective 12

Collective 13

Collective 14

Collective 15

Collective 16

Collective 2

Collective 3

Collective Māori Vaccinations

● Māori ● Non-Māori

Te Tai Hauāuru

15,822 44%

20,072 56%

Hauraki-Waikato

9,460 57%

7,080 43%

Ikaroa-Rāwhiti

9,412 51%

9,189 49%

Waiariki

6,982 64%

3,899 36%

Tāmaki Makaurau

4,915 34%

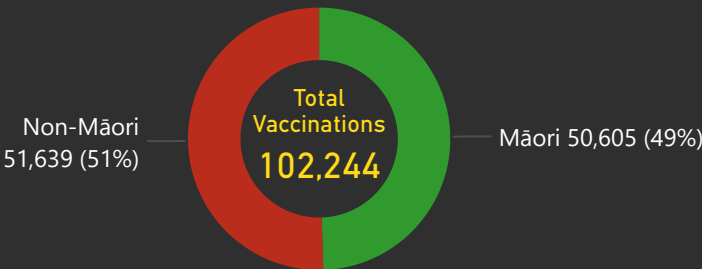
9,382 66%

Te Tai Tokerau

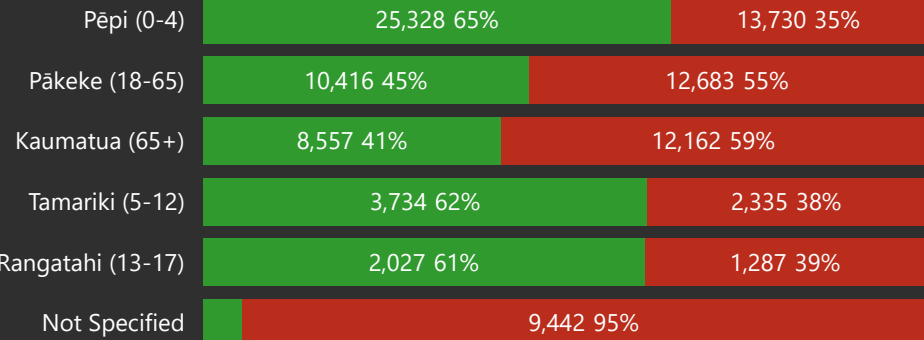
4,014 67%

2,017 33%

Māori Vaccinations



Māori & Non-Māori Vaccinations by Age



Showing Visualisations for: All Regions (FY23-24, FY24-25)

Hauraki-Waikato

Ikaroa-Rāwhiti

Tāmaki Makaurau

Te Tai Hauāuru

Te Tai Tokerau

Wairariki

FY23-24

FY24-25

Collective 1

Collective 10

Collective 11

Collective 12

Collective 13

Collective 14

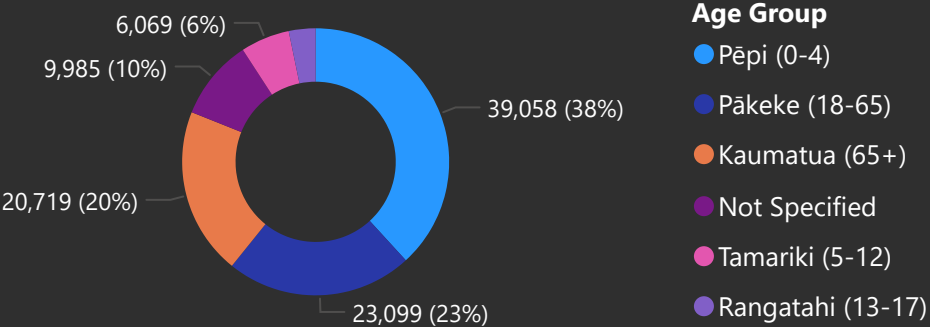
Collective 15

Collective 16

Collective 2

Collective 3

Vaccinations by Age & Ethnicity



Total Vaccinations

102,244

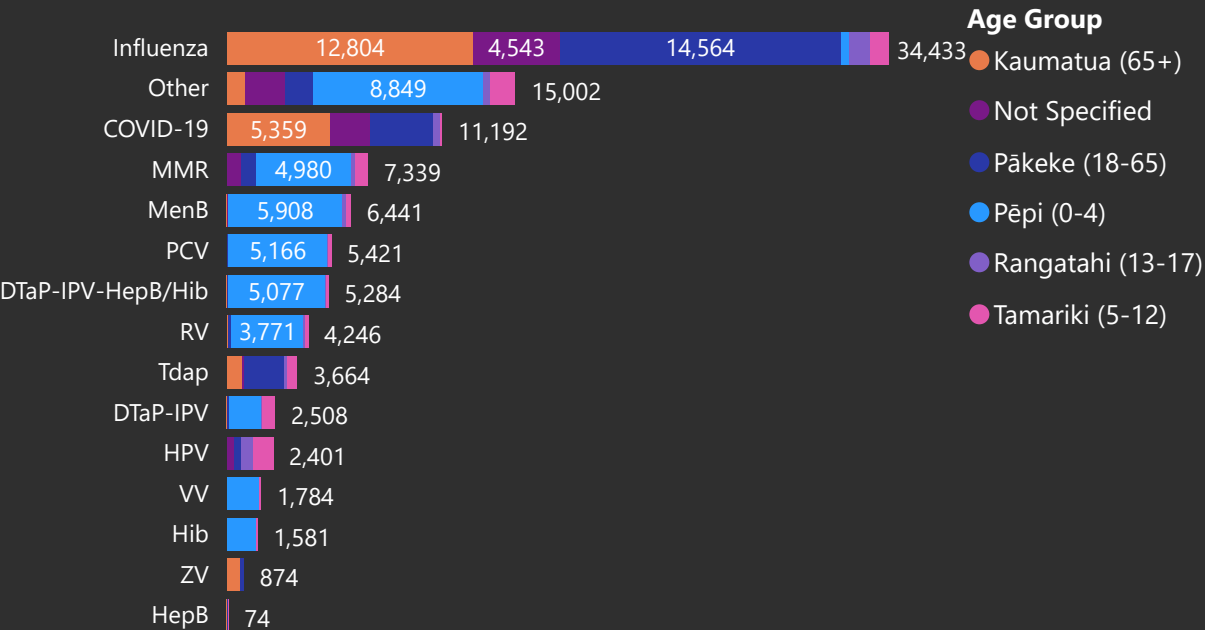
Māori Vaccinations

50,605

● Māori ● Non-Māori



Vaccination Type



Tasman Sea

Wellington

NEW ZEALAND

Microsoft Bing

© 2025 TomTom, Earthstar Geographics SIO, © 2025 Microsoft Corporation, © OpenStreetMap