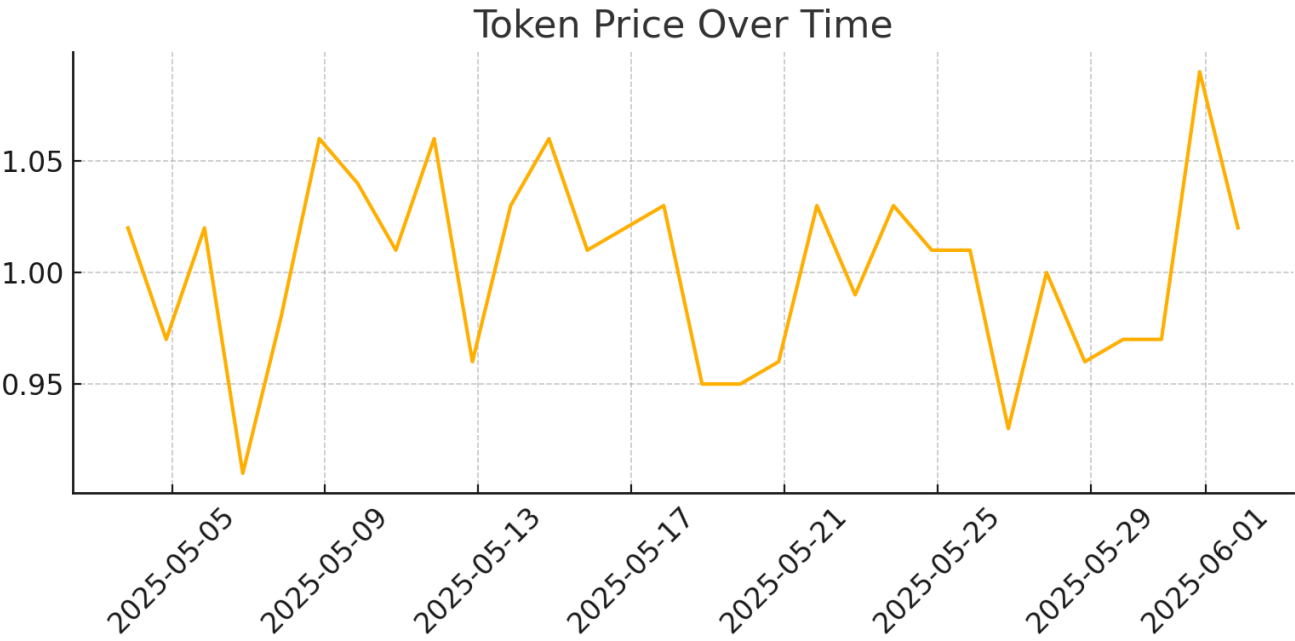


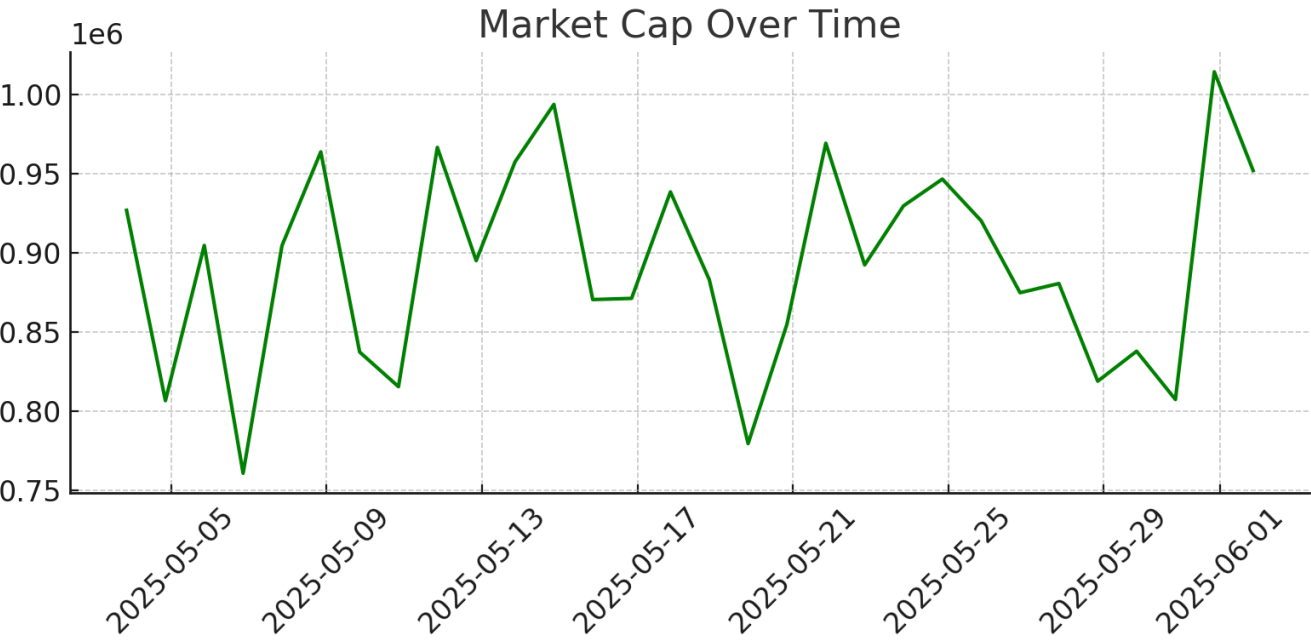
CYBEV Token Metrics Report

This report summarizes token performance over the past 30 days including price trends, market cap, staking activity, and daily rewards.

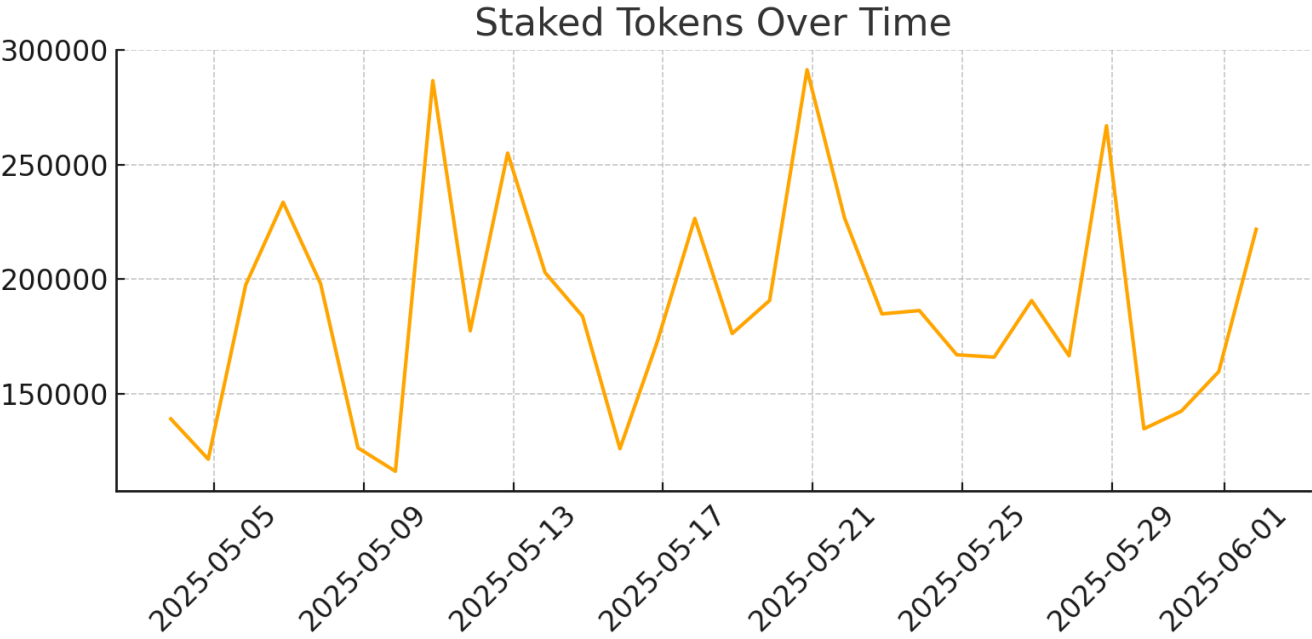
CYBEV Token Metrics Report



CYBEV Token Metrics Report

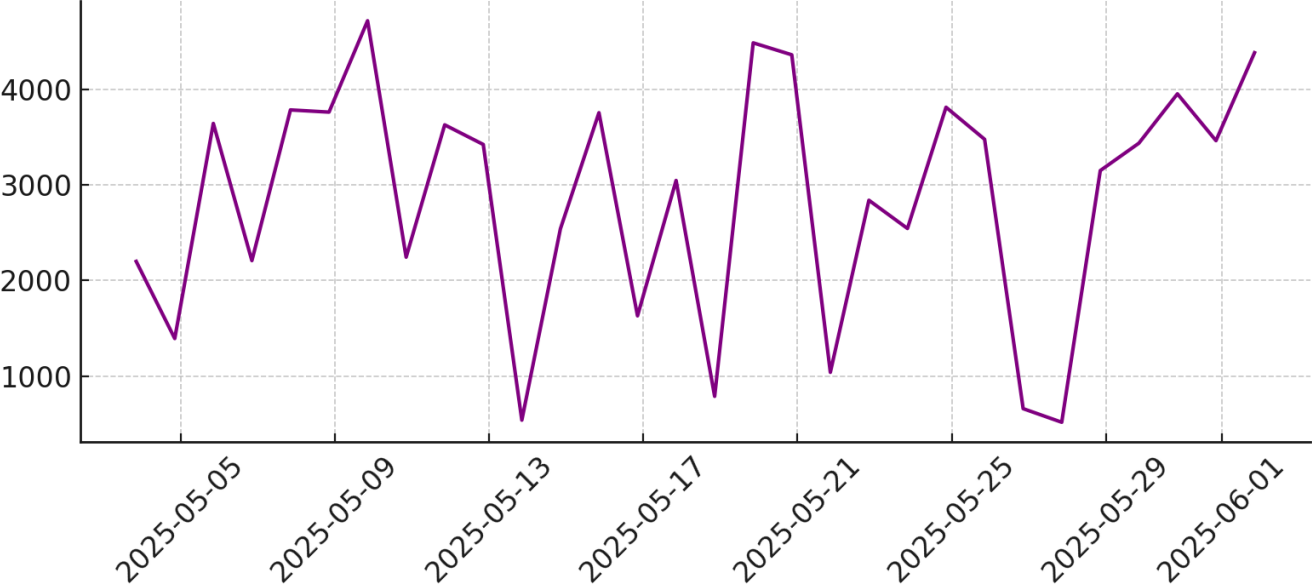


CYBEV Token Metrics Report



CYBEV Token Metrics Report

Daily Token Rewards Over Time



CYBEV Token Metrics Report

Date	Token Price (USD)	Transactions	Total Holders	Volume (USD)	Circulating Supply	Market Cap (USD)	Staked Tokens	Daily Token Rewards
2025-05-03 20:23:42	3.42160033	111	1009	6138	908653	926826.06	139160	2200
2025-05-04 20:23:47	3.47160032	181	1017	4305	831714	806762.58	121605	1394
2025-05-05 20:23:42	3.42160030	199	1018	5226	886952	904691.04	197497	3642
2025-05-06 20:23:41	3.41160028	76	1022	8185	836252	760989.32	233589	2208
2025-05-07 20:23:48	3.48160026	74	1027	7662	922950	904491.0	198134	3783
2025-05-08 20:23:46	3.46160024	125	1032	7584	909155	963704.3	126535	3760
2025-05-09 20:23:44	3.44160023	104	1037	3981	805245	837454.8	116342	4715
2025-05-10 20:23:41	3.41160021	104	1037	4451	807513	815588.13	286564	2244
2025-05-11 20:23:46	3.46160019	66	1037	6350	911798	966505.88	177572	3627
2025-05-12 20:23:46	3.46160017	186	1044	7702	932362	895067.52	255004	3422