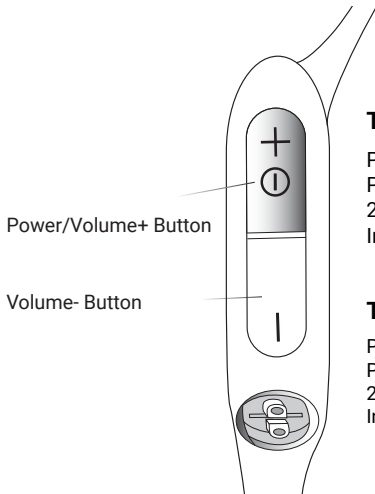


# OPENRUN **PRO**

## User Guide

# ON/OFF



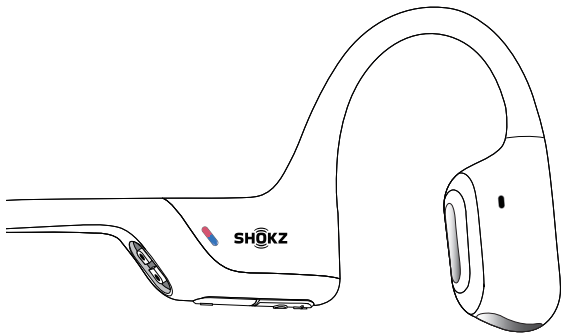
## **Turn on the headphones**

Press and hold the Power/Volume+ Button for 2 seconds until the LED Indicator flashes blue.

## **Turn off the headphones**

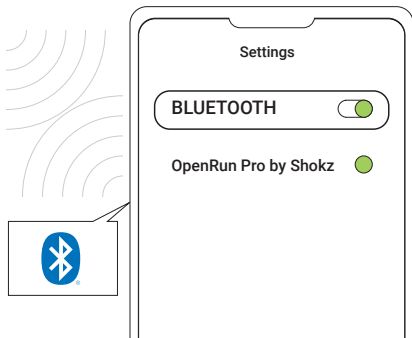
Press and hold the Power/Volume+ Button for 2 seconds until the LED Indicator flashes red.

# Pairing ①



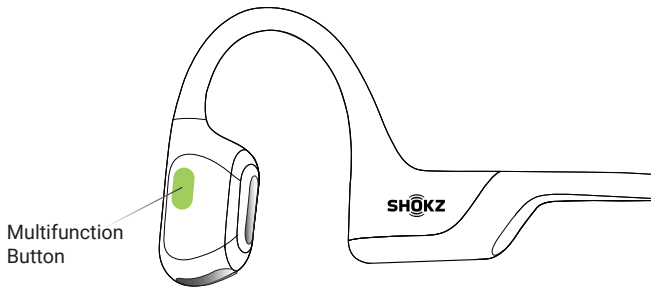
1. Start with OpenRun Pro turned **off**.
2. Press and **hold** the **Volume+** Button for **5 seconds** or until the LED Indicator **flashes red and blue**.

# Pairing ②



3. Open your device's **Bluetooth** settings and select "**OpenRun Pro by Shokz.**" Audrey will say "connected."

# Multifunction Button



▶|| Play/pause music ●

Click once

⏮ Next song ● ●

Double-click while music is playing

⏮ Previous song ● ● ●

Triple-click while music is playing

☎ Answer call ●

Click once

📞 End call ●

Click once

# Download the Shokz app



**Shokz**



**Manage multipoint pairing, upgrade firmware,  
change EQ modes, and more!**

**Download the Shokz App to easily control  
headphone settings.**

\*Only for limited regions,  
go to [userguide.shokz.net/openrunpro](https://userguide.shokz.net/openrunpro) for more information



**Please refer to the following  
for more details**

<https://www.userguide.shokz.net/openrunpro>

**SHOKZ**