

Sales Dashboard

2.30M

Sum of Sales

286.40K

Sum of Profit

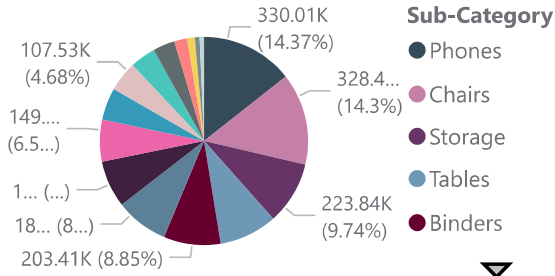
0.12

Profit Margin

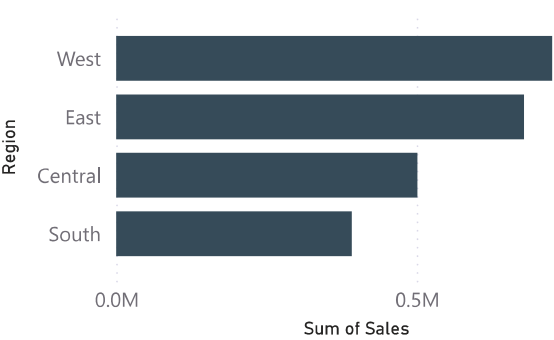
- Order Date
- ☐ 1/1/2017
 - ☐ 1/10/2014
 - ☐ 1/10/2015
 - ☐ 1/10/2016
 - ☐ 1/11/2014
 - ☐ 1/11/2016

- Region
- ☐ Central
 - ☐ East
 - ☐ South
 - ☐ West
- Category
- ☐ Furniture
 - ☐ Office Supplies
 - ☐ Technology

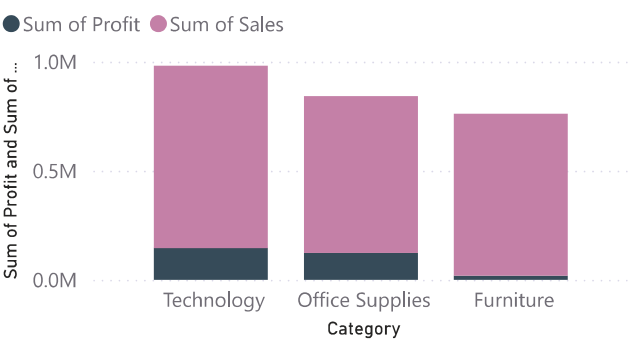
Sum of Sales by Sub-Category



Sum of Sales by Region



Sum of Profit and Sum of Sales by Category



Sum of Sales by Order Date

