

PRODUCT REVIEWS + TICKETS + REMINDERS + RICH SNIPPETS

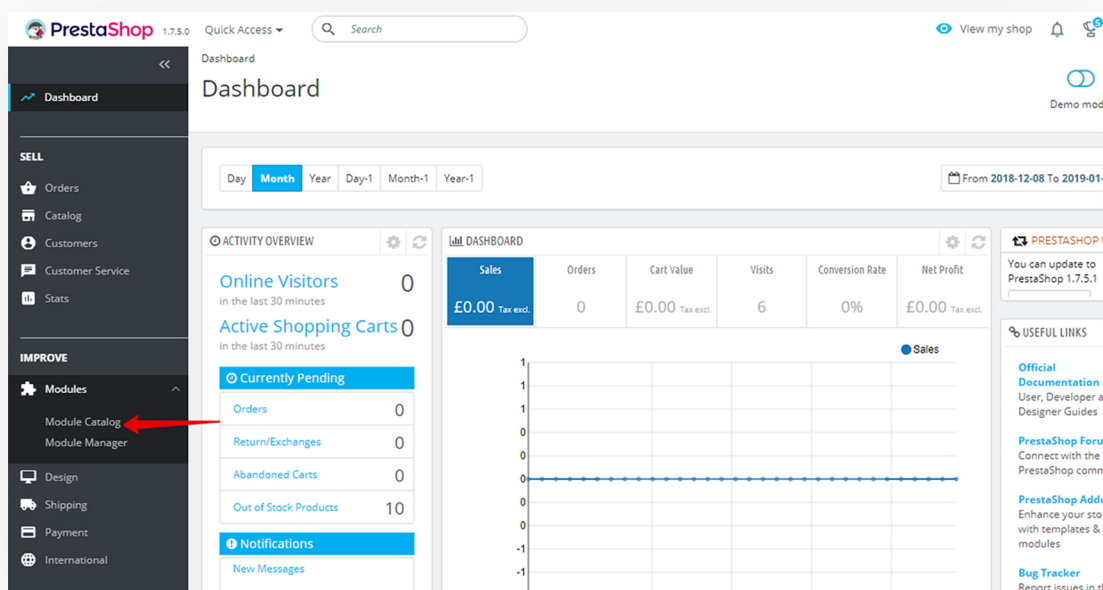
MyPrestaReviews Service allows you to increase customers loyalty and conversion rate using reviews and ticket system.

Download module now and get 3 months free subscription!

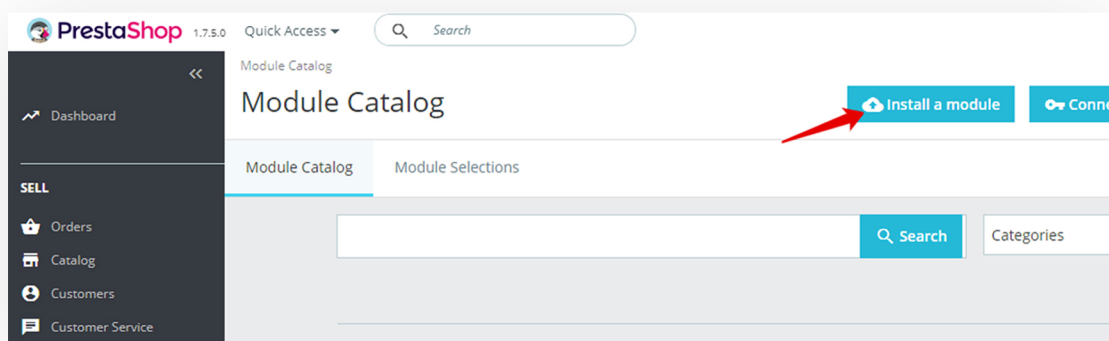
INSTALLATION:

Installing **Product Reviews + Tickets + Reminders + Rich Snippets** module into your PrestaShop store is simple and fast.

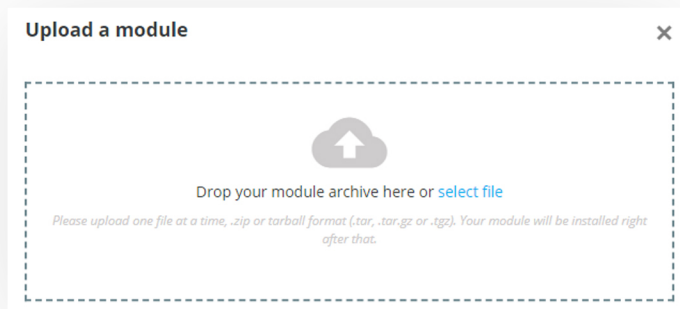
1. Log in to the admin panel of your store and go to «**Modules > Modules Catalog**»:



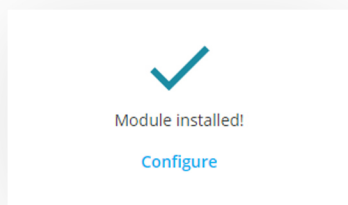
2. Once you have reached your Modules page, click the «**Install a module**»:



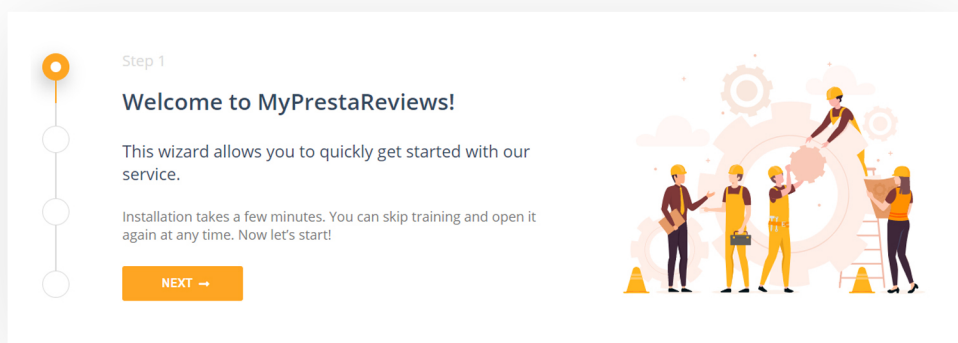
3. Drag&Drop a **mpm_helpdesc.zip** or choose it from your computer:



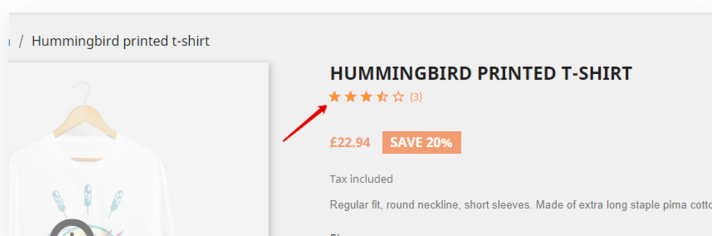
4. If everything went well, you will see the following message:



5. Register at **myprestareviews.com** and complete a startup wizard:



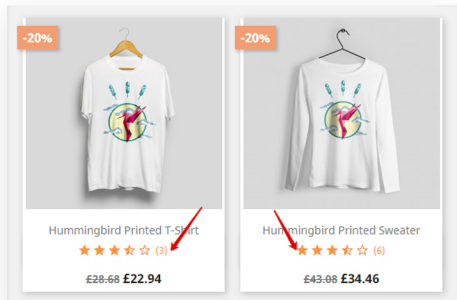
HOW TO DISPLAY ICONS WITH RATING ON PRODUCT PAGE:



To correctly display the rating with the stars icons on the product page, you need to add the hook at:
/themes/your_theme/templates/catalog/product.tpl:

```
{hook h='displayRatingProduct' id_product=$product.id}
```

HOW TO DISPLAY ICONS WITH RATING ON THE CATEGORY PAGE:



To correctly display the rating with the stars icons on the category page, you need to add the hook at:
/themes/your_theme/catalog/_partials/miniatures/product.tpl:

```
{hook h='displayRatingProduct' id_product=$product.id_product}
```