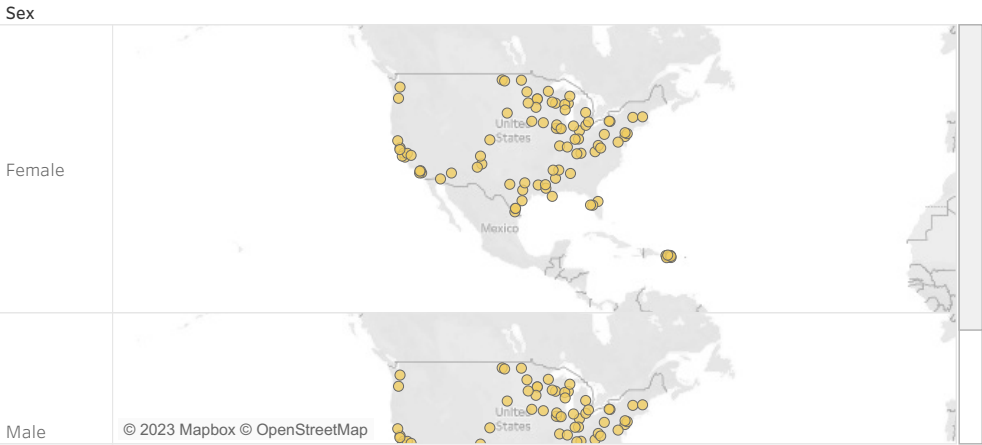


MALE AND FEMALE RATIO



Latitude (generated)
To Null

Reliability

- ☒ Final figure, complete
- ☐ Other estimate
- ☒ Provisional figure

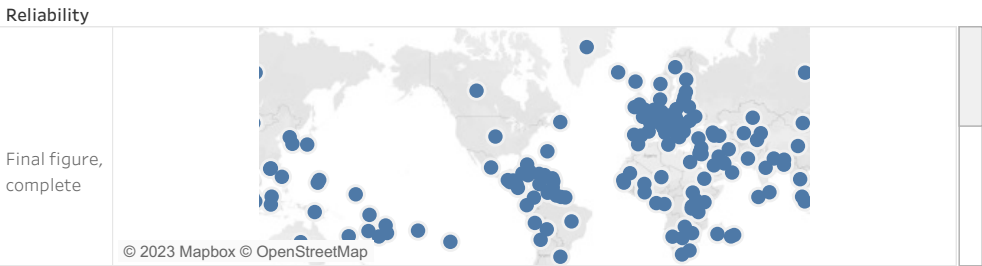
Highlight Country or Area
No items highlighted

Source Year
To Null

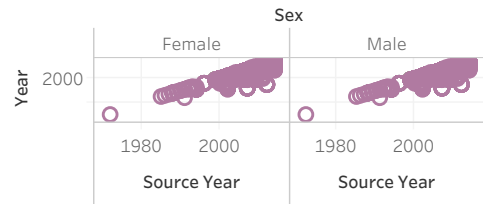
Measure Names

- ☒ Count of UN population data.csv
- ☐ Population

ESTIMATION OF RELIABILITY



YEARLY SEX RATIO



COUNTRYWISE FOOTNOTES

Country or ..	Value Footnotes									
	No Measure Value									
	9,11	26,28	38,40	52	70	83	102	118	129..	129..