


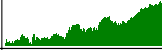
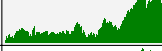

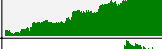






	Ticker	Company	Chart	Price	Change	Change %	Market Cap	PE	Volume	Price Performance		Moving Averages		
										Avg. Volume	5 days %	10 days %	5 days MA	10 days MA
	AMD	Advanced Micro Devices, Inc.		104.65	+0.95	+0.9%	127b	37.4x	55,228k	81,547k	-2.6%	-2.7%	105.366	106.562
	AAPL	Apple Inc		148.19	+1.49	+1.0%	2,450b	29.0x	60,550k	80,741k	-1.9%	+1.4%	148.512	147.81
	TSLA	Tesla Inc		680.26	+6.79	+1.0%	673b	355.7x	14,842k	19,751k	-0.9%	-4.7%	678.92	696.559
	MSFT	Microsoft Corporation		304.36	+7.59	+2.6%	2,287b	37.8x	40,818k	21,888k	+3.3%	+5.6%	295.908	292.392
	NVDA	NVIDIA Corporation		208.16	+10.18	+5.1%	519b	74.4x	67,574k	30,290k	+4.3%	+2.6%	198.124	199.085
	AMZN	Amazon.com, Inc.		3,199.95	+12.20	+0.4%	1,621b	55.8x	3,358k	3,374k	-3.0%	-4.2%	3225.974	3268.2
	GOOGL	Alphabet Inc Class A		2,748.59	+34.99	+1.3%	1,840b	27.5x	1,560k	1,272k	-0.6%	+0.4%	2734.118	2736.9
	F	Ford Motor Company		12.57	-0.10	-0.8%	49b	14.9x	53,616k	55,775k	-6.6%	-8.6%	12.938	13.368
	888	888 Holdings PLC		403.60	+5.20	+1.3%	2b	183.0x	314k	837k	+0.9%	+5.0%	399.96	398.84
	GM	General Motors Company		48.80	-0.28	-0.6%	71b	5.6x	16,898k	17,157k	-7.8%	-9.5%	50.428	52.289
	PFE	Pfizer Inc.		48.72	-0.09	-0.2%	273b	20.9x	35,158k	36,269k	-0.4%	+6.0%	49.232	48.236
	NFLX	Netflix Inc		546.88	+3.17	+0.6%	242b	56.7x	3,776k	3,272k	+5.6%	+5.2%	529.858	522.414