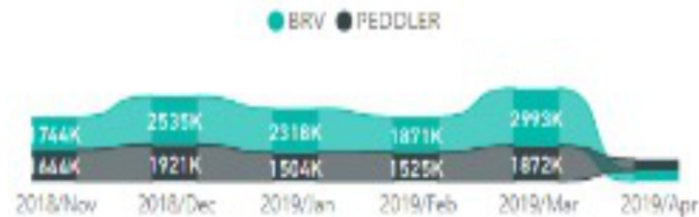


DISTRIBUTION ANALYTICS

VOLUME LOADED PER MONTH



TRUCKS LOADED PER MONTH



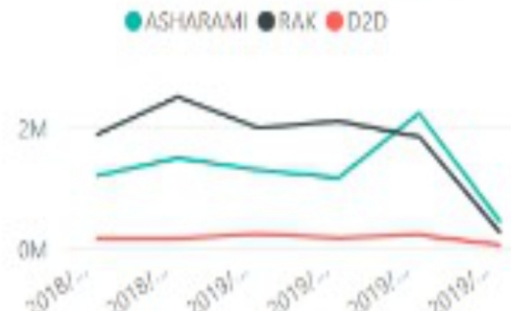
DEPOT LOADING RATIO



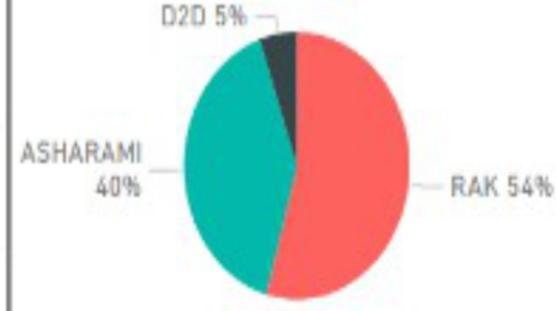
DELIVERIES BY PRODUCT PER MONTH



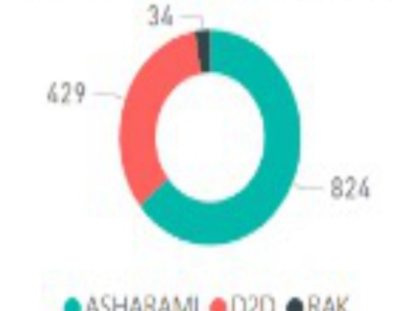
DELIVERIES BY CUSTOMER PER MONTH



DELIVERIES BY CUSTOMER (FROM NOV 2018)



CUSTOMER DATABASE COUNT



SHORTAGE



SHORTAGE BREAKDOWN

04/11/2018	-1,145	RADES	GEOMETRIX
DATE	SHORTAGE	TRANS_NAME	CUSTOMER NAME
07/11/2018	-382	RADES	(Blank)
DATE	SHORTAGE	TRANS_NAME	CUSTOMER NAME
07/11/2018	-2,430	MANARAT	GEOMETRIX

LOCATION DATABASE COUNT

