










Node	Individual	Genetic Value
a	0 	0
b	0 	0
c	1 	0.05
d	1 	0.05
e	2 	0
f	2 	0.05
g	-1	0.05
h	-1	0.05
i	-1	0.05
j	-1	0
k	-1	0

	Individual	Genotype	Genetic Value	Env. Noise	Phenotype
	0	A A	0	0.13	0.13
	1	T T	0.1	0.15	0.25
	2	A T	0.05	0.11	0.16