

# Excel to Array in Java

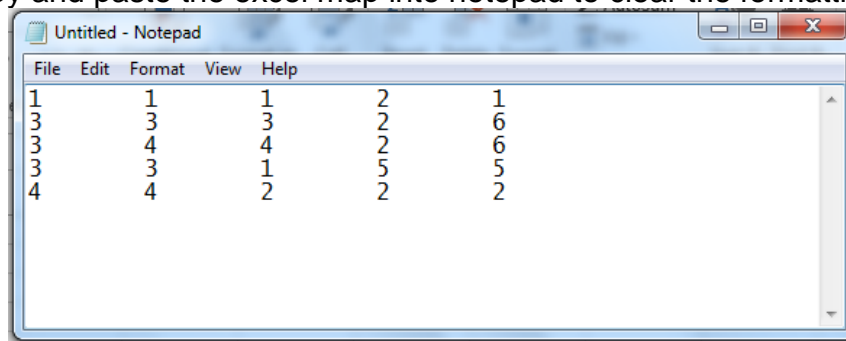
1. Make your pictures. Note how they are named.



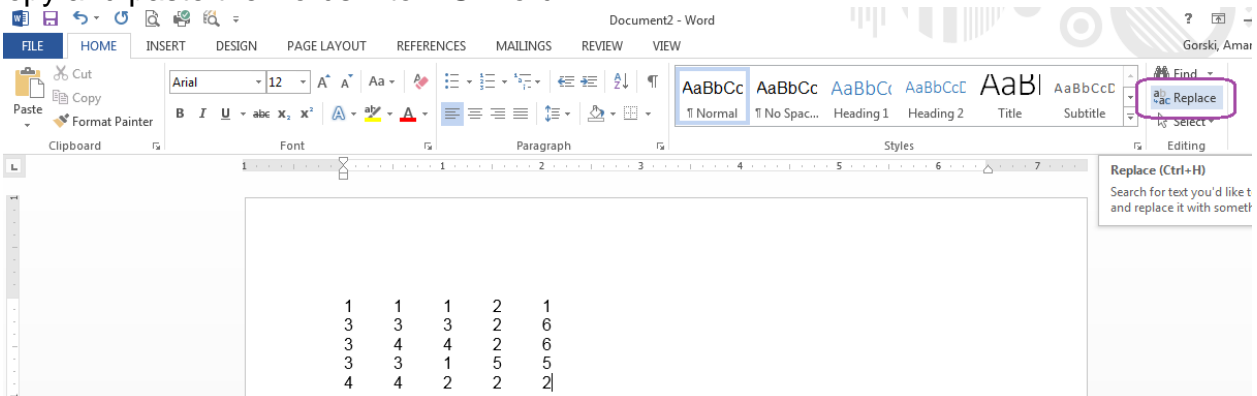
2. Make a map in Excel. Use the picture names.

	A	B	C	D	E
1	1	1	1	2	1
2	3	3	3	2	6
3	3	4	4	2	6
4	3	3	1	5	5
5	4	4	2	2	2
6					
7					

3. Copy and paste the excel map into notepad to clear the formatting.



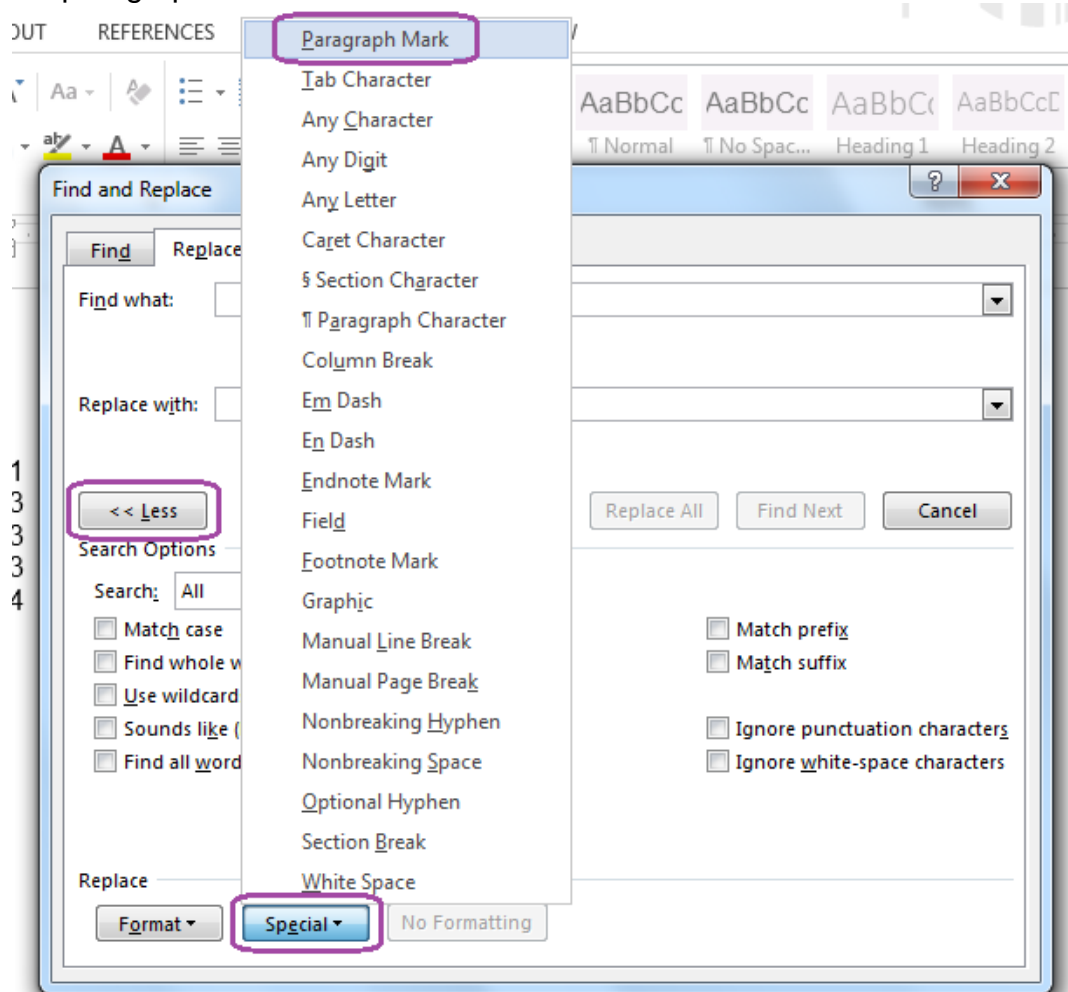
4. Copy and paste the words into MS Word.



5. Replace:

	Tab character	Paragraph mark
int array	, space	}, space {
char array	', space '	'}, space {'
String array	", space "	"}, space {"

6. To find the paragraph mark and the tab character:



7. Creates this:

```
1, 1, 1, 2, 1}, {3, 3, 3, 2, 6}, {3, 4, 4, 2, 6}, {3, 3, 1, 5, 5}, {4, 4, 2, 2, 2}, {
```

8. Fix up the start and the end:

```
int map[]={{1, 1, 1, 2, 1}, {3, 3, 3, 2, 6}, {3, 4, 4, 2, 6}, {3, 3, 1, 5, 5}, {4, 4, 2, 2, 2}};
```