

## WEEKEND SCHEDULE

Passengers traveling on Saturday, March 24 and Saturday and Sunday, August 18 and 19 **MUST** visit the **MARC** Train website, [www.mta.maryland.gov/marc-train/advisories](http://www.mta.maryland.gov/marc-train/advisories) for special schedules that will be in effect. The regular weekend schedules **WILL NOT** be operated on these three days only. **This is especially important for passengers traveling on March 24.**

### PENN LINE SOUTHBOUND • Saturday EFFECTIVE March 10, 2018

TRAIN NUMBER		675	677	481	487	689	491	495	497	499
		AM	AM	AM	PM	PM	PM	PM	PM	PM
Martin Airport	DP	7:10	8:05	-	-	2:45	-	-	-	-
Baltimore/Penn	DP	7:35	8:45	11:05	2:00	3:10	4:10	6:25	7:50	9:15
W. Baltimore	DP	7:41	8:51	11:11	2:06	3:16	4:16	6:31	7:56	9:21
Halethorpe	DP	7:45	8:55	11:15	2:10	3:20	4:20	6:35	8:00	9:25
BWI Airport	DP	7:50	9:00	11:20	2:15	3:25	4:25	6:40	8:05	9:30
Odenton	DP	7:59	9:09	11:29	2:23	3:34	4:34	6:49	8:14	9:39
Bowie State Univ.	DP	8:05	9:15	11:35	2:29	3:40	4:40	6:55	8:20	9:45
New Carrollton	DP	8:13	9:23	11:43	2:38	3:48	4:48	7:03	8:28	9:53
Washington	AR	8:35	9:45	12:05	3:00	4:10	5:10	7:25	8:50	10:15

### PENN LINE NORTHBOUND • Saturday L Train may depart up to five minutes early.

TRAIN NUMBER		476	478	482	688	490	492	494	696	698
		AM	AM	PM	PM	PM	PM	PM	PM	PM
Washington	DP	9:02	10:15	12:30	4:20	4:55	5:30	7:50	9:30	10:35
New Carrollton	DP	9:12	10:25	12:40	4:30	5:05	5:40	8:00	9:40	10:45
Bowie State Univ.	DP	9:20	10:33	12:48	4:38	5:13	5:48	8:08	9:48	10:53
Odenton	DP	9:26	10:39	12:54	4:44	5:19	5:54	8:14	9:54	10:59
BWI Airport	DP	9:37	10:50	1:05	4:55	5:30	6:05	8:25	10:05	11:10
Halethorpe	DP	9:42	10:55	1:10	5:00	5:35	6:10	8:30	10:10	11:15
W. Baltimore	DP	9:49	11:02	1:17	5:07	5:42	6:17	8:37	10:17	11:22
Baltimore/Penn	DP	10:02	11:15	1:30	L 5:22	5:55	6:30	8:50	L 10:32	L 11:37
Martin Airport	AR	-	-	-	5:48	-	-	-	10:58	12:03

### PENN LINE SOUTHBOUND • Sunday

TRAIN NUMBER		681	683	485	487	491	493
		AM	AM	PM	PM	PM	PM
Martin Airport	DP	8:50	10:35	-	-	-	-
Baltimore/Penn	DP	9:19	10:55	12:50	2:00	4:10	5:30
W. Baltimore	DP	9:25	11:01	12:56	2:06	4:16	5:36
Halethorpe	DP	9:29	11:05	1:00	2:10	4:20	5:40
BWI Airport	DP	9:36	11:10	1:05	2:15	4:25	5:45
Odenton	DP	9:45	11:19	1:14	2:23	4:34	5:54
Bowie State Univ.	DP	9:51	11:25	1:20	2:29	4:40	6:00
New Carrollton	DP	9:59	11:36	1:28	2:38	4:48	6:08
Washington	AR	10:21	11:55	1:50	3:00	5:10	6:30

Tickets purchased onboard at a station with a Ticket Vending Machine are subject to a \$5.00 penalty.

#### HOLIDAY SERVICE:

There will be no Penn Line service on Memorial, Labor, Thanksgiving, Christmas or New Years Days. The Penn Line will operate on a Saturday schedule on July 4th and will operate on the "R" schedule on Columbus Day, Veterans' Day Observed (Nov. 11), and the day after Thanksgiving (Nov. 23).

All **MARC** weekend service trains (noted with a  next to the train number) offer the **MARC** Bike Car, which permits passengers to bring full size, non-collapsible bikes on the train. Bike space is unreserved and provided on a first-come, first-served basis.

Only two wheeled bicycles and two wheeled children's bicycles (with or without training wheels) are allowed on board; Fuel-powered engines (gasoline, diesel, ethanol, etc.) are prohibited. Tow-behind trailers are also prohibited. In the event the bike car is not available, the standard **MARC** bicycle policy (*folding bikes only*) will apply. Please note the following guidelines for using the **MARC** Bike Car:



#### BICYCLE CAR ETIQUETTE

- Board and exit from appropriate doors.
- Be in control of your bicycle when loading and unloading.
- Only store bicycles in bicycle racks. Bicycles must never block aisles or doors.
- Bicycles must remain in bicycle racks while train is in motion.
- No riding bicycles on board the train or on the station platform.
- In the event of an emergency, leave bicycles in racks and follow crewmember instructions.
- All equipment and personal belongings must be secured while train is in motion.

For more information, please see:  
[mta.maryland.gov/marc-frequently-asked-questions](http://mta.maryland.gov/marc-frequently-asked-questions)



## MARC PASSENGER CODE OF CONDUCT

- The conductor is in charge of the train. Follow his or her instructions while riding any MARC train. Please inform the conductor of any service problems you may experience or if you need assistance prior to arriving at your destination.
- Please do not stand in the aisles when seats are available. Standing is never permitted on stairs or in vestibules. Conductors will direct standing passengers to seats when available.
- Passengers must have tickets out for inspection or collection by any authorized MARC representative. Tickets may be inspected more than once during a trip.
- For your safety, passengers must be on the proper platform prior to the train's arrival. Passengers who cross in front of, or behind the train while it is at the station will be denied boarding.
- Improper fare, improper conduct, intoxication, or offensive actions will not be tolerated. Passengers displaying any of these behaviors will not be transported, and will be asked to leave the train.
- Please listen to announcements as they are made for your safety and convenience. Not all doors open at every station. Listen for announcements regarding which doors will open.
- No seats are reserved on MARC trains. Please do not inconvenience others by blocking or holding seats with personal items. Please do not place your feet on the seats.
- On most trains, Car 1 (the first car behind the locomotive) is the Quiet Commute Car. This car is intended to have a library-like atmosphere, with no electronic devices or loud conversations. The Quiet Commute Car is to be self-regulated by passengers, not enforced by the conductor.

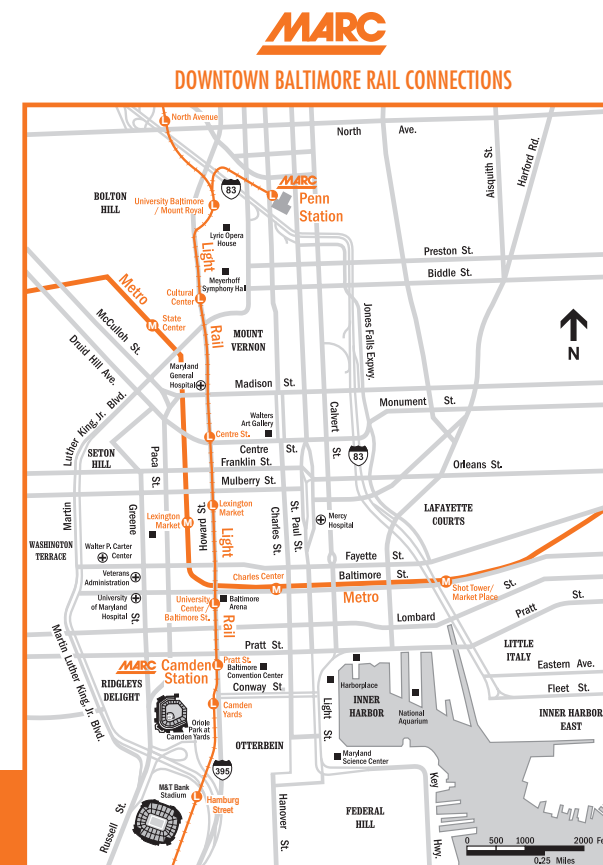
### LOST AND FOUND

Washington Union Station (Sun-Sat 9AM-5PM,) 202-906-3109  
Baltimore Penn Station (Mon-Fri 7:30AM-6PM), 410-291-4267  
Camden and Brunswick Lines (Mon-Fri 8AM-5PM), 410-525-1495

### MARC CUSTOMER SERVICE

MARC@mta.maryland.gov • Twitter: @mtamaryland • [www.mta.maryland.gov](http://www.mta.maryland.gov)  
800-325-RAIL (7245) • TTY: 410-539-3497

Train Status: [www.marctracker.com](http://www.marctracker.com) • MARC tickets by mail: [www.mta.commuterdirect.com](http://www.mta.commuterdirect.com)  
Email/text notification of delays: [www.mtamarylandalerts.com](http://www.mtamarylandalerts.com)



## Penn Line MARC TRAIN

Effective March 10, 2018



### Perryville / Baltimore to Washington DC

Daily Service



- Perryville
- Aberdeen
- Edgewood
- Martin Airport
- Penn Station
- West Baltimore
- Halethorpe
- BWI Rail Station
- Odenton
- Bowie State University
- Seabrook
- New Carrollton
- Union Station

























[mta.maryland.gov](http://mta.maryland.gov)  
866-RIDE-MTA

SCHEDULE CHANGE:  
SPECIAL AMTRAK  
TRACK WORK  
SCHEDULE



WEEKDAY SCHEDULE

PENN LINE NORTHBOUND																	EFFECTIVE March 12, 2018																
TRAIN NUMBER	554	400	502	404	408	410	610	612	412	414	416	418	520	422	424	A148 Amtrak <sup>®</sup>	426 R/Q	428* Q	430 Q	532* R/Q	634 R/Q	536* R/Q	438 Q	440 R/Q	642 R/Q	544 R/Q	A186 Amtrak <sup>®</sup>	446	448 R/Q	548	452		
* Trains DO NOT stop at BWI Airport.	AM	AM	AM	AM	AM	AM	AM	AM	AM	AM	AM	AM	PM	PM	PM	PM	PM	PM	PM	PM	PM	PM	PM	PM	PM	PM	PM	PM	PM	PM	PM		
Washington 	DP	-	5:50	6:10	6:35	7:20	7:26	8:00	8:20	9:00	9:30	10:30	11:20	12:20	1:20	2:20	z 2:55	3:26	4:05	4:20	4:22	4:43	5:10	5:20	5:24	5:53	6:23	z 7:00	7:05	7:55	9:00	10:40	
New Carrollton 	DP	-	6:01	6:21	6:46	-	7:37	8:12	8:31	9:11	9:41	10:41	11:31	12:31	1:31	2:31	R 3:07	3:37	4:16	-	4:33	4:54	5:21	-	5:37	6:05	6:34	r 7:12	7:16	8:06	9:11	10:51	
Seabrook 	DP	-	6:06	6:25	-	-	7:41	8:17	8:34	9:15	9:45	10:45	11:35	12:35	1:35	2:35	No Travel Between Baltimore & Washington	3:41	4:21	-	4:38	4:58	R	-	5:41	6:10	6:38	No Travel Between Baltimore & Washington	7:20	8:10	9:15	10:55	
Bowie State Univ. 	DP	-	6:12	6:30	-	-	7:47	8:23	8:40	9:21	9:51	10:51	11:41	12:41	1:41	2:41		3:48	4:27	-	4:45	5:05	R	-	5:48	6:19	6:44		7:26	8:16	9:21	11:01	
Odenton 	DP	-	6:19	6:37	7:00	-	7:54	8:32	8:47	9:28	9:57	10:57	11:47	12:47	1:47	2:47		3:54	L 4:34	-	4:53	5:13	L 5:35	-	5:56	6:26	6:51		7:34	8:23	9:28	11:07	
BWI Airport 	DP	-	6:27	6:45	7:07	-	8:02	8:40	8:56	9:36	10:05	11:05	11:55	12:55	1:55	2:55	z 3:24	4:03	-	4:46	R	5:22	R	L 5:46	6:05	6:35	7:00	z 7:29	7:43	8:32	9:37	11:16	
Halethorpe 	DP	-	-	-	-	-	8:09	L 8:44	L 9:00	L 9:41	10:10	11:10	12:00	L 1:00	2:00	3:00	-	L 4:09	-	L 4:54	R	5:27	R	L 5:55	L 6:10	L 6:41	7:06	-	7:50	L 8:38	9:42	D 11:21	
West Baltimore	DP	-	-	-	-	-	-	L 8:51	L 9:06	L 9:47	10:16	11:16	12:06	L 1:06	2:06	3:06	-	L 4:15	-	L 5:01	R	5:34	L 5:50	-	L 6:16	L 6:50	7:12	-	7:56	L 8:47	9:49	D 11:27	
Baltimore/Penn 	DP	5:25	6:46	7:03	7:26	8:01	8:31	9:02	9:15	9:59	10:34	11:29	12:19	1:25	2:19	3:19	z 3:40	4:31	5:00	5:13	5:17	5:47	6:00	6:13	6:26	7:01	7:23	z 7:46	8:06	8:57	10:00	11:40	
Martin Airport	DP	-	-	L 7:15	-	-	-	9:27	d 9:40	-	-	-	-	L 1:37	-	-	Monthly/ Weekly Tickets Only	-	-	-	L 5:31	d 6:14	L 6:11	-	-	7:26	L 7:38	Monthly/ Weekly Tickets Only	-	-	L 10:12	-	
Edgewood 	DP	L 5:43	-	L 7:45	-	-	-	-	-	-	-	-	-	L 1:49	-	-		-	-	-	L 5:47	-	L 6:24	-	-	-	L 7:51		-	-	L 10:27	-	
Aberdeen 	DP	L 5:52	-	L 7:54	-	-	-	-	-	-	-	-	-	L 1:58	-	-		z 4:04	-	-	-	L 5:57	-	L 6:33	-	-	-	L 8:03	z 8:10	-	-	L 10:38	-
Perryville 	AR	6:12	-	8:02	-	-	-	-	-	-	-	-	-	2:13	-	-	-	-	-	-	6:10	-	6:50	-	-	-	8:18	-	-	-	10:50	-	

PENN LINE SOUTHBOUND																																		
TRAIN NUMBER			401 Q	403 Q	505 Q	407 R/Q	409 Q	511 R/Q	413 R/Q	415 Q	517 R/Q	A151 Amtrak <sup>®</sup>	419 Q	421 R/Q	423	525 R	427 R	429	431 R	433	435 R	537 R	439	641 R	443 R	445	A85 Amtrak <sup>®</sup>	447	449 R	579	451	A137 Amtrak <sup>®</sup>	453	
			AM	AM	AM	AM	AM	AM	AM	AM	AM	AM	AM	AM	AM	AM	AM	PM	PM	PM	PM	PM	PM	PM	PM	PM	PM	PM	PM	PM	PM	PM	PM	PM
Perryville		DP	-	-	4:35	-	-	5:45	-	-	6:30	r 6:58	-	-	-	8:35	-	-	-	-	-	2:30	-	-	-	-	-	-	-	-	6:35	-	-	-
Aberdeen		DP	-	-	4:43	-	-	5:53	-	-	6:38	7:07	-	-	-	8:43	-	-	-	-	-	2:37	-	-	-	-	5:22	-	-	6:43	-	-	-	
Edgewood		DP	-	-	4:53	-	-	6:03	-	-	6:48	r 7:15	-	-	-	8:52	-	-	-	-	-	2:46	-	-	-	-	Monthly/ Weekly Tickets Only	-	-	6:52	-	-	-	
Martin Airport		DP	-	-	5:05	-	-	6:15	-	-	7:01	-	-	-	-	9:04	-	-	-	-	-	2:57	-	3:53	-	-		-	-	7:02	-	-	-	
Baltimore/Penn		DP	4:20	4:50	5:21	5:50	6:13	6:30	6:45	7:00	7:15	X	7:40	8:10	9:00	9:26	10:25	11:35	12:35	1:30	2:35	3:25	3:42	4:23	4:47	5:25	5:47	5:50	6:25	7:18	7:35	9:04	9:25	
West Baltimore		DP	4:28	4:58	5:29	5:59	6:21	6:39	6:53	7:08	7:24	-	7:49	8:18	9:07	9:32	10:31	11:41	12:41	1:36	2:41	R	3:51	-	R	5:34	-	-	R	-	-	-	9:31	
Halethorpe		DP	4:35	5:05	5:36	6:08	6:28	6:46	7:00	7:15	7:31	-	7:56	8:25	9:13	9:38	10:37	11:47	12:47	1:42	2:47	R	3:57	-	R	5:40	-	-	R	-	-	-	9:37	
BWI Airport		DP	4:42	5:12	5:44	6:16	6:36	6:54	7:08	7:23	7:39	X	8:04	8:33	9:21	9:46	10:45	11:55	12:55	1:50	2:55	3:40	4:05	4:38	5:02	5:48	-	6:05	6:39	-	7:50	9:17	9:45	
Odenton		DP	4:49	5:19	5:52	6:24	6:44	7:02	7:16	7:31	7:47	-	8:12	8:41	9:29	9:54	10:53	12:03	1:03	1:58	3:03	R	4:13	4:46	5:10	5:56	-	-	6:45	-	7:58	Monthly/ Weekly Tickets Only	9:53	
Bowie State Univ.		DP	4:56	5:26	5:59	6:31	-	7:09	7:23	7:38	R	-	8:19	8:48	9:35	10:00	10:59	12:09	1:09	2:04	3:09	R	4:19	4:52	5:16	6:02	-	-	6:51	-	8:04		9:59	
Seabrook		DP	5:04	5:33	6:07	6:39	-	7:17	7:31	7:46	R	-	8:27	8:56	9:42	-	11:06	12:16	1:16	2:11	3:16	R	4:26	-	5:23	6:09	-	-	R	-	-		10:06	
New Carrollton		DP	5:08	5:37	6:11	6:43	6:55	7:21	7:35	7:50	7:58	X	8:31	9:00	9:46	10:08	11:10	12:20	1:20	2:15	3:20	3:57	4:30	5:01	5:27	6:13	-	6:22	6:59	-	8:13	d 9:30	10:10	
Washington		AR	5:20	5:50	6:27	7:02	7:10	7:36	7:50	8:05	8:13	8:22	8:46	9:15	10:01	10:23	11:25	12:36	1:35	2:30	3:35	4:12	4:45	5:16	5:42	6:28	-	6:37	7:15	-	8:28	9:53	10:25	

Tickets purchased on board at a station with a Ticket Vending Machine or ticket agent are subject to a \$5.00 penalty.

d - Train will stop to discharge passengers only. Passengers must notify conductor upon boarding.

L - Train may leave 5 minutes early.

Q - Trains operate with a “Quiet Commute” car. No cell phones, electronic devices that make noise or loud conversations. We request a library-like atmosphere in the “Quiet Commute” car. This car is adjacent to the locomotive.

r - Train stops at this location only to receive passengers.

R - ONLY trains designated with an R at the top of the column will operate when limited service conditions or special circumstances warrant. On days of heavy snowfall or other severe weather, MARC will operate this special schedule. Additional stops marked with an R will be made when this schedule is in effect.

**HOLIDAY SERVICE:** There will be no Penn Line service on Memorial, Labor, Thanksgiving, Christmas or New Years Days. The Penn Line will operate on a Saturday schedule on July 4th and will operate on the “R” schedule on Columbus Day, Veterans’ Day Observed (Nov. 11), and the day after Thanksgiving (Nov. 23).

**X** Amtrak Train 151 - Travel is restricted to Monthly/Weekly ticket holders boarding at PERRYVILLE, ABERDEEN, and EDGEWOOD STATIONS ONLY. Boarding is NOT permitted at Baltimore, BWI, and New Carrollton, discharge only at those locations. Arrival times in Baltimore at 7:35 AM, BWI at 7:48 AM, New Carrollton at 8:07 AM, and Washington at 8:22 AM.

**Z** Amtrak Trains 148 & 186 - Travel is restricted to Monthly/Weekly ticket holders whose destination is ABERDEEN STATION ONLY. Train will NOT discharge any MARC ticket holders at Baltimore, BWI, and New Carrollton, boarding only at those locations on route to Aberdeen.

MARC tickets are NOT valid on Amtrak trains for travel entirely between Baltimore and Washington. MARC one-way tickets are NEVER valid on Amtrak trains. MARC tickets are not valid on Amtrak trains on days when MARC service does not operate. For full information go to <http://www.mta.maryland.gov/marc-train> and click on “Amtrak Cross Honoring Policies”.

Connecting Services

Many other transit agencies provide connecting bus service that stops at or near Penn Line Stations.

**New Carrollton** – Station is a hub for Washington Metrobus system. Numerous routes serve locations in Prince Georges and Montgomery County.  
[www.wmata.com](http://www.wmata.com)

**Seabrook and Bowie State** – Washington Metrobus B27 provides service between New Carrollton Metro/MARC station and Seabrook and Bowie State.  
[www.wmata.com](http://www.wmata.com)

**Odenton** – Regional Transportation Authority Routes 202 (Fort Meade main gate, Arundel Mills Mall and intermediate stops), 203 (Piney Orchard neighborhood shuttle), and 504 (service to Savage Camden Line station).  
[www.transitrt.com](http://www.transitrt.com)

**BWI Airport Rail Station** – Free shuttle bus service to the airport every 15 minutes. Most hotels near the airport provide courtesy on-call shuttle service.

Regional Transportation Authority Route 501/Silver. Service between BWI Airport Rail Station, Arundel Mills Mall, Dorsey MARC Station, and Columbia.  
[www.transitrt.com](http://www.transitrt.com)

MDOT MTA LocalLink 75, service north to Patapsco and south to Arundel Mills Mall;

Commuter Bus Route 201, service to Georgia Avenue Park-and-Ride (Georgia Avenue and MD 200/Inter County Connector in Montgomery County) and Gaithersburg.  
[www.mta.maryland.gov](http://www.mta.maryland.gov)

**Halethorpe** – UMBC Shuttle “Halethorpe/Satel-lite Route”. Connection from Halethorpe MARC Station to UMBC Campus.  
[www.umbc.edu/transit/routes/](http://www.umbc.edu/transit/routes/)

MDOT MTA CityLink Yellow, service west to UMBC and north to downtown and midtown Baltimore, the Inner Harbor, and Mondawmin.  
[www.mta.maryland.gov](http://www.mta.maryland.gov)

**West Baltimore** – MDOT MTA CityLinks Pink, Orange, and Blue; LocalLinks 26 and 77; and Express BusLink 150.  
[www.mta.maryland.gov](http://www.mta.maryland.gov)

**Penn Station** – MDOT MTA CityLinks Green and Silver, LocalLinks 51 and 95, Express BusLink 103, and Light RailLink. Boltbus connection available on Maryland Ave.  
[www.mta.maryland.gov](http://www.mta.maryland.gov)

Charm City Circulator Purple Line, service from Penn Station to downtown Baltimore, with transfers available to other Charm City Circulator Routes.  
[www.charmcitycirculator.com](http://www.charmcitycirculator.com)

**Martin Airport** – MDOT MTA LocalLink 59 and Express BusLink 160, service east to Whispering Woods and west to various points along Eastern Avenue.  
[www.mta.maryland.gov](http://www.mta.maryland.gov)

**Aberdeen** – Harford County Transit Routes 1, 1A, 4, 6, 6A, 7, and 8, service to various points in Harford County from the Aberdeen train station.  
[www.harfordtransitlink.org](http://www.harfordtransitlink.org)

MDOT MTA Commuter Bus routes 420 and 425.  
[www.mta.maryland.gov](http://www.mta.maryland.gov)

**Perryville** – Cecil County Transit “Perryville Connection”, service from Elkton, MD along Route 40 to Perryville MARC Station.  
[www.ccgov.org/residents/transit-bus-schedules](http://www.ccgov.org/residents/transit-bus-schedules)

Have a backup plan to get to Union Station!

It’s the five words all MARC passengers dread to hear: “Delays on the Red Line.” The following Metrobus routes all serve Union Station and come from various points in the city; download the schedules at [www.wmata.com](http://www.wmata.com)

**96 – Woodley Park – Adams Morgan – U Street – Union Station**

**D6 – Dupont Circle – Farragut North and West (K Street) – Metro Center (E Street) – Judiciary Square – Union Station**

**X1 – Foggy Bottom – Federal Triangle – North Capitol and Massachusetts Avenue (1 block from Union Station)**

Remember: MARC Weekly or Monthly passes are good for complementary travel on all Washington Metrobuses.

In addition, the DC Circulator [www.dccirculator.com](http://www.dccirculator.com) provides three routes serving Union Station. Please note that MARC passes are not honored on the DC Circulator; the fare is \$1.00, exact change only.

**Amtrak will be conducting trackwork on the Penn Line between Odenton and Bowie State from March 12 until early Fall. In addition to schedule changes listed in this document, all trains may experience 5-10 minute delays.**

*We thank you in advance for your patience as Amtrak works to maintain their railroad tracks.*