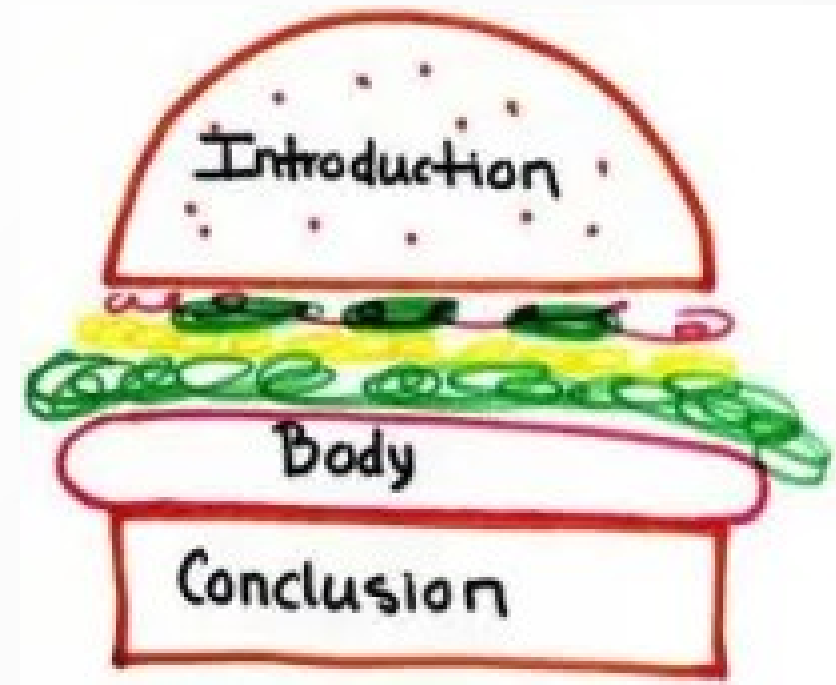


Oral Presentations

What are we going to talk about today?

- 1 Research.
- 2 The Structure of a presentation.
 - Introduction.
 - Body.
 - Conclusion.
- 3 How to deliver your presentation.





How to Research

- Summarise instead of copying.
- Write a bibliography.

When researching online

- Google is your friend!
- **website.gov** or **website.edu**
more trustworthy than website.com
- If you must use Wikipedia...



Tips For Wikipedia

- Use simple English Wikipedia.

<https://simple.wikipedia.org/>

- Find the sources on the bottom of the Wikipedia article!
- Eg:
https://simple.wikipedia.org/wiki/Alexander_the_Great

And Now To Introduce Part Two....

Introductions!

Lets have a look at mine!



Introductions!

- Introduce your topic.
- Set the rules (questions etc)
- Outline what you are going to talk about.
 - Main ideas.
 - Structure of Talk.




The Body!

- Discuss your main ideas
- Explain your points with clear language
- Use visual aids



Conclusion

- Remind audience of main points
- Thank audience for attention
- Invite them to ask questions




Delivery

Some tips to get you an
attentive audience!

Talking

- Practice, practice, practice.
- Check your notes, but don't just read from them.
- Look at your audience while speaking.
- Time and/or record yourself



Visual presentation

-
- Sed ut perspiciatis unde omnis iste natus error sit voluptatem accusantium doloremque laudantium, totam rem aperiam, eaque ipsa quae ab illo inventore veritatis et quasi architecto beatae vitae dicta sunt explicabo. Nemo enim ipsam voluptatem quia voluptas sit aspernatur aut odit aut fugit, sed quia consequuntur
- magni dolores eos qui ratione voluptatem sequi nesciunt. Neque porro quisquam est, qui dolorem ipsum quia dolor sit amet, consectetur, adipisci velit, sed quia non numquam eius modi tempora incidunt ut labore et dolore magnam aliquam quaerat voluptatem.
- Ut enim ad minima veniam, quis nostrum exercitationem ullam corporis suscipit laboriosam, nisi ut aliquid ex ea commodi
- consequatur? Quis autem vel eum iure reprehenderit qui in ea voluptate velit esse quam nihil molestiae consequatur, vel illum qui dolorem eum fugiat quo voluptas nulla pariatur

Making Your Slides

- Use short sentences (never long paragraphs).
- Utilise images to make your point (don't distort them)
- Have a title in each slide



In Conclusion...

- We learned about:
 - How to research your presentation
 - How it should be structured
 - How to present your slide

Questions?

Any Questions?

