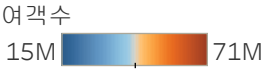
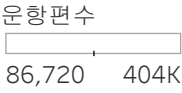

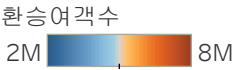


연간테이

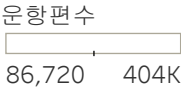

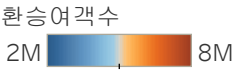
Year의..	여객수	환승여객수	운항편수
01	14,545,451	1,626,642	86,720
02	20,920,405	2,460,573	126,049
03	19,789,603	2,431,962	130,175
04	24,084,187	2,915,039	149,763
05	26,051,414	3,054,485	160,833
06	28,191,116	3,359,794	182,012
07	31,227,464	3,793,008	211,426
08	29,973,522	4,421,386	211,134
09	28,549,770	5,200,169	198,918
10	33,478,925	5,193,151	214,835
11	35,062,366	5,662,722	229,580
12	38,970,864	6,856,046	254,037
13	41,482,828	7,710,250	271,224
14	45,512,099	7,251,148	290,043
15	49,281,210	7,416,850	305,446
16	57,765,397	7,155,109	339,673
17	62,082,032	7,319,119	360,295
18	68,259,763	8,020,405	387,497
19	71,169,722	8,389,136	404,104



Year년별로 구분된 여객수,환승여객수,운항편수및화물 (톤)입니다. 색상이 여객수,환승여객수,운항편수및화물 (톤)을(를) 표시합니다. 마크에 레이블이 여객수,환승여객수,운항편수및화물 (톤)에 의해 지정되었습니다.

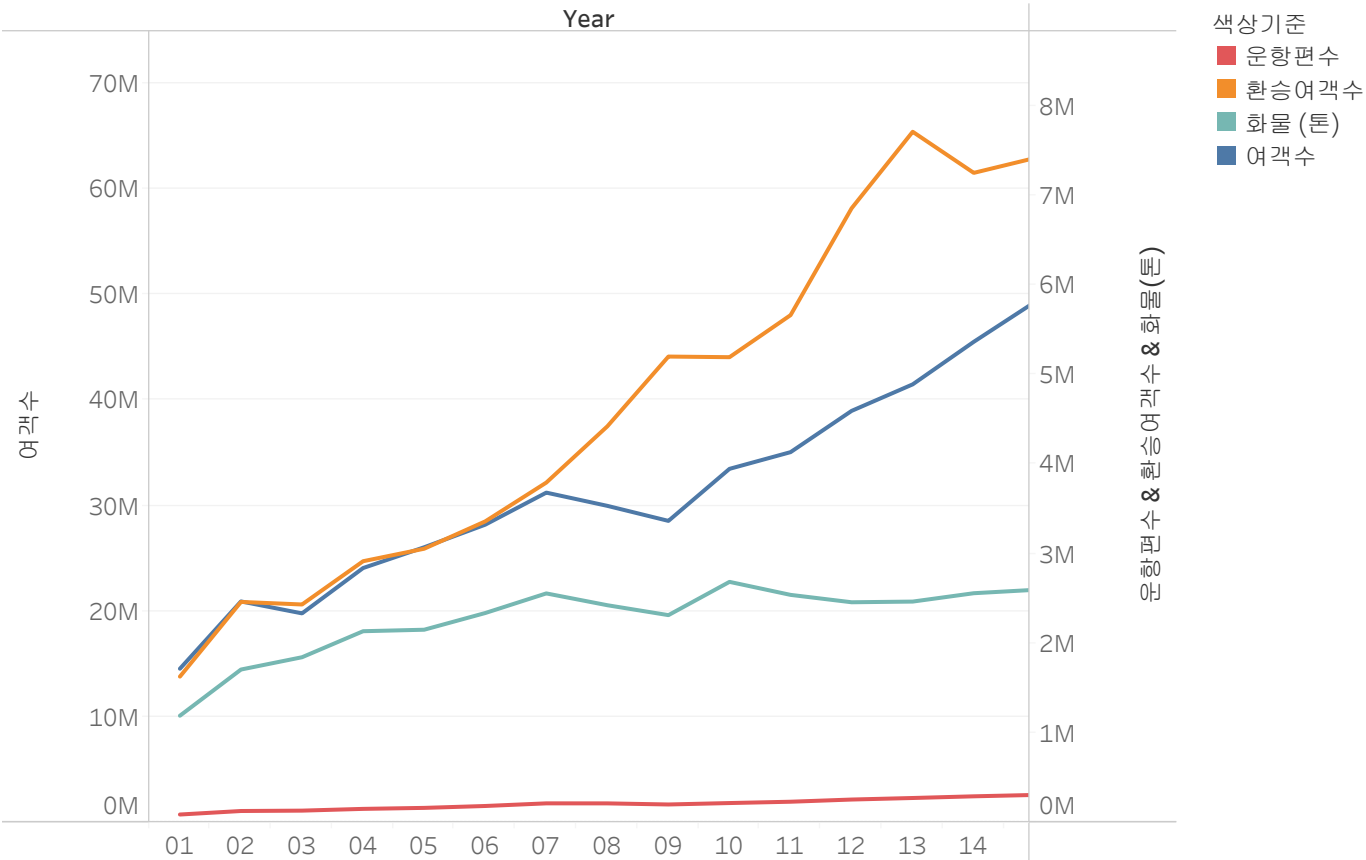
연간테이

Year	의.. 편수	화물 (톤)
01		1,189,789
02		1,705,552
03		1,842,992
04		2,133,459
05		2,150,139
06		2,336,572
07		2,555,580
08		2,423,658
09		2,313,001
10		2,684,499
11		2,539,222
12		2,456,723
13		2,464,385
14		2,557,682
15		2,595,677
16		2,714,341
17		2,921,691
18		2,952,123
19		2,764,369



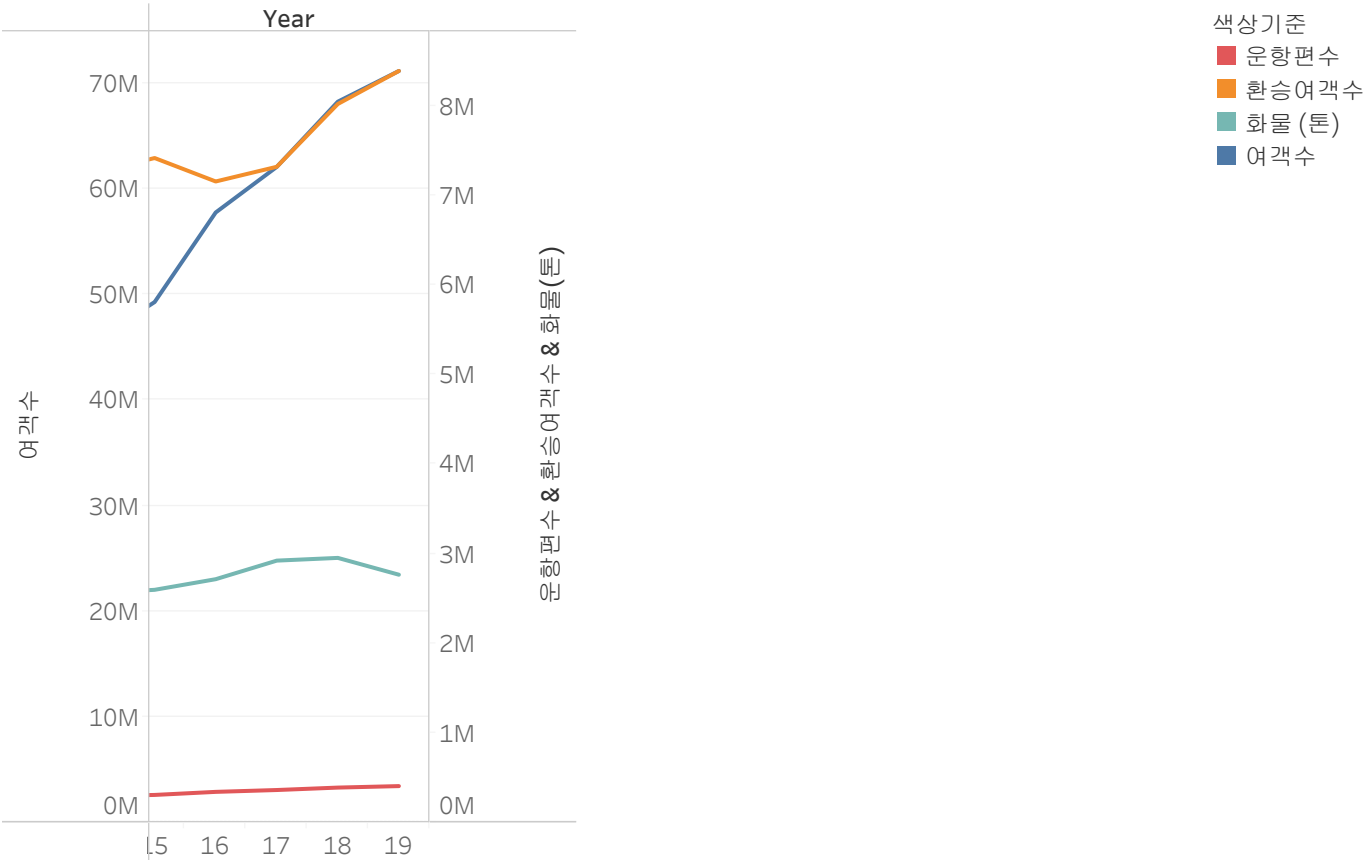
Year년별로 구분된 여객수,환승여객수,운행편수및화물 (톤)입니다. 색상이 여객수,환승여객수,운행편수및화물 (톤)을(를) 표시합니다. 마크에 레이블이 여객수,환승여객수,운행편수및화물 (톤)에 의해 지정되었습니다.

연간추이



Year년에 대한 여객수,여객수,운항편수,환승여객수및화물 (톤)의 추세입니다. 색상이 여객수,운항편수,환승여객수및화물 (톤)의 세부 정보를 표시합니다.

연간추이



Year년에 대한 여객수,여객수,운항편수,환승여객수및화물 (톤)의 추세입니다. 색상이 여객수,운항편수,환승여객수및화물 (톤)의 세부 정보를 표시합니다.

연간테이

Year의..	여객수	환승여객수	운항편수	화물 (톤)
01	14,545,451	1,626,642	86,720	1,189,789
02	20,920,405	2,460,573	126,049	1,705,552
03	19,789,603	2,431,962	130,175	1,842,992
04	24,084,187	2,915,039	149,763	2,133,459
05	26,051,414	3,054,485	160,833	2,150,139
06	28,191,116	3,359,794	182,012	2,336,572
07	31,227,464	3,793,008	211,426	2,555,580
08	29,973,522	4,421,386	211,134	2,423,658
09	28,549,770	5,200,169	198,918	2,313,001
10	33,478,925	5,193,151	214,835	2,684,499
11	35,062,366	5,662,722	229,580	2,539,222
12	38,970,864	6,856,046	254,037	2,456,723
13	41,482,828	7,710,250	271,224	2,464,385
14	45,512,099	7,251,148	290,043	2,557,682
15	49,281,210	7,416,850	305,446	2,595,677
16	57,765,397	7,155,109	339,673	2,714,341
17	62,082,032	7,319,119	360,295	2,921,691
18	68,259,763	8,020,405	387,497	2,952,123
19	71,169,722	8,389,136	404,104	2,764,369

연간추이

