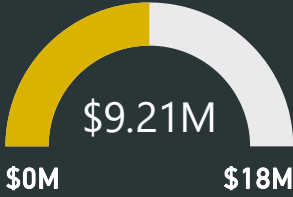




# FINANCIAL DASHBOARD

## Total Discounts



Gross Sales  
**\$128M**



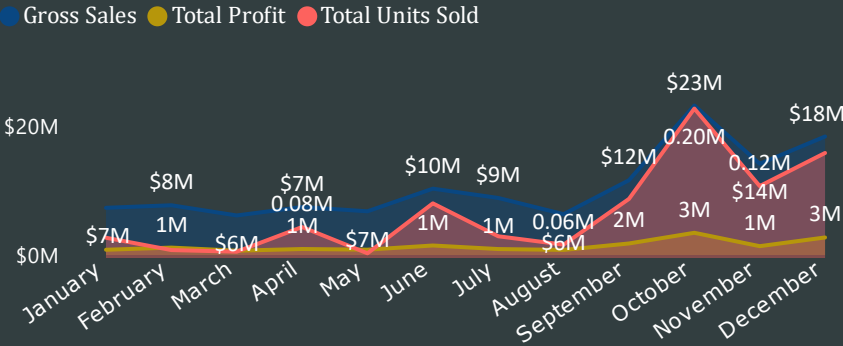
Total Manufacturing Price  
**\$67,534**



Total Units Sold  
**1,125,824**



## Gross Sales, Total Profit, and Total Units Sold



## Sales Volume

Paseo	Velo	Montana
338.24K	162.43K	154.20K
VTT	Amarilla	Carretera
168.79K	155.32K	146.85K

## Select Period

All

## Insights

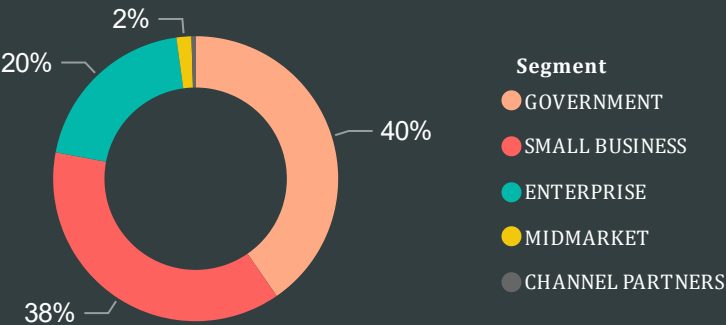
At \$23,142,112, October had the highest Gross Sales and was 277.89% higher than March, which had the lowest Gross Sales at \$6,124,026.

Gross Sales and Total Profit are positively correlated with each other.

October accounted for 18.09% of Gross Sales.

Across all 12 Months, Gross Sales ranged from \$6,124,026 to \$23,142,112, Total Profit ranged from \$669,866.87 to \$2,420,704.00, and Total Units

## Total COGS



## Sales Volume per Country/Region

Country CANADA FRANCE GERMANY MEXICO UNITED STATES OF A...

