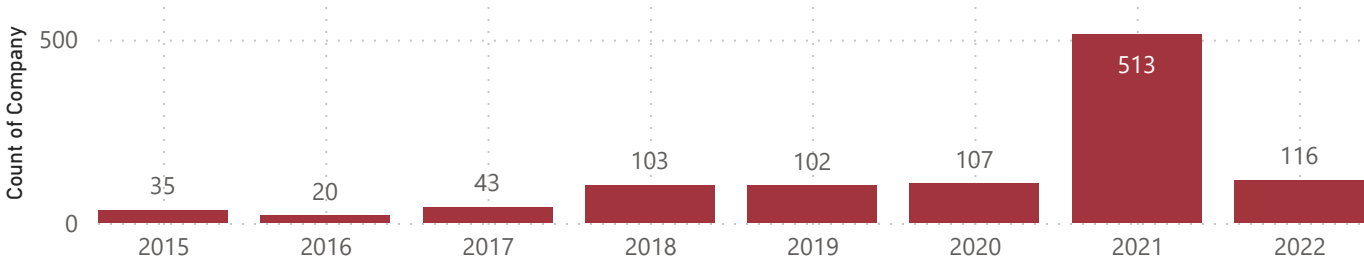


Maven Unicorn Challenge

Africa	Asia	Europe	North America	Oceania	South America
--------	------	--------	---------------	---------	---------------

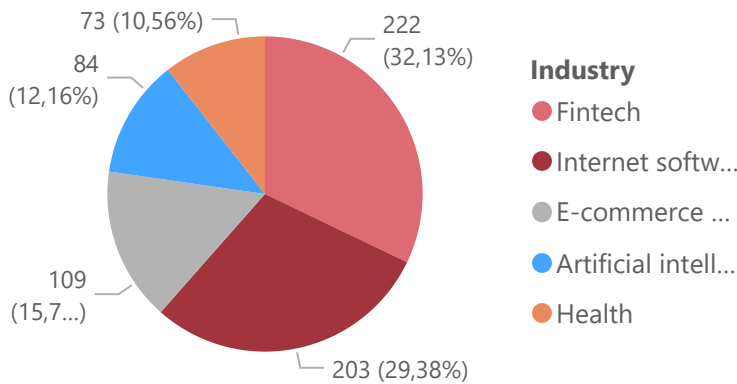
No. Joined By year



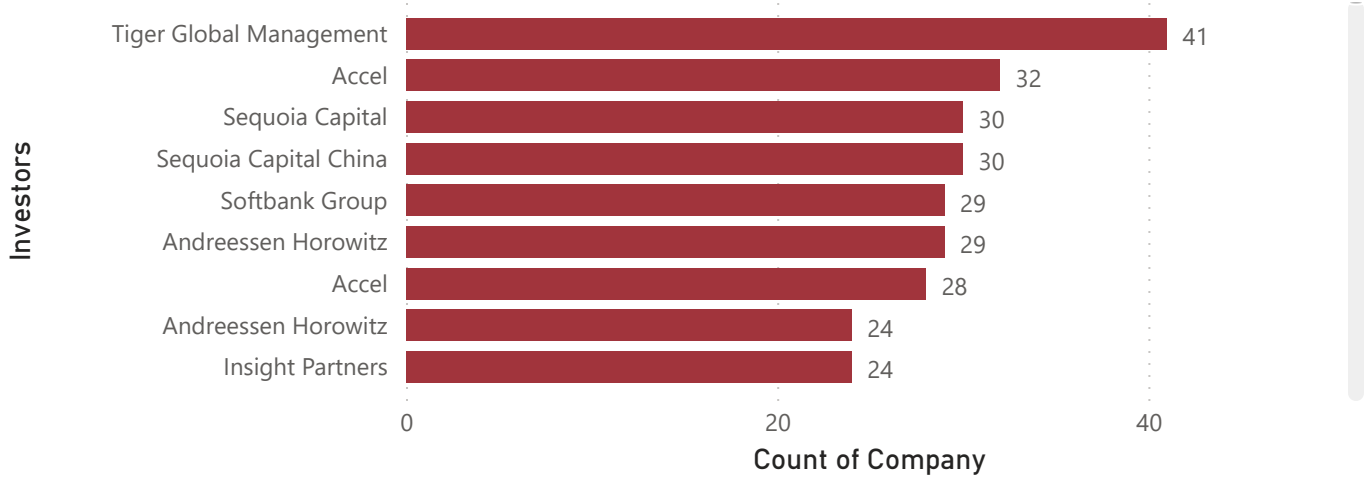
Top 10 Valuation of Funding Ratio

Company	Valuation Funding Ratio
Zapier	400.000,00 %
Dunamu	12.676,06 %
Workhuman	11.111,11 %
CFG	10.526,32 %
Manner	10.000,00 %
DJI Innovations	7.619,05 %
GalaxySpace	7.142,86 %
Canva	6.993,01 %
Il Makiage	6.896,55 %
Revolution Precrafted	6.666,67 %
Total	8.165,68 %

No. Company by Industry



No. Company by Investors



Continent	No. of Companies	Funding (\$M)	Valuation (\$M)	ROI
North America	581	293.085,00	\$ 2.019.000	688,88 %
Asia	307	194.041,00	\$ 1.064.000	548,34 %
Europe	141	87.536,00	\$ 498.000	568,91 %
South America	21	13.133,00	\$ 48.000	365,49 %
Oceania	8	2.708,00	\$ 56.000	2.067,95 %
Africa	3	1.317,00	\$ 5.000	379,65 %
Total	1061	591.820,00	\$ 3.690.000	623,50 %

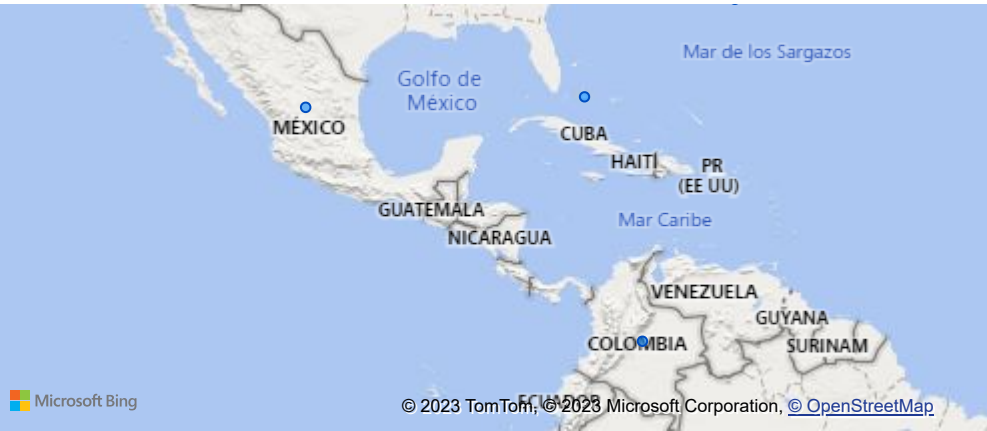
Avg. Years to Join

6,90

No. of Companies

3027

No. Company by Country



Visualize data on all private companies worth at least \$1B to illustrate the current landscape of unicorn companies around the globe.