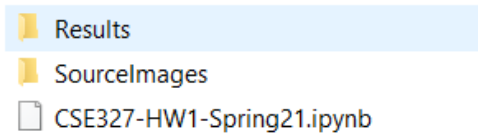


# CSE327 HW1 Spring21

## README

**Step 0:** Find and read the Readme.pdf ✓

**Step 1:** This is what you expect to see in the zip file.



**Step 2:** Unzip the file and upload the whole folder to Google Drive with your Stony Brook


My Drive > CSE327 > CSE327-HW1-Spring21 ▾

### Folders

Results

SourceImages

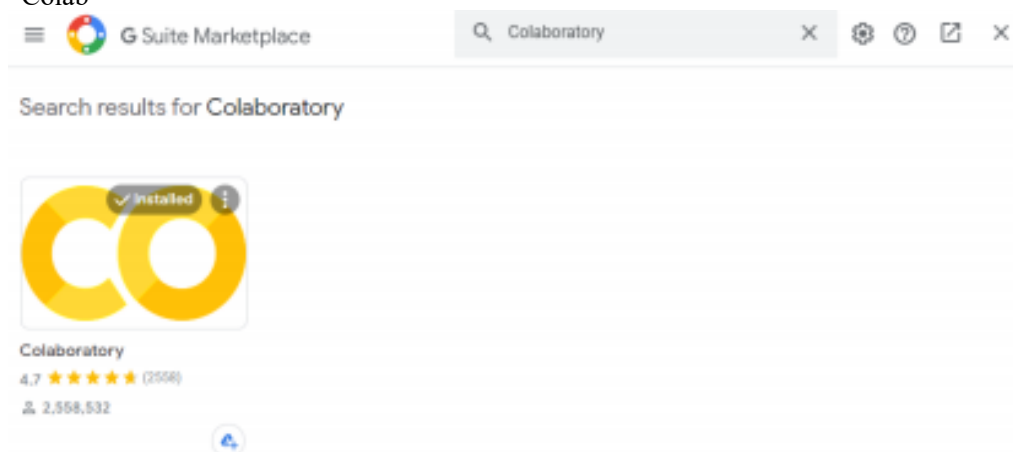
### Files



account.

**Step 3:** Double click CSE327-HW1-Spring21.ipynb and select click “Open with Google Colaboratory”.

If you can't find Open with Google Colab, click + Connect more apps and search with keyword “Colab”



**Step 4:** Follow the instructions in the \*.ipynb file.

If you don't want to work on Colab, you can install Jupyter Notebook to run the \*.ipynb

file. For any questions, post them on Piazza or send an email to

[qiaomu.miao@stonybrook.edu](mailto:qiaomu.miao@stonybrook.edu)

Thank you.