






REVENUE



# FINANCIAL REPORT

THIS DASHBOARD SHOWS THE PERFORMANCE OF ENDEN VENTURES FINANCIALLY

SALES REP

All

YEAR

All

COLOR

All

TOTAL COUNT OF UNITS SOLD



9.97K

SUM OF REVENUE



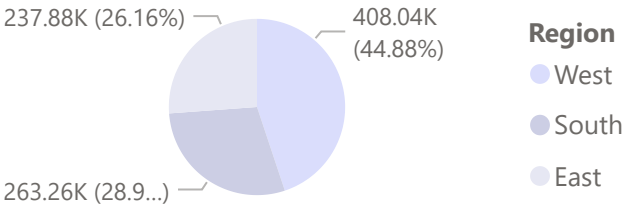
909.17K

SUM OF UNITS SOLD

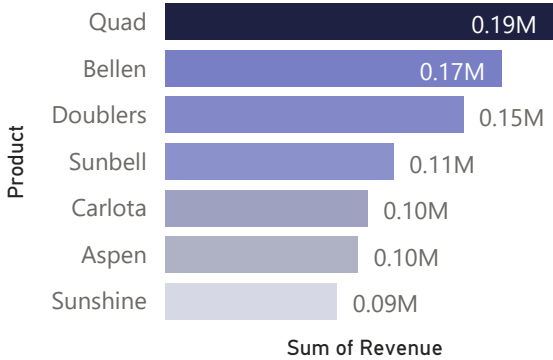


34K

REVENUE BY REGION



SUM OF REVENUE BY PRODUCTS



SALES TREND REPORT

