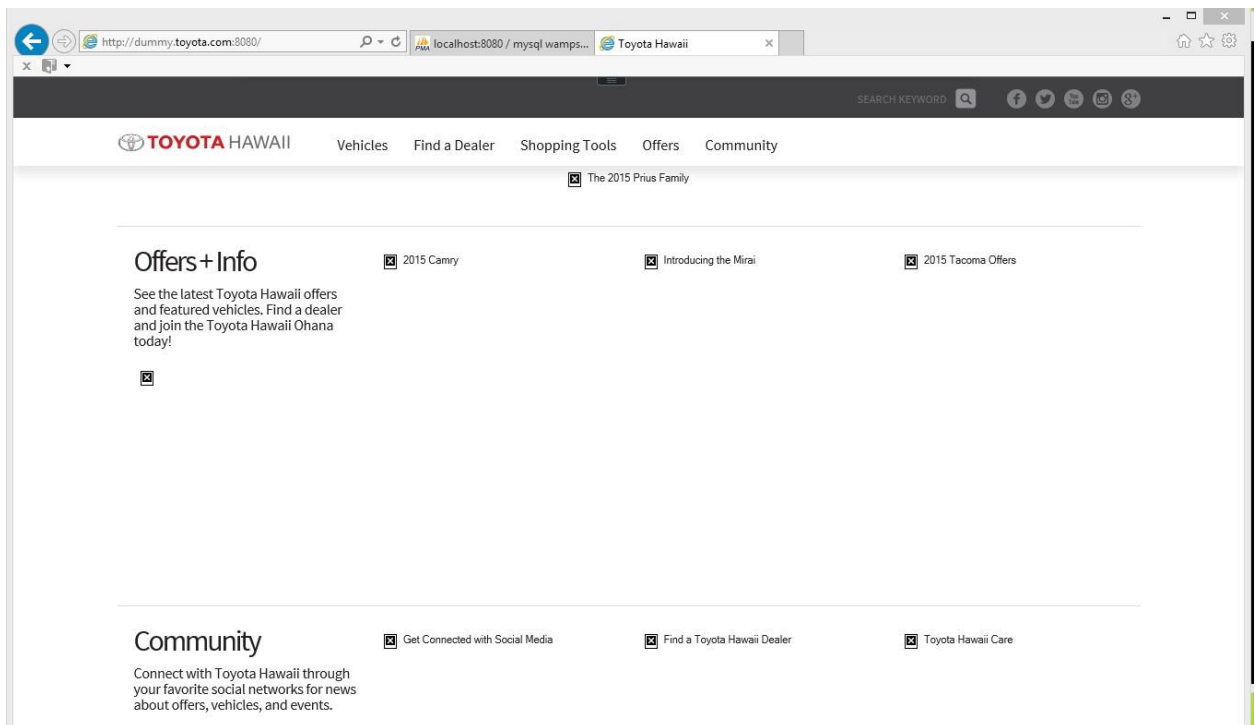
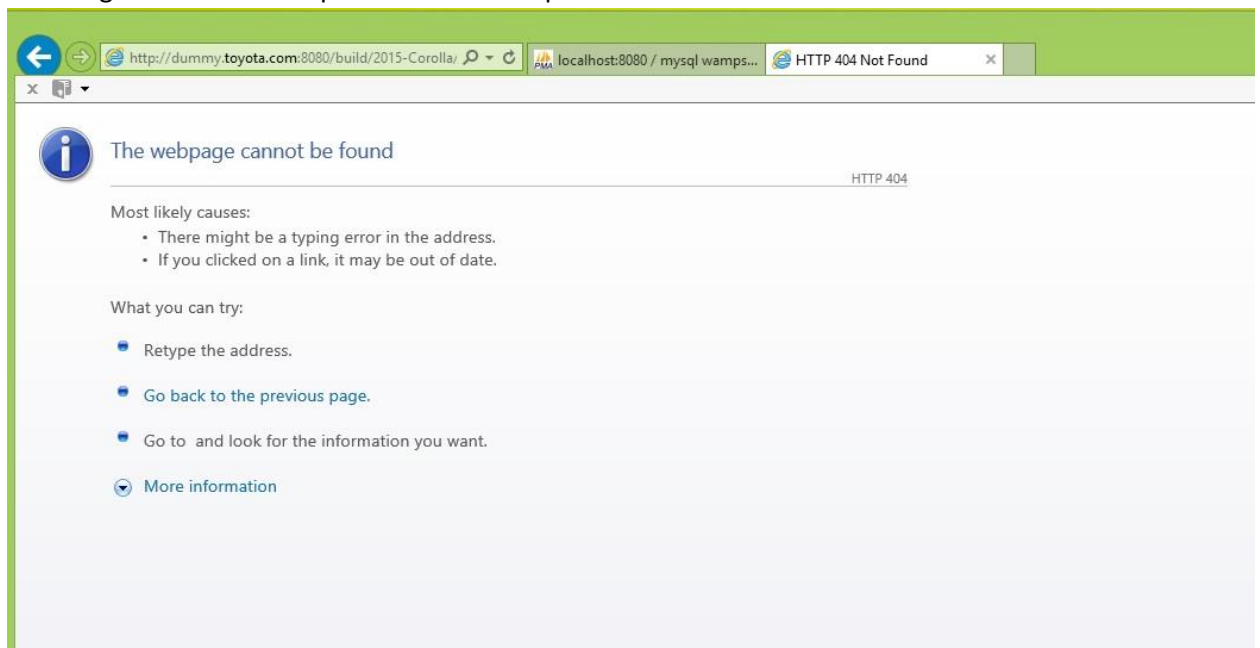


Hi, I have 2 problems on drupal “Toyota-hawaii” project

(1) All the images are not displayed when I go to the home page:



(2) When I go to Vehicles → “pick a car for example 2015 Corolla” → Build



So, something is wrong. But the following pages I will explain what I did to setup the project:

(1) I made sure my virtual hosts were working by doing the following:

(1A) Inside file C:\Windows\System32\drivers\etc\hosts, I added

```
127.0.0.1    localhost
127.0.0.1    dummy.cheeseburger.com
127.0.0.1    dummy.hotdog.com
127.0.0.1    dummy.chicken.com
127.0.0.1    dummy.toyota.com
```

(1B) Inside file C:\wamp\bin\apache\apache2.4.9\conf\httpd.conf
This is some of the settings:

```
# DocumentRoot: The directory out of which you will serve your
# documents. By default, all requests are taken from this directory, but
# symbolic links and aliases may be used to point to other locations.
#
DocumentRoot "c:/wamp/www/"

# Listen: Allows you to bind Apache to specific IP addresses and/or
# ports, instead of the default. See also the <VirtualHost>
# directive.
#
# Change this to Listen on specific IP addresses as shown below to
# prevent Apache from glomming onto all bound IP addresses.
#
#Listen 12.34.56.78:80
Listen 0.0.0.0:8080
Listen [::0]:8080

# Virtual hosts
Include conf/extra/httpd-vhosts.conf
```

(1C) Inside file C:\wamp\bin\apache\apache2.4.9\conf\extra\httpd-vhosts.conf
This is what my file looks like:

```
<VirtualHost *:8080>
    ServerAdmin webmaster@dummy-host.example.com
    DocumentRoot "C:\wamp\www\AAAAA"
    ServerName dummy.cheeseburger.com
    ErrorLog "logs/dummy.cheeseburger.com-error.log"
    CustomLog "logs/dummy.cheeseburger.com-access.log" common
</VirtualHost>

<VirtualHost *:8080>
```

```
ServerAdmin webmaster@dummy-host2.example.com
DocumentRoot "C:\wamp\www\BBBBB"
ServerName dummy.hotdog.com
ErrorLog "logs/dummy.hotdog.com-error.log"
CustomLog "logs/dummy.hotdog.com-access.log" common
</VirtualHost>
```

```
<VirtualHost *:8080>
ServerAdmin webmaster@dummy-host3.example.com
DocumentRoot "C:\wamp\www\CCCCC"
ServerName dummy.chicken.com
ErrorLog "logs/dummy.chicken.com-error.log"
CustomLog "logs/dummy.chicken.com-access.log" common
</VirtualHost>
```

```
<VirtualHost *:8080>
ServerAdmin webmaster@dummy-host4.example.com
DocumentRoot "C:\wamp\www"
ServerName dummy.toyota.com
ErrorLog "logs/dummy.toyota.com-error.log"
CustomLog "logs/dummy.toyota.com-access.log" common
</VirtualHost>
```

(1D) I made a new folder C:\wamp\www\AAAAA
And put inside it a new file called index.php which looks like this:

```
<!DOCTYPE html>
<html>
<body>
<?php
echo "A";
echo "A";
echo "A";
echo "A";
echo "A";
?>
</body>
</html>
```

(1E) I made a new folder C:\wamp\www\BBBBB
And put inside it a new file called index.php which looks like this:

```
<!DOCTYPE html>
<html>
<body>
<?php
```

```
echo "B";  
echo "B";  
echo "B";  
echo "B";  
echo "B";  
?>  
</body>  
</html>
```

(1F) I made a new folder C:\wamp\www\CCCCC
And put inside it a new file called index.php which looks like this:

```
<!DOCTYPE html>  
<html>  
<body>  
<?php  
echo "C";  
echo "C";  
echo "C";  
echo "C";  
echo "C";  
?>  
</body>  
</html>
```

(1G) I cleared my internet explorer cache.
I did ipconfig /flushdns



```
C:\WINDOWS\system32>ipconfig /flushdns  
Windows IP Configuration  
Successfully flushed the DNS Resolver Cache.  
C:\WINDOWS\system32>
```

And then I did a “Restart All Services” on my WAMP Server

So now when I use my web-browser and go to

<http://dummy.cheeseburger.com:8080>

or

<http://dummy.hotdog.com:8080>

or

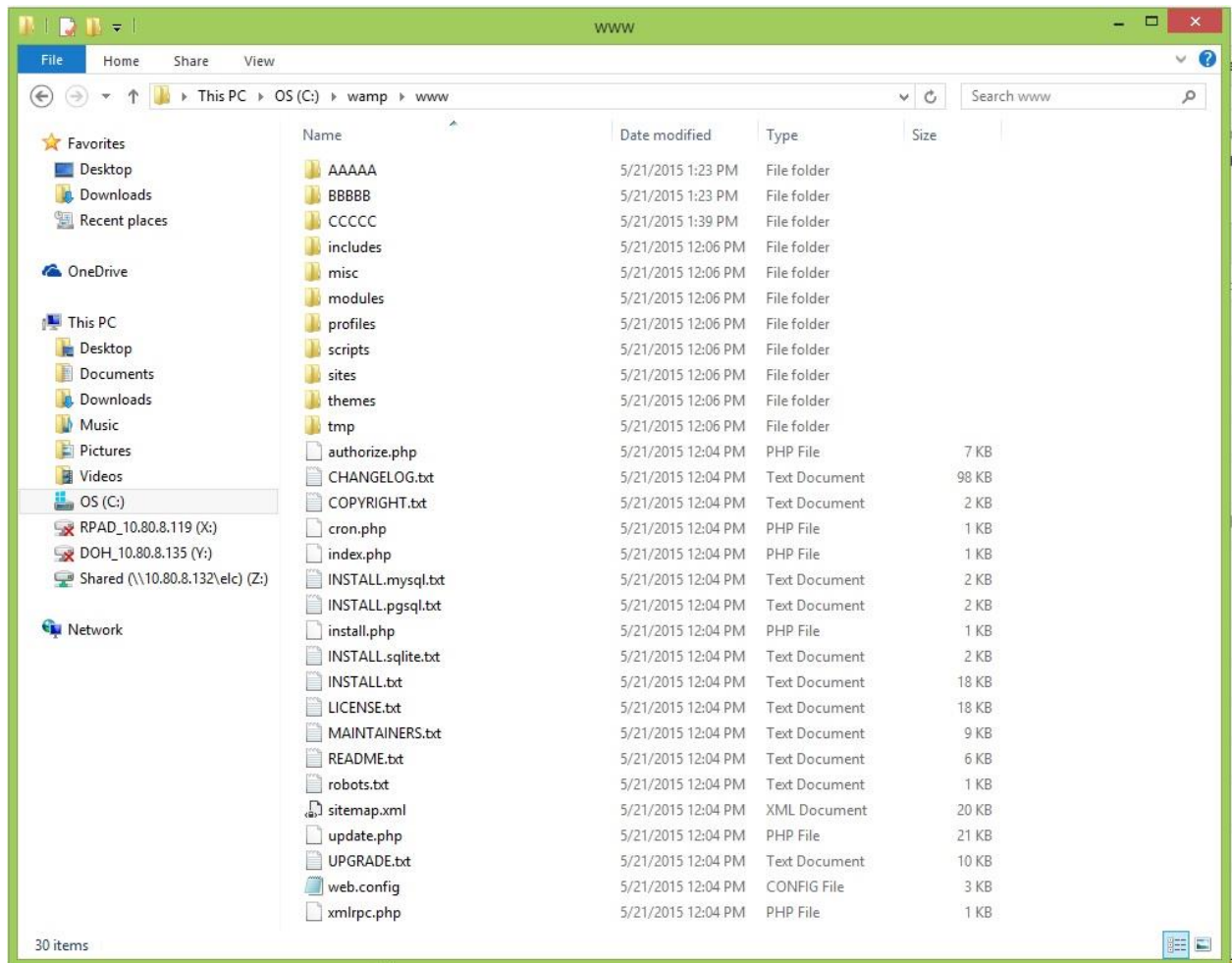
<http://dummy.chicken.com:8080>

I proved to myself that I successfully setup virtual hosts on my machine for Apache,
Because I get the following in internet-explorer web-browser:



Ok so in the next pages, I get the code from github.

- (2) Ok, so then I went to github and got the latest code from <https://github.com/RevaComm/toyota-hawaii> and made sure all the code was inside C:\wamp\www

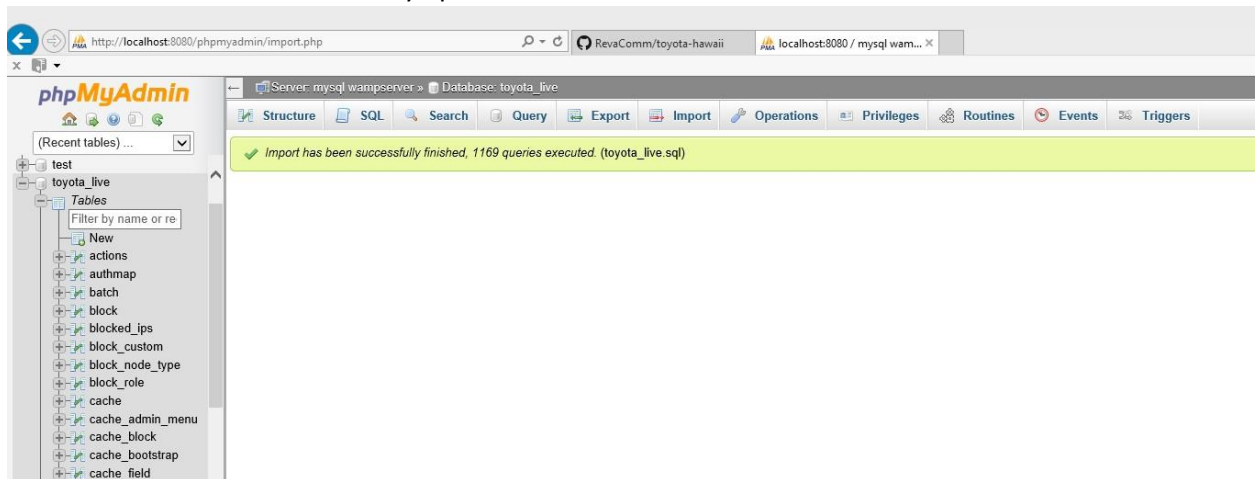


(3) I went to my WAMP MySql using phpMyAdmin and created a user called reva01sa
And granted reva01sa all Global privileges and power.

And then I created a new database called
toyota_live

And then I unzipped the email file attachment I got from Luke on May18,2015 and then
imported into database toyota_live with the script called
toyota_live.sql

And the database was successfully updated:



(4) I copied the file

C:\wamp\www\sites\default\default.settings.php

To

C:\wamp\www\sites\default\settings.php

And then inside settings.php I made the following settings:

```
$databases = array (  
    'default' =>  
    array (  
        'default' =>  
        array (  
            'database' => 'toyota_live',  
            'username' => 'reva01sa',  
            'password' => 'abc',  
            'host' => 'devtwo',  
            'port' => '3306',  
            'driver' => 'mysql',  
            'prefix' => '',  
        ),  
    ),  
);
```

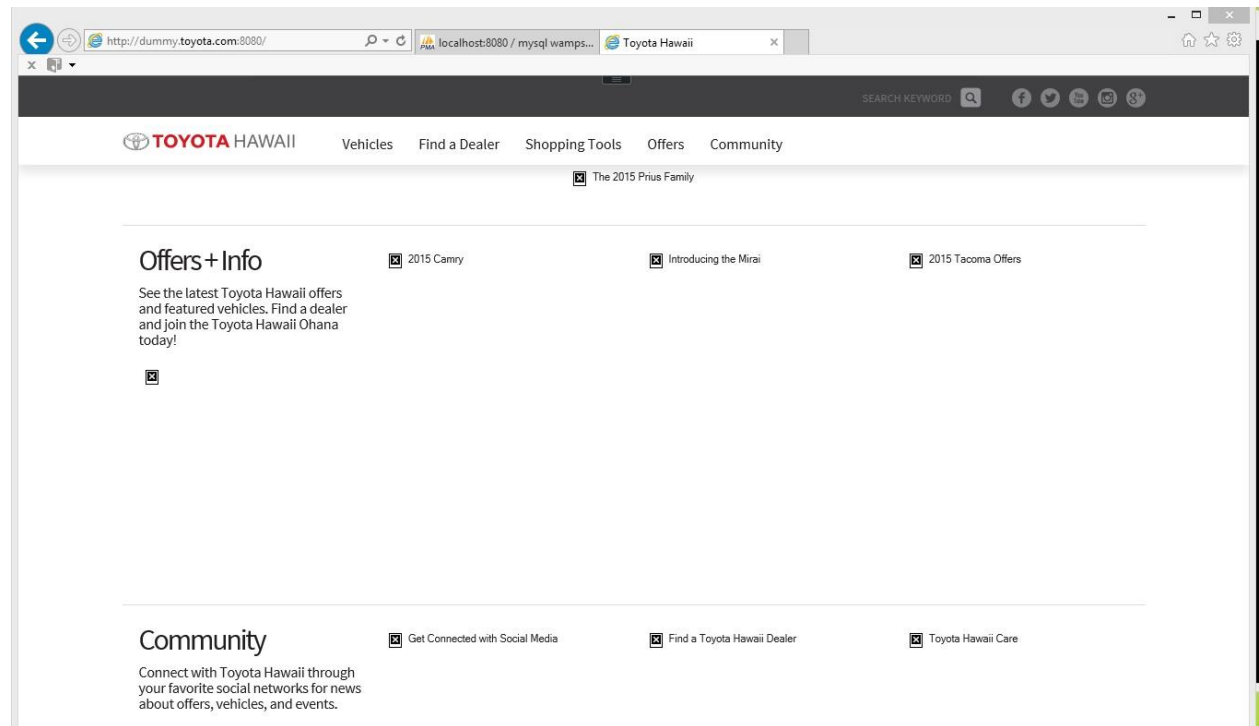
```
$base_url = 'http://dummy.toyota.com:8080'; // NO trailing slash!
```


Ok so now I did a

- (1) Ipconfig /flushdns
- (2) Cleared my internet explorer cache again
- (3) And restarted all of my WAMP services again

Just to be on the safe side because I can get a little too paranoid

But when I go to <http://dummy.toyota.com:8080> I do not get all the images:



And when I go to click on Vehicles→Camry 2015→Build I get page not found:

