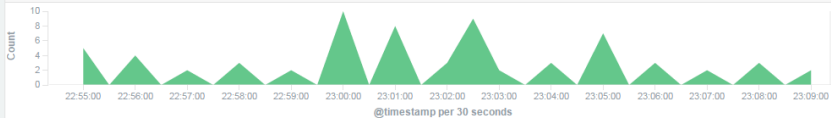


Rsyslog



## Events Timeline



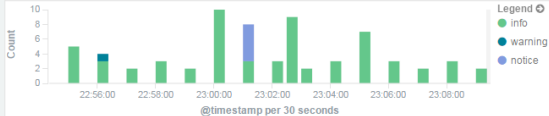
## All Events



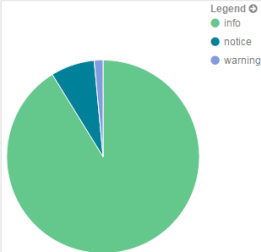
68

Count

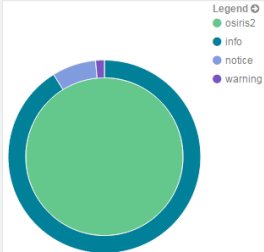
## Events Histogram Per Severity



## Top 10 Severities



## Top 15 hosts



## Events Histogram Per Facility

