



Search or jump to...



Pull requests


Issues

Marketplace

Explore



Click the
Repositories tab.



😊 Set status

dennislavvisualizations

Edit profile

🕒 Joined 23 days ago

ProTip! Updating your profile with your name, location, and a profile picture helps other GitHub users get to know you.

Edit profile



Overview

Repositories 1

Projects 0

Packages 0

Stars 0

Followers 0

Following 0

Popular repositories

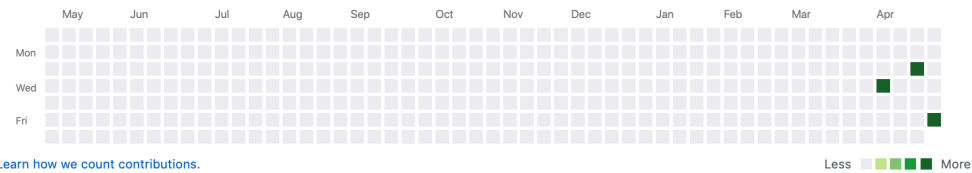
Customize your pins

[codemin1_control_exclusions_F_pre_2019-11-04_cov_min_case_25](#)

● HTML

3 contributions in the last year

Contribution settings ▾



Contribution activity

2020

May 1, 2020



Created their first repository

May 1





Search or jump to...



Pull requests


Issues

Marketplace

Explore



Create a new repository.



Set status

dennislavvisualizations

Edit profile

Joined 23 days ago

ProTip! Updating your profile with your name, location, and a profile picture helps other GitHub users get to know you.

Edit profile



Overview

Repositories 1

Projects 0

Packages 0

Stars 0

Followers 0

Following 0

Find a repository...

Type: All

Language: All

New

codemin1_control_exclusions_F_pre_2019-11-04_cov_min_case_25

Star

HTML Updated 10 hours ago

© 2020 GitHub, Inc.

Terms

Privacy

Security

Status

Help



Contact GitHub

Pricing

API

Training

Blog

About



Search or jump to...



[Pull requests](#) [Issues](#) [Marketplace](#) [Explore](#)



Create a new repository

A repository contains all project files, including the revision history. Already have a project repository elsewhere? [Import a repository](#).

Owner

dennislabvisualizations ▾

Repository name *

codemin1_control_exclusions_F_f ✓

1

Name the repository after the dataset used to produce the visualization.

Great repository names are short and memorable. Need inspiration? How about [expert-meme?](#)

Description (optional)

☒ **Public**
Anyone can see this repository. You choose who can commit.

2

☐ **Private**
You choose who can see and commit to this repository.

Skip this step if you're importing an existing repository.

☐ **Initialize this repository with a README**
This will let you immediately clone the repository to your computer.

Add .gitignore: **None** ▾

Add a license: **None** ▾

Create repository

3



Upload the visualization html file.

dennislabvisualizations /
codemin1_control_exclusions_F_pre180_2019-11-04_cov_min_case_25_female

Unwatch 1 Star 0 Fork 0

<> Code Issues 0 Pull requests 0 Actions Projects 0 Wiki Security 0 Insights Settings

Choose the visualization html file. Make sure to rename the file to "index.html", or the hosting will not work.

Quick setup — if you've done this kind of thing before

Set up in Desktop or HTTPS SSH `https://github.com/dennislabvisualizations/codemin1_control_exclusions_F_pre180_2019-11-04_cov_min_case_25_female`

Get started by [creating a new file](#) or [uploading an existing file](#). We recommend every repository include a [README](#), [LICENSE](#), and [.gitignore](#).

If the repository is empty, this option will be available. If it isn't empty, see next page.

...or create a new repository on the command line

```
echo "# codemin1_control_exclusions_F_pre180_2019-11-04_cov_min_case_25_female" >> README.md
git init
git add README.md
git commit -m "first commit"
git remote add origin https://github.com/dennislabvisualizations/codemin1_control_exclusions_F_pre180_2019-11-04_cov_min_case_25_female
git push -u origin master
```

...or push an existing repository from the command line

```
git remote add origin https://github.com/dennislabvisualizations/codemin1_control_exclusions_F_pre180_2019-11-04_cov_min_case_25_female
git push -u origin master
```

...or import code from another repository

You can initialize this repository with code from a Subversion, Mercurial, or TFS project.

Import code

dennislavvisualizations /
codemin1_control_exclusions_F_pre180_2019-11-
04_cov_min_case_25_female

Unwatch 1 Star 0 Fork 0

<> Code Issues 0 Pull requests 0 Actions Projects 0 Wiki Security 0 Insights Settings

No description, website, or topics provided.

[Manage topics](#)

If the repository wasn't empty, use this button to upload the index.html file.

Edit

1 commit 1 branch 0 packages 0 releases 1 contributor

Branch: master

New pull request

Create new file

Upload files

Find file

Clone or download

dennislavvisualizations Add files via upload

Latest commit 6ab26d8 now

index.html

Add files via upload

now

Help people interested in this repository understand your project by adding a README.

Add a README



dennislavvisualizations /
codemin1_control_exclusions_F_pre180_2019-11-04_cov_min_case_25_female

Unwatch 1 Star 0 Fork 0

<> Code Issues 0 Pull requests 0 Actions Projects 0 Wiki Security 0 Insights Settings

codemin1_control_exclusions_F_pre180_2019-11-04_cov_min_case_25_female /



Drag additional files here to add them to your repository
Or [choose your files](#)

index.html



Commit changes

Add files via upload

Add an optional extended description...

This saves the changes made to the repository (adding a file).

Commit changes

Cancel



Search or jump to...



Pull requests

Issues

Marketplace

Explore



dennislabvisualizations /

codemin1_control_exclusions_F_pre180_2019-11-04_cov_min_case_25_female

Unwatch

1

Star

0

Fork

0

The index.html file should be uploaded, and the branch should be set to "master". Go to the settings for this repository.

Code

Issues 0

Pull requests 0

Actions

Projects 0

Wiki

Security 0

Insights

Settings

No description, website, or topics provided.

Edit

Manage topics

1 commit

1 branch

0 packages

0 releases

1 contributor

Branch: master

New pull request

Create new file

Upload files

Find file

Clone or download



dennislabvisualizations Add files via upload

Latest commit 6ab26d8 2 minutes ago

index.html

Add files via upload

2 minutes ago

Help people interested in this repository understand your project by adding a README.

Add a README

© 2020 GitHub, Inc. [Terms](#) [Privacy](#) [Security](#) [Status](#) [Help](#)



[Contact GitHub](#) [Pricing](#) [API](#) [Training](#) [Blog](#) [About](#)

Scroll down to the GitHub Pages Section of the settings. In the Source dropdown select "master branch".

After pull requests are merged, you can have head branches deleted automatically.

- ☐ **Automatically delete head branches**
Deleted branches will still be able to be restored.

GitHub Pages

GitHub Pages is designed to host your personal, organization, or project pages from a GitHub repository. [Learn more.](#)

Source

GitHub Pages is currently disabled. Select a source below to enable GitHub Pages for this repository. [Learn more.](#)

None ▾

Select source

master branch
Use the master branch for GitHub Pages.

master branch /docs folder
Use only the /docs folder for GitHub Pages.

✓ **None**
Disable GitHub Pages.

all theme using the master branch. [Learn more.](#)

Make this repository private

Hide this repository from the public.

Make private

Transfer ownership

Transfer this repository to another user or to an organization where you have the ability to create repositories.

Transfer

Archive this repository

Mark this repository as archived and read-only.

Archive this repository

Delete this repository

Once you delete a repository, there is no going back. Please be certain.

Delete this repository

Add all commits from the head branch onto the base branch individually.

After pull requests are merged, you can have head branches deleted automatically.

- ☐ **Automatically delete head branches**
Deleted branches will still be able to be restored.

Now following this link
returns the visualization.

GitHub Pages

GitHub Pages is designed to host your personal, organization, or project pages from a GitHub repository.

Your site is ready to be published at
https://dennislabvisualizations.github.io/codemin1_control_exclusions_F_pre180_2019-11-04_cov_min_case_25_female/.

Source

Your GitHub Pages site is currently being built from the master branch. [Learn more.](#)

master branch ▾

Theme Chooser

Select a theme to publish your site with a Jekyll theme. [Learn more.](#)

Choose a theme

Custom domain

Custom domains allow you to serve your site from a domain other than dennislabvisualizations.github.io. [Learn more.](#)

Save

☒ Enforce HTTPS

— Required for your site because you are using the default domain (dennislabvisualizations.github.io)

HTTPS provides a layer of encryption that prevents others from snooping on or tampering with traffic to your site. When HTTPS is enforced, your site will only be served over HTTPS. [Learn more.](#)