

D

C

B

A

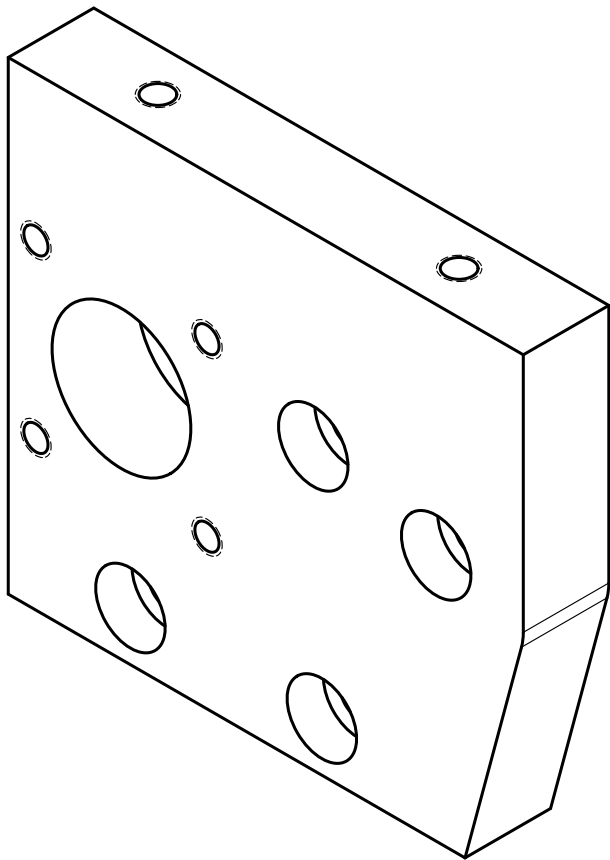
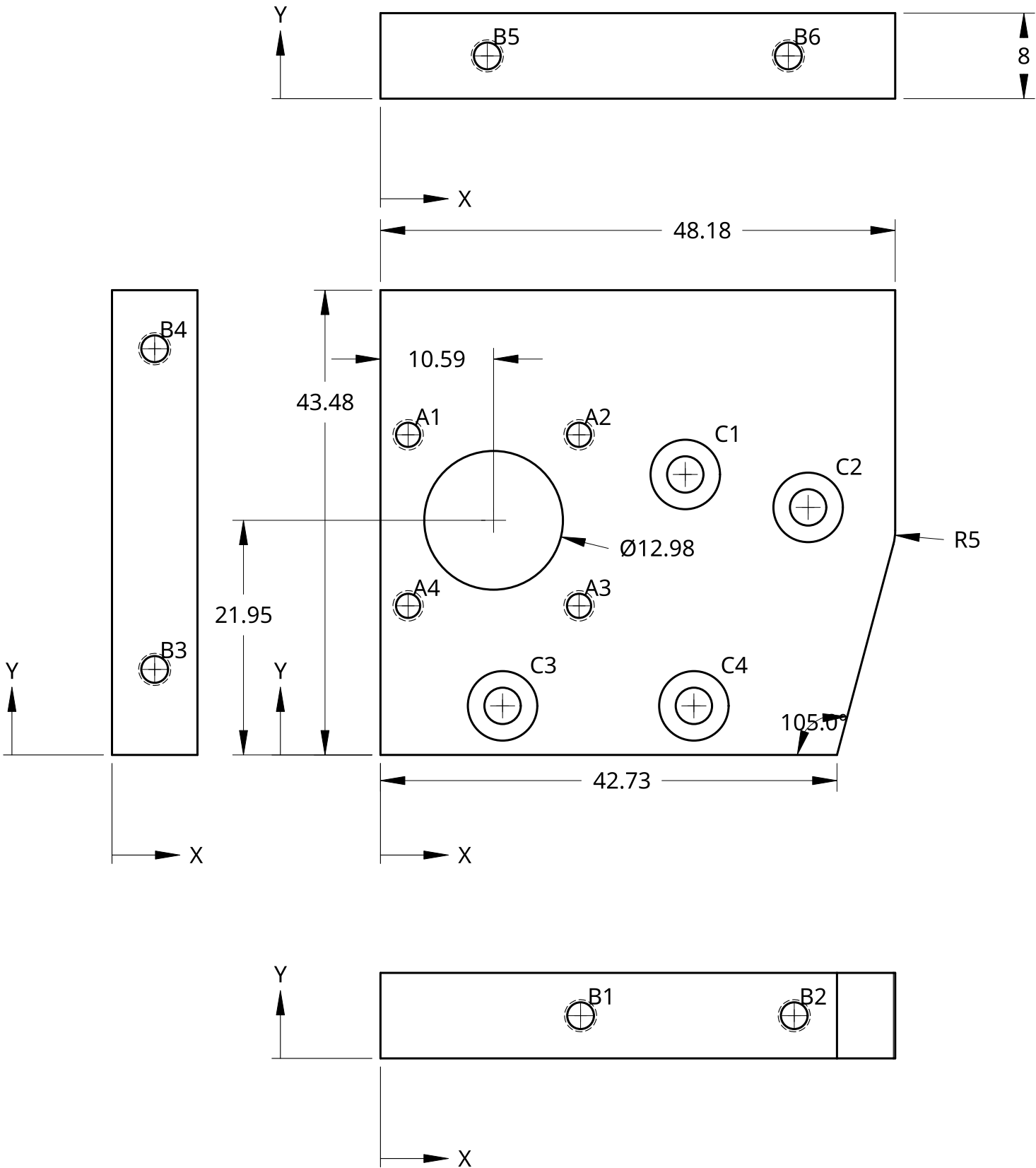
D



C

B

A

TAG	X LOC	Y LOC	SIZE	QTY
A1	2.59	29.95	Ø2.26 THRU #4-40 ∇10	4
A2	18.59	29.95		
A3	18.59	13.95		
A4	2.59	13.95		
B1	18.73	4.00	Ø2.5 ∇7.5 M3x0.50 ∇6	6
B2	38.73	4.00		
B3	4.00	8.00		
B4	4.00	38.00		
B5	10.00	4.00		
B6	38.18	4.00		
C1	28.53	26.24	Ø3.4 THRU └┐Ø6.5 ∇3.4	4
C2	40.03	23.16		
C3	11.43	4.59		
C4	29.34	4.59		



UNLESS OTHERWISE SPECIFIED, DIMENSIONS ARE IN MILLIMETERS ANGULAR = ± ° SURFACE FINISH 	DRAWN	BENJAMIN	03/25/2022	TITLE		
	CHECKED					
	APPROVED					
	DO NOT SCALE DRAWING					
BREAK ALL SHARP EDGES AND REMOVE BURRS				SIZE C DWG NO.		
THIRD ANGLE PROJECTION 	MATERIAL		FINISH		SHEET 1 of 1	
					SCALE 2:1	WEIGHT
						REV.