

Credit Card Customer Report

Q4

Q3

Q2

Q1

Week_Start_Date

All

Revenue

55M

Total Interest

8M

Income

576M

CSS

3.2

M

30M

F

25M

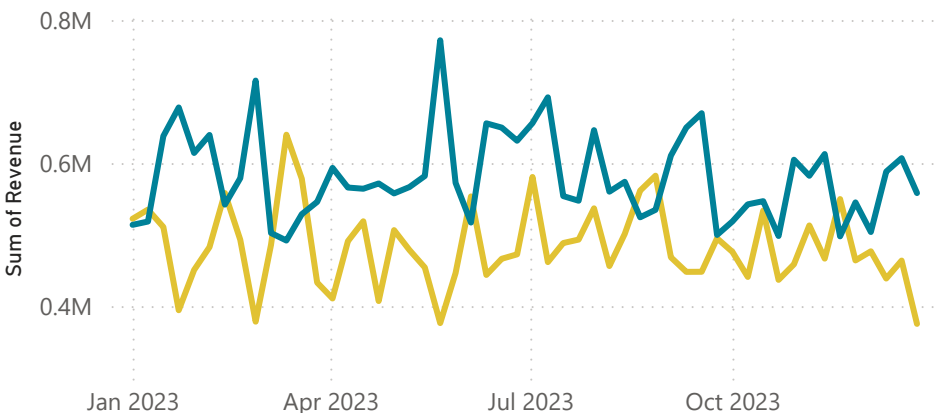
Silver

Blue

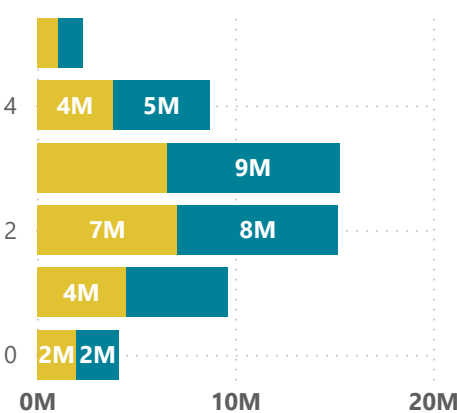
Gold

Platinum

Revenue by week

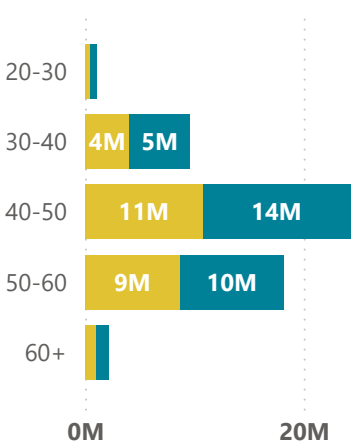


Revenue by Dependent

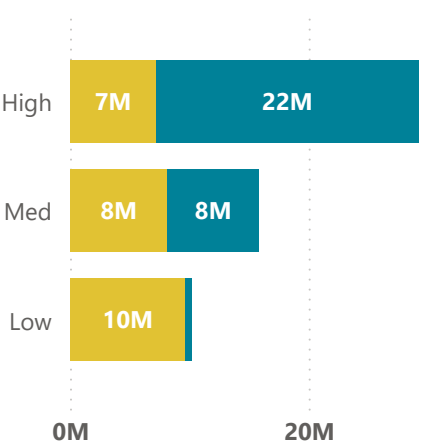


Customer_Job	Sum of Revenue	Sum of Income	Sum of Interest_Earned
Blue-collar	69,04,278.57	72262158	9,52,800.57
Businessman	1,73,87,832.31	186959919	25,39,390.31
Govt	81,11,701.37	88773989	11,60,016.37
Retirees	45,35,184.24	48675030	6,30,359.24
Selfemployed	82,61,757.81	75313288	11,19,741.81
White-collar	1,01,14,655.93	103930055	14,41,073.93
Total	5,53,15,410.23	575914439	78,43,382.23

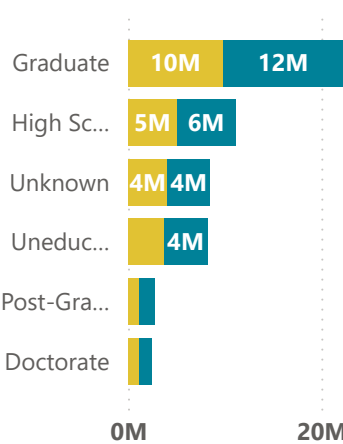
Revenue by Age Group



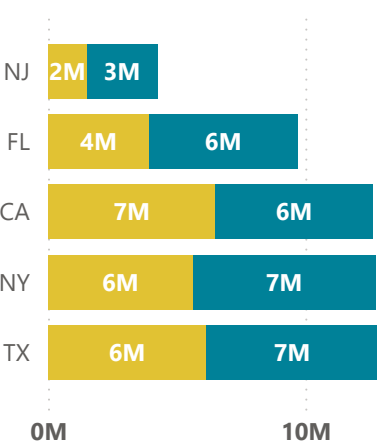
Revenue by Income group type



Revenue by Education Level



Top 5 States



Revenue by Education Level

