

Credit Card Transaction Report

Revenue
56.5M

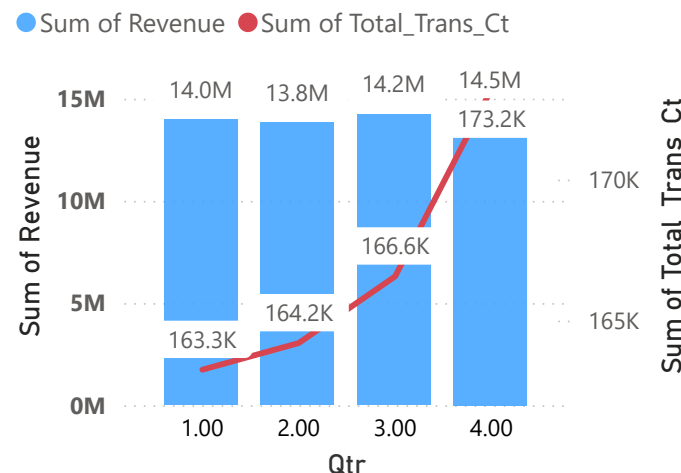
Amount
45.5M

Total Interest
8.0M

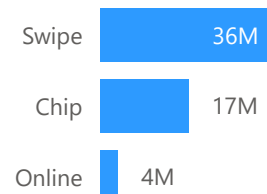
Count
667.2K

Card_Category	Sum of Revenue	Sum of Total_Trans_Amt	Sum of Interest_Earned
Blue	47188612	37840749	6614173
Silver	5659109	4647596	821923
Gold	2533682	2091362	384755
Platinum	1135608	953314	161629
Total	56517011	45533021	7982480

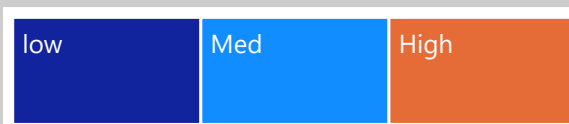
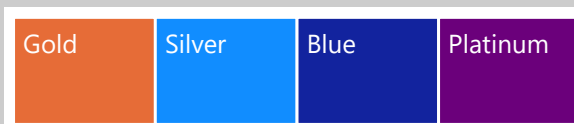
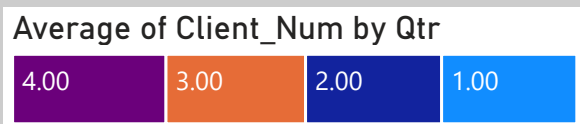
QTR: Sum of Revenue and Sum of Total Trans Count



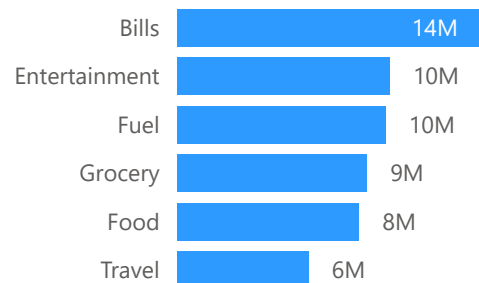
Revenue by use chip



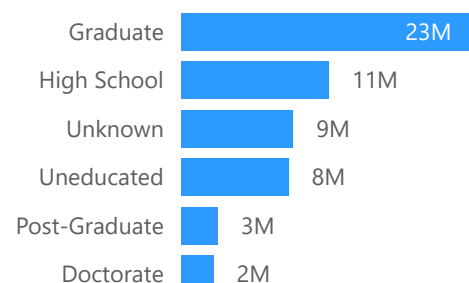
Week_Start_Date
All



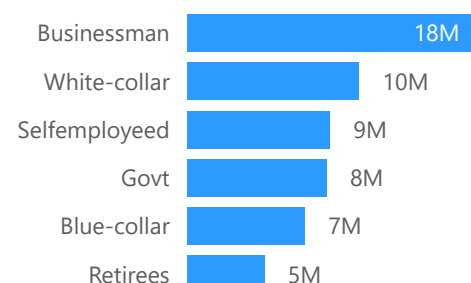
Revenue by Expenditure type



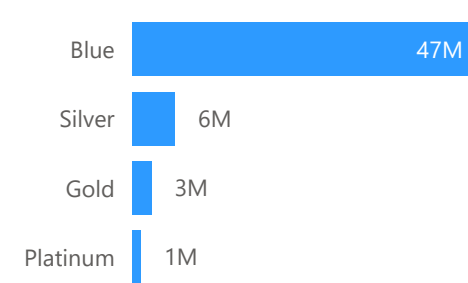
Revenue by Education



Revenue by job



Revenue by card chip



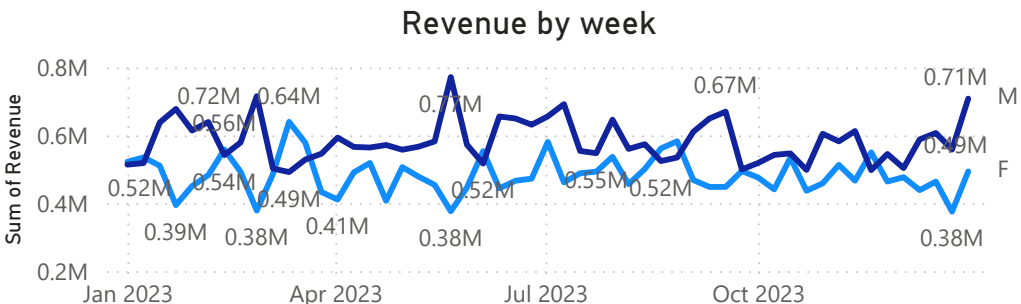
Credit Card Customer Report

Revenue
56.5M

Income
587.6M

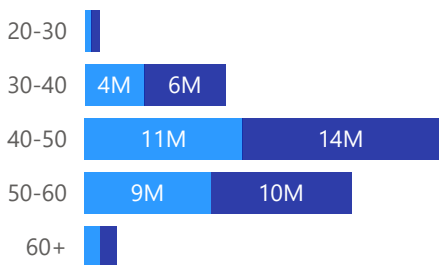
Total Interest
8.0M

CSS
3.19

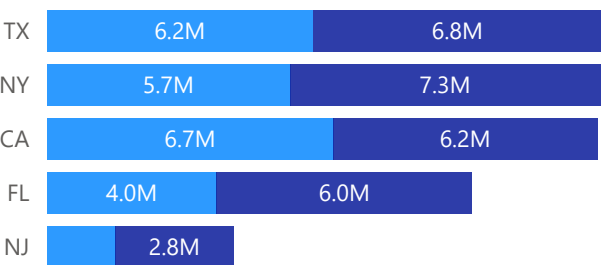


Customer_Job	Sum of Revenue	Sum of Interest_Earned	Sum of Income
Blue-collar	7040606	967751	73516911
Businessman	17697472	2584604	190350431
Govt	8335534	1182231	90834727
Retirees	4617448	641692	49619308
Selfemployed	8542826	1141510	77659931
White-collar	10283124	1464691	105618475
Total	56517011	7982480	587599783

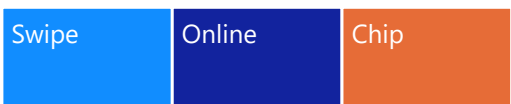
Revenue by Age Group



Revenue by state code

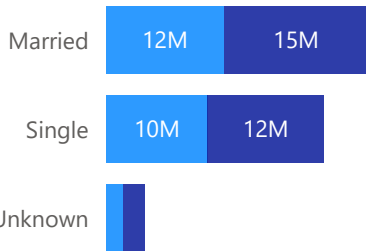


Average of Client_Num by Qtr

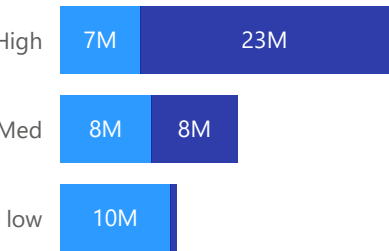


Week_Start_Date
All

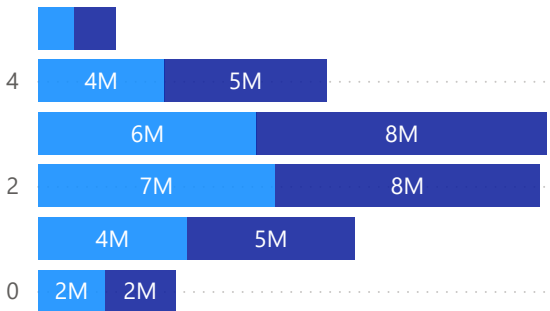
Revenue by marital status



Revenue by income group



Revenue by dependent count



Revenue by education level

