









220906-annex 1 - final-prediction-tests-russ-tariq-macad22



trained data		prediction images		GT - Render DS BATCH		nr	simulation	scaling	prediction ε (inaccuracy)		colour coding	
OUR	8-F-SFB-1-TEX-2050	0-GT-render										
												
RES												
OUR	8-F-SFB-1-TEX-2050	0-GT-render	GT - Real Render		SOLAR_IRR_TOTAL		30.4 ± 1 %					
			1-SFB-TEX	2002	278740000	2787.4	2814.6	0.89	99.11			
	2-SFB-TEX	2003	286030000	2860.3	2700.9	5.24	94.76					
	3-SFB-TEX	2004	273440000	2734.4	2586.6	4.86	95.14					
	4-SFB-TEX	2005	290340000	2903.4	2918.1	0.48	99.52					
	5-SFB-TEX	2006	276630000	2766.3	2821.6	1.82	98.18					
	6-SFB-TEX	2007	275850000	2758.5	2879.1	3.97	96.03					
	7-RR-brunomarekallee		25382	2538.2	2641.5	3.40	96.60					
	8-RR-brunomarekallee		25382	2538.2	2797.4	8.53	91.47					
	9-RR-engerthstrasse		27842	2784.2	2803.9	0.65	99.35					
	10-RR-dresdnerstrasse		30543	3054.3	2791.7	8.64	91.36					
	11-RR-laboratoryV1		29575	2957.5	2782.7	5.75	94.25					
	12-RR-laboratoryV2		29913	2991.3	2821.6	5.58	94.42					
	13-RR-laboratoryV3		30971	3097.1	2973.5	4.07	95.93					
	14-RR-online1-X		27457	2745.7	2973.5	7.49	92.51					
	15-RR-online2 - II		29266	2926.6	2902.0	0.81	99.19					
average prediction accuracy								4.15	95.85			
OUR	8-F-SFB-1-TEX-2050	0-GT-real	GT - Real Images		SOLAR_IRR_TOTAL		30.4 ± 1 %					
			6-RR-brunomarekallee		25382	2538.2	2372.5	5.45	94.55			
	7-RR-brunomarekallee		25382	2538.2	1390.7	37.75	62.25					
	8-RR-brunomarekallee		25382	2538.2	1656.7	29.00	71.00					
	9-RR-engerthstrasse		27842	2784.2	1550.2	40.59	59.41					
	10-RR-dresdnerstrasse		30543	3054.3	2569.0	15.96	84.04					
	11-RR-laboratoryV1		29575	2957.5	2125.1	27.38	72.62					
	12-RR-laboratoryV2		29913	2991.3	2209.0	25.73	74.27					
	13-RR-laboratoryV3		30971	3097.1	2209.0	29.21	70.79					
	14-RR-online1-X		27457	2745.7	2455.6	9.54	90.46					
	15-RR-online2 - II		29266	2926.6	1851.7	35.36	64.64					
	average prediction accuracy								25.60	74.40		
	OUR	8-F-SFB-1-TEX-2050	a1-GT-real-HIST	GT - Real Images		SOLAR_IRR_TOTAL		30.4 ± 1 %				
				6-RR-brunomarekallee		25382	2538.2	2077.2	15.17	84.83		
		7-RR-brunomarekallee		25382	2538.2	2016.7	17.15	82.85				
		8-RR-brunomarekallee		25382	2538.2	2059.7	15.74	84.26				
9-RR-engerthstrasse			27842	2784.2	2048.7	24.19	75.81					
10-RR-dresdnerstrasse			30543	3054.3	2124.2	30.60	69.40					
11-RR-laboratoryV1			29575	2957.5	2097.9	28.27	71.73					
12-RR-laboratoryV2			29913	2991.3	2137.6	28.08	71.92					
13-RR-laboratoryV3			30971	3097.1	2137.6	31.56	68.44					
14-RR-online1-X			27457	2745.7	2192.2	18.21	81.79					
15-RR-online2 - II			29266	2926.6	2113.1	26.76	73.24					
average prediction accuracy								23.57	76.43			
OUR		8-F-SFB-1-TEX-2050	a1-GT-real-CLAHE	GT - Real Images		SOLAR_IRR_TOTAL		30.4 ± 1 %				
				6-RR-brunomarekallee		25382	2538.2	2221.1	10.43	89.57		
		7-RR-brunomarekallee		25382	2538.2	1782.9	24.84	75.16				
		8-RR-brunomarekallee		25382	2538.2	1886.6	21.43	78.57				
	9-RR-engerthstrasse		27842	2784.2	1877.4	29.83	70.17					
	10-RR-dresdnerstrasse		30543	3054.3	2337.0	23.59	76.41					



OUR			11-RR-laboratoryV1	29575	2957.5	2111.4	27.83	72.17
			12-RR-laboratoryV2	29913	2991.3	2077.8	30.05	69.95
			13-RR-laboratoryV3	30971	3097.1	2077.8	33.53	66.47
			14-RR-online1-X	27457	2745.7	2229.8	16.97	83.03
			15-RR-online2 - II	29266	2926.6	2058.6	28.55	71.45
			average prediction accuracy				24.71	75.29

modell	trained data	prediction images	GT - Real Images					
OUR	8-F-SFB-1-TEX-2050-CLAHE	0-GT-real						
			6-RR-brunomarekallee	25382	2538.2	2566.8	0.94	99.06
			7-RR-brunomarekallee	25382	2538.2	1524.9	33.33	66.67
			8-RR-brunomarekallee	25382	2538.2	1808.7	24.00	76.00
			9-RR-engerthstrasse	27842	2784.2	1694.5	35.85	64.15
			10-RR-dresdnerstrasse	30543	3054.3	2776.4	9.14	90.86
			11-RR-laboratoryV1	29575	2957.5	2302.9	21.53	78.47
			12-RR-laboratoryV2	29913	2991.3	2396.0	19.58	80.42
			13-RR-laboratoryV3	30971	3097.1	2396.0	23.06	76.94
	no texture		14-RR-online1-X	27457	2745.7	2659.4	2.84	97.16
			15-RR-online2 - II	29266	2926.6	2018.9	29.86	70.14
		average prediction accuracy				20.01	79.99	

modell	trained data	prediction images	GT - Real Images					
OUR	8-F-SFB-1-TEX-2050-CLAHE	a1-GT-real-HIST	6-RR-brunomarekallee	25382	2538.2	2255.2	9.31	90.69
			7-RR-brunomarekallee	25382	2538.2	2189.9	11.46	88.54
			8-RR-brunomarekallee	25382	2538.2	2238.0	9.87	90.13
			9-RR-engerthstrasse	27842	2784.2	2225.1	18.39	81.61
			10-RR-dresdnerstrasse	30543	3054.3	2306.9	24.59	75.41
			11-RR-laboratoryV1	29575	2957.5	2274.1	22.48	77.52
			12-RR-laboratoryV2	29913	2991.3	2326.2	21.88	78.12
			13-RR-laboratoryV3	30971	3097.1	2326.2	25.36	74.64
			14-RR-online1-X	27457	2745.7	2387.4	11.79	88.21
			15-RR-online2 - II	29266	2926.6	2297.6	20.69	79.31
						average prediction accuracy		17.58

modell	trained data	prediction images	GT - Real Images					
OUR	8-F-SFB-1-TEX-2050-CLAHE	a1-GT-real-CLAHE	6-RR-brunomarekallee	25382	2538.2	2407.5	4.30	95.70
			7-RR-brunomarekallee	25382	2538.2	1942.8	19.59	80.41
			8-RR-brunomarekallee	25382	2538.2	2055.5	15.88	84.12
			9-RR-engerthstrasse	27842	2784.2	2043.7	24.36	75.64
			10-RR-dresdnerstrasse	30543	3054.3	2532.8	17.16	82.84
			11-RR-laboratoryV1	29575	2957.5	2288.6	22.00	78.00
			12-RR-laboratoryV2	29913	2991.3	2260.4	24.04	75.96
			13-RR-laboratoryV3	30971	3097.1	2260.4	27.52	72.48
			14-RR-online1-X	27457	2745.7	2425.3	10.54	89.46
			15-RR-online2 - II	29266	2926.6	2240.5	22.57	77.43
			no texture	CLAHE				
			average prediction accuracy		18.80		81.20	

modell	trained data	prediction images	GT - Real Images					
OUR	8-F-SFB-1-TEX-2050-CLAHE	a1-GT-real-ADAME	6-RR-brunomarekallee	25382	2538.2	2875.1	11.08	88.92
			7-RR-brunomarekallee	25382	2538.2	3034.8	16.34	83.66
			8-RR-brunomarekallee	25382	2538.2	2887.1	11.48	88.52
			9-RR-engerthstrasse	27842	2784.2	3029.4	8.07	91.93
			10-RR-dresdnerstrasse	30543	3054.3	2946.3	3.55	96.45
			11-RR-laboratoryV1	29575	2957.5	2907.2	1.65	98.35
			12-RR-laboratoryV2	29913	2991.3	2605.5	12.69	87.31
			13-RR-laboratoryV3	30971	3097.1	2605.5	16.17	83.83
			14-RR-online1-X	27457	2745.7	2698.3	1.56	98.44
			15-RR-online2 - II	29266	2926.6	2717.8	6.87	93.13
			no texture	ADAME				
~								

modell	trained data	prediction images	GT - Real Images					
OUR	8-F-SFB-1-TEX-2050-CLAHE	a1-GT-real-BI-GLOBAL	6-RR-brunomarekallee	25382	2538.2	2995.7	15.05	84.95
			7-RR-brunomarekallee	25382	2538.2	1138.1	46.06	53.94
			8-RR-brunomarekallee	25382	2538.2	1268.5	41.77	58.23
			9-RR-engerthstrasse	27842	2784.2	1075.0	56.22	43.78
			10-RR-dresdnerstrasse	30543	3054.3	3408.2	11.64	88.36
			11-RR-laboratoryV1	29575	2957.5	2888.4	2.27	97.73
			12-RR-laboratoryV2	29913	2991.3	3227.8	7.78	92.22
			13-RR-laboratoryV3	30971	3097.1	3227.8	4.30	95.70
			14-RR-online1-X	27457	2745.7	3379.1	20.83	79.17
			15-RR-online2 - II	29266	2926.6	2275.8	21.41	78.59
			no texture	GLOBAL				
		average prediction accuracy				22.73	77.27	



OUR

OUR






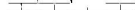




RES


**RES**




6-RR-brunomarekallee	25382	2538.2	3049.1	16.80	83.20
7-RR-brunomarekallee	25382	2538.2	3051.0	16.87	83.13
8-RR-brunomarekallee	25382	2538.2	3041.1	16.54	83.46
9-RR-engerthstrasse	27842	2784.2	3047.6	8.67	91.33
10-RR-dresdnerstrasse	30543	3054.3	3043.0	0.37	99.63
11-RR-laboratoryV1	29575	2957.5	3037.7	2.64	97.36
12-RR-laboratoryV2	29913	2991.3	3042.0	1.67	98.33
13-RR-laboratoryV3	30971	3097.1	3042.0	1.81	98.19
14-RR-online1-X	27457	2745.7	3041.2	9.72	90.28
15-RR-online2 - II	29266	2926.6	3043.3	3.84	96.16

8-F-SFB-1-TEX-2050-BI\_GLOBAL


OUR		6-RR-brunomarekallee	25382	2538.2	2124.4	13.61	86.39	1867.6	22.06	77.94	83.49	16.51	2392.4	4.80	95.20	2481.0	1.88	98.12	2454.7	2.75	97.25	2483.5	1.80	98.20	
		7-RR-brunomarekallee	25382	2538.2	1260.1	42.04	57.96	1811.4	23.91	76.09	83.49	16.51	2520.4	0.59	99.41	945.7	52.39	47.61	2604.8	2.19	97.81	2106.0	14.22	85.78	
		8-RR-brunomarekallee	25382	2538.2	1494.4	34.33	65.67	1850.9	22.61	77.39	83.49	16.51	2393.0	4.78	95.22	1053.3	48.85	51.15	2512.9	0.83	99.17	2737.1	6.54	93.46	
		9-RR-engerthstrasse	27842	2784.2	1400.0	45.53	54.47	1840.5	31.04	68.96	91.59	8.41	2512.2	8.95	91.05	890.7	62.29	37.71	2641.5	4.69	95.31	2452.2	10.92	89.08	
		10-RR-dresdnerstrasse	30543	3054.3	2296.0	24.94	75.06	1907.9	37.71	62.29	100.47	-0.47	2448.6	19.92	80.08	2819.9	7.71	92.29	2430.7	20.51	79.49	2772.9	9.26	90.74	
		11-RR-laboratoryV1	29575	2957.5	1904.5	34.64	65.36	1881.2	35.40	64.60	97.29	2.71	2409.5	18.03	81.97	2391.2	18.63	81.37	2455.7	16.51	83.49	2179.4	25.59	74.41	
		12-RR-laboratoryV2	29913	2991.3	1985.2	33.10	66.90	1933.0	34.81	65.19	98.40	1.60	2169.5	27.03	72.97	2678.7	10.28	89.72	2213.9	25.57	74.43	1665.8	43.60	56.40	
		13-RR-laboratoryV3	30971	3097.1	1985.2	36.58	63.42	1933.0	38.29	61.71	101.88	-1.88	2169.5	30.51	69.49	2678.7	13.76	86.24	2213.9	29.05	70.95	1665.8	47.08	52.92	
	no texture																								
			14-RR-online1-X	27457	2745.7	2203.3	17.84	82.16	1983.2	25.08	74.92	90.32	9.68	2244.9	16.47	83.53	2799.1	1.76	98.24	2255.1	16.14	83.86	2746.4	0.02	99.98
			15-RR-online2 - II	29266	2926.6	1672.8	41.24	58.76	1904.8	33.61	66.39	96.27	3.73	2262.8	21.83	78.17	1891.0	34.06	65.94	2312.4	20.20	79.80	2061.7	28.45	71.55
	average prediction accuracy				32.39	67.61		30.45	69.55		92.67	7.33		15.29	84.71		25.16	74.84		13.85	86.15		18.75	81.25	

modell	trained data	prediction images	GT - Real Images			real			hist			CLAHE			adame			BI-global			adaga			otsu			
OUR	8-F-SFB-1-TEX-2050-HIST		6-RR-brunomarekallee	25382	2538.2	3441.8	29.72	70.28	3018.9	15.81	84.19	3225.2	22.60	77.40	3828.5	42.44	57.56	4022.4	48.82	51.18	3931.0	45.82	54.18	4028.2	49.01	50.99	
			7-RR-brunomarekallee	25382	2538.2	2032.1	16.65	83.35	2930.7	12.91	87.09	2595.5	1.88	98.12	4047.3	49.64	50.36	1496.7	34.26	65.74	4189.2	54.31	45.69	3412.5	28.76	71.24	
			8-RR-brunomarekallee	25382	2538.2	2413.3	4.11	95.89	2991.9	14.92	85.08	2743.4	6.75	93.25	3822.5	42.25	57.75	1664.6	28.74	71.26	4025.1	48.91	51.09	4443.5	62.68	37.32	
			9-RR-engerthstrasse	27842	2784.2	2261.0	17.21	82.79	2976.7	6.33	93.67	2730.6	1.76	98.24	4027.4	40.89	59.11	1407.6	45.28	54.72	4246.0	48.09	51.91	3977.8	39.26	60.74	
			10-RR-dresdnerstrasse	30543	3054.3	3723.8	22.02	77.98	3085.9	1.04	98.96	3391.3	11.09	88.91	3938.5	29.08	70.92	4579.6	50.17	49.83	3901.0	27.85	72.15	4503.9	47.69	52.31	
			11-RR-laboratoryV1	29575	2957.5	3087.0	4.26	95.74	3048.2	2.98	97.02	3067.7	3.62	96.38	3901.3	31.05	68.95	3877.3	30.26	69.74	3969.0	33.27	66.73	3532.5	18.91	81.09	
			12-RR-laboratoryV2	29913	2991.3	3207.7	7.12	92.88	3106.3	3.78	96.22	3020.3	0.95	99.05	3454.3	15.23	84.77	4318.7	43.66	56.34	3525.5	17.57	82.43	2659.1	10.93	89.07	
			13-RR-laboratoryV3	30971	3097.1	3207.7	3.64	96.36	3106.3	0.30	99.70	3020.3	2.53	97.47	3454.3	11.75	88.25	4318.7	40.18	59.82	3525.5	14.09	85.91	2659.1	14.41	85.59	
		no texture																									
				14-RR-online1-X	27457	2745.7	3561.7	26.84	73.16	3185.2	14.46	85.54	3238.8	16.22	83.78	3580.3	27.46	72.54	4536.0	58.89	41.11	3595.1	27.94	72.06	4452.8	56.15	43.85
				15-RR-online2 - II	29266	2926.6	2696.9	7.56	92.44	3072.6	4.80	95.20	2994.9	2.25	97.75	3608.3	22.42	77.58	3036.4	3.61	96.39	3689.4	25.09	74.91	3327.3	13.18	86.82
			average prediction accuracy				13.91	86.09		7.73	92.27		6.97	93.03		31.22	68.78		38.39	61.61		34.29	65.71		34.10	65.90	


GT - Real Images		HIST-CLAHE					HIST-GLOB			HIST-ADAME			GT - Real Images		real		HIST		BI-global		CLAHE	
6-RR-brunomarekallee	25382	2538.2	2952.8	13.64	86.36	3222.3	22.50	77.50	3631.7	35.97	64.03	16- karachi	12501.313	11338	91.32	13542.0	83.55	16916.00	67.05	13578.0	91.97	
7-RR-brunomarekallee	25382	2538.2	2988.5	14.81	85.19	3408.1	28.61	71.39	3911.2	45.16	54.84	17-karachi	12369.37	10918	89.17	13723.0	79.07	17230.00	63.73	13500.0	91.56	
8-RR-brunomarekallee	25382	2538.2	3073.1	17.60	82.40	4110.4	51.72	48.28	3629.7	35.90	64.10	18- karachi	12197.93	11347	93.65	13603.0	83.16	16726.00	66.21	13186.0	92.63	
9-RR-engerthstrasse	27842	2784.2	3104.7	10.54	89.46	3897.9	36.63	63.37	3755.3	31.94	68.06											
10-RR-dresdnerstrasse	30543	3054.3	3080.6	0.86	99.14	3846.0	26.04	73.96	3770.0	23.54	76.46											
11-RR-laboratoryV1	29575	2957.5	3032.1	2.46	97.54	3632.4	22.20	77.80	3885.7	30.53	69.47											
12-RR-laboratoryV2	29913	2991.3	3111.2	3.94	96.06	3469.7	15.74	84.26	3514.8	17.22	82.78											
13-RR-laboratoryV3	30971	3097.1	3111.2	0.46	99.54	3469.7	12.26	87.74	3514.8	13.74	86.26											
14-RR-online1-X	27457	2745.7	3133.1	12.74	87.26	3606.7	28.32	71.68	3459.7	23.49	76.51											
15-RR-online2 - II	29266	2926.6	3051.7	4.12	95.88	3332.5	13.35	86.65	3588.0	21.76	78.24											
average prediction accuracy		8.12			91.88	25.74		74.26	27.93		72.07	average prediction accuracy		91.38		81.93		65.66		92.05		

modell	trained data	prediction images	GT - Real Images			real			hist			CLAHE			adame			BI-global			adaga			otsu		
OUR		8-F-SFB-1-TEX-2050-CLAHE-BI-GLO																								
		6-RR-brunomarekallee	25382	2538.2	2374.4	5.39	94.61	2085.9	14.88	85.12	2226.9	10.24	89.76	2648.5	3.63	96.37	2772.3	7.70	92.30	2721.6	6.03	93.97	2775.9	7.82	92.18	
		7-RR-brunomarekallee	25382	2538.2	1408.9	37.15	62.85	2024.7	16.89	83.11	1795.8	24.42	75.58	2802.7	8.70	91.30	1048.5	49.00	51.00	2899.4	11.88	88.12	2354.6	6.04	93.96	
		8-RR-brunomarekallee	25382	2538.2	1669.3	28.58	71.42	2066.3	15.52	84.48	1896.3	21.11	78.89	2650.8	3.70	96.30	1163.8	45.21	54.79	2790.5	8.30	91.70	3059.2	17.14	82.86	
		9-RR-engerthstrasse	27842	2784.2	1565.0	40.11	59.89	2055.8	23.96	76.04	1887.4	29.50	70.50	2790.4	0.20	99.80	985.3	59.17	40.83	2939.8	5.12	94.88	2740.8	1.43	98.57	
		10-RR-dresdnerstrasse	30543	3054.3	2566.4	16.05	83.95	2129.8	30.41	69.59	2339.0	23.53	76.47	2719.7	11.01	88.99	3153.1	3.25	96.75	2694.3	11.84	88.16	3101.1	1.54	98.46	
		11-RR-laboratoryV1	29575	2957.5	2130.8	27.19	72.81	2104.5	28.06	71.94	2118.0	27.61	72.39	2691.8	8.74	91.26	2672.9	9.36	90.64	2739.7	7.16	92.84	2436.9	17.13	82.87	
		12-RR-laboratoryV2	29913	2991.3	2215.7	25.51	74.49	2150.5	27.66	72.34	2090.0	29.65	70.35	2403.0	19.35	80.65	2985.3	0.20	99.80	2452.6	17.72	82.28	1846.2	37.67	62.33	
		13-RR-laboratoryV3	30971	3097.1	2215.7	29.00	71.01	2150.5	31.14	68.86	2090.0	33.13	66.87	2403.0	22.83	77.17	2985.3	3.68	96.32	2452.6	21.20	78.80	1846.2	41.15	58.85	
		no texture																								
		14-RR-online1-X	27457	2745.7	2459.2	9.43	90.57	2206.9	17.72	82.28	2242.1	16.56	83.44	2488.2	8.47	91.53	3124.7	12.47	87.53	2499.5	8.10	91.90	3066.3	10.55	89.45	
15-RR-online2 - II	29266	2926.6	1865.9	34.89	65.11	2124.0	26.40	73.60	2071.0	28.15	71.85	2509.1	13.74	86.26	2104.3	27.05	72.95	2564.7	11.90	88.10	2299.5	20.63	79.37			

GT - Real Images		CLA-GLOB					
6-RR-brunomarekallee	25382	2538.2	2477.0	2.01	97.99	83.49	16.51
7-RR-brunomarekallee	25382	2538.2	2155.1	12.60	87.40	83.49	16.51
8-RR-brunomarekallee	25382	2538.2	2402.2	4.47	95.53	83.49	16.51
9-RR-engerthstrasse	27842	2784.2	2533.7	8.24	91.76	91.59	8.41
10-RR-dresdnerstrasse	30543	3054.3	2844.4	6.90	93.10	100.47	-0.47
11-RR-laboratoryV1	29575	2957.5	2337.3	20.40	79.60	97.29	2.71
12-RR-laboratoryV2	29913	2991.3	2316.1	22.21	77.79	98.40	1.60
13-RR-laboratoryV3	30971	3097.1	2316.1	25.69	74.31	101.88	-1.88
14-RR-online1-X	27457	2745.7	2651.6	3.09	96.91	90.32	9.68
15-RR-online2 - II	29266	2926.6	2229.3	22.94	77.06	96.27	3.73
average prediction accuracy				12.86	87.14	92.67	7.33



<div>  </div> <div>no texture</div>		11-RR-laboratoryV1	29575	2957.5	2112.5	27.79	72.21		2085.5	28.68	71.32		2098.8	28.25	71.75		2672.9	9.36	90.64		2656.5	9.90	90.10		2719.6	7.83	92.17		2420.4	17.67	82.33
		12-RR-laboratoryV2	29913	2991.3	2198.8	26.07	73.93		2133.6	28.22	71.78		2072.5	30.22	69.78		2392.2	19.71	80.29		2977.0	0.47	99.53		2442.6	18.05	81.95		1830.4	38.19	61.81
		13-RR-laboratoryV3	30971	3097.1	2198.8	29.55	70.45		2133.6	31.70	68.30		2072.5	33.71	66.29		2392.2	23.19	76.81		2977.0	3.95	96.05		2442.6	21.53	78.47		1830.4	41.67	58.33
		14-RR-online1-X	27457	2745.7	2444.1	9.92	90.08		2191.3	18.24	81.76		2226.5	17.08	82.92		2480.0	8.74	91.26		3114.8	12.14	87.86		2490.4	8.40	91.60		3051.7	10.06	89.94
		15-RR-online2 - II	29266	2926.6	1850.1	35.41	64.59		2108.5	26.91	73.09		2055.4	28.66	71.34		2497.4	14.12	85.88		2089.8	27.53	72.47		2554.1	12.25	87.75		2285.1	21.10	78.90
		average prediction accuracy	25.8674.14						23.7976.21				24.9275.08				10.2989.71				21.8778.13				11.1088.90				16.2283.78		



GT - Real Images			HIST-ADAME								
6-RR-brunomarekallee	25382	2538.2	2516.7	0.71	99.29			83.49	16.51		
7-RR-brunomarekallee	25382	2538.2	2705.8	5.51	94.49			83.49	16.51		
8-RR-brunomarekallee	25382	2538.2	2527.5	0.35	99.65			83.49	16.51		
9-RR-engerthstrasse	27842	2784.2	2607.5	5.81	94.19			91.59	8.41		
10-RR-dresdnerstrasse	30543	3054.3	2593.6	15.15	84.85			100.47	-0.47		
11-RR-laboratoryV1	29575	2957.5	2662.3	9.71	90.29			97.29	2.71		
12-RR-laboratoryV2	29913	2991.3	2434.2	18.33	81.67			98.40	1.60		
13-RR-laboratoryV3	30971	3097.1	2434.2	21.81	78.19			101.88	-1.88		
14-RR-online1-X	27457	2745.7	2397.0	11.47	88.53			90.32	9.68		
15-RR-online2 - II	29266	2926.6	2483.2	14.58	85.42			96.27	3.73		
		average prediction accuracy	10.3489.66						92.677.33		

model	trained data	prediction images	GT - Real Images			real			hist			CLAHE			adame			BI-global			adaga			otsu		
OUR	<div>8-F-SFB-1-TEX-2050-OTSU</div> 		6-RR-brunomarekallee	25382	2538.2	2645.0	3.51	96.49	2318.9	7.21	92.79	2477.7	1.99	98.01	2923.7	12.68	87.32	3090.0	18.15	81.85	3008.5	15.47	84.53	3095.0	18.32	81.68
			7-RR-brunomarekallee	25382	2538.2	1562.1	32.11	67.89	2252.7	9.39	90.61	1994.5	17.88	82.12	3100.5	18.50	81.50	1147.1	45.76	54.24	3211.1	22.13	77.87	2622.9	2.79	97.21
			8-RR-brunomarekallee	25382	2538.2	1854.9	22.48	77.52	2298.9	7.87	92.13	2107.7	14.16	85.84	2931.1	12.92	87.08	1273.7	41.60	58.40	3086.4	18.03	81.97	3414.5	28.83	71.17
			9-RR-engerthstrasse	27842	2784.2	1737.8	34.42	65.58	2287.2	16.35	83.65	2098.1	22.57	77.43	3086.1	9.93	90.07	1077.6	56.14	43.86	3254.8	15.48	84.52	3056.4	8.95	91.05
			10-RR-dresdnerstrasse	30543	3054.3	2862.0	6.33	93.67	2370.3	22.50	77.50	2605.2	14.77	85.23	3016.8	1.23	98.77	3520.3	15.33	84.67	2986.4	2.23	97.77	3462.1	13.41	86.59
			11-RR-laboratoryV1	29575	2957.5	2373.1	19.22	80.78	2343.1	20.21	79.79	2358.0	19.72	80.28	2996.5	1.28	98.72	2980.1	0.74	99.26	3043.9	2.84	97.16	2716.8	7.92	92.08
			12-RR-laboratoryV2	29913	2991.3	2463.6	17.36	82.64	2383.2	20.00	80.00	2317.6	22.16	77.84	2645.0	11.39	88.61	3314.4	10.63	89.37	2700.5	9.57	90.43	2036.8	31.40	68.60
			13-RR-laboratoryV3	30971	3097.1	2463.6	20.84	79.16	2383.2	23.48	76.52	2317.6	25.64	74.36	2645.0	14.87	85.13	3314.4	7.15	92.85	2700.5	13.05	86.95	2036.8	34.88	65.12
			14-RR-online1-X	27457	2745.7	2735.5	0.34	99.66	2443.2	9.95	90.05	2485.2	8.57	91.43	2741.3	0.15	99.85	3482.5	24.24	75.76	2752.9	0.24	99.76	3418.9	22.15	77.85
			15-RR-online2 - II	29266	2926.6	2069.9	28.18	71.82	2358.1	18.70	81.30	2297.8	20.68	79.32	2763.7	5.36	94.64	2327.4	19.71	80.29	2827.0	3.28	96.72	2552.4	12.31	87.69
			average prediction accuracy			18.4881.52			15.5784.43			16.8283.18			8.8391.17			23.9476.06			10.2389.77			18.0981.91		



GT - Real Images			HIST-ADAME			HIST-GLOBAL			CLAHE-GLOBAL		
6-RR-brunomarekallee	25382	2538.2	2771.7	7.68	92.32	2473.9	2.12	97.88	2753.7	7.09	92.91
7-RR-brunomarekallee	25382	2538.2	2995.1	15.03	84.97	2619.2	2.67	97.33	2391.4	4.83	95.17
8-RR-brunomarekallee	25382	2538.2	2782.1	8.02	91.98	3153.7	20.25	79.75	2657.9	3.94	96.06
9-RR-engerthstrasse	27842	2784.2	2878.4	3.10	96.90	2993.8	6.90	93.10	2814.4	0.99	99.01
10-RR-dresdnerstrasse	30543	3054.3	2886.4	5.52	94.48	2951.3	3.39	96.61	3167.5	3.72	96.28
11-RR-laboratoryV1	29575	2957.5	2984.1	0.87	99.13	2792.0	5.44	94.56	2603.5	11.65	88.35
12-RR-laboratoryV2	29913	2991.3	2692.5	9.83	90.17	2659.8	10.90	89.10	2557.2	14.28	85.72
13-RR-laboratoryV3	30971	3097.1	2692.5	13.31	86.69	2659.8	14.38	85.62	2557.2	17.76	82.24
14-RR-online1-X	27457	2745.7	2647.8	3.22	96.78	2763.0	0.57	99.43	2929.2	6.04	93.96
15-RR-online2 - II	29266	2926.6	2747.9	5.88	94.12	2556.0	12.19	87.81	2469.3	15.04	84.96
average prediction accuracy		7.2592.75			7.8892.12			8.5391.47			


modell	trained data	prediction images	GT - Real Images										
OUR			0-GT-render										
			SOLAR_IRR_TOTAL										
			30.4 ± 1 %										
			1-SFB-TEX	2002	278740000	2787.4	2797.6	0.34	99.66				
			2-SFB-TEX	2003	286030000	2860.3	2684.4	5.78	94.22				
			3-SFB-TEX	2004	273440000	2734.4	2572.6	5.32	94.68				
			4-SFB-TEX	2005	290340000	2903.4	2900.5	0.10	99.90				
			5-SFB-TEX	2006	276630000	2766.3	2804.7	1.26	98.74				
			6-SFB-TEX	2007	275850000	2758.5	2861.5	3.39	96.61				
			7-RR-brunomarekallee		25382	2538.2	2627.6	2.94	97.06				
			8-RR-brunomarekallee		25382	2538.2	2781.0	7.99	92.01				
			9-RR-engerthstrasse		27842	2784.2	2787.3	0.10	99.90				
			10-RR-dresdnerstrasse		30543	3054.3	2775.1	9.18	90.82				
			11-RR-laboratoryV1		29575	2957.5	2766.7	6.28	93.72				
			12-RR-laboratoryV2		29913	2991.3	2804.6	6.14	93.86				
13-RR-laboratoryV3		30971	3097.1	2954.5	4.69	95.31							
14-RR-online1-X		27457	2745.7	2954.5	6.87	93.13							
15-RR-online2 - II		29266	2926.6	2883.1	1.43	98.57							
		average prediction accuracy		4.12		95.88							



modell	trained data	prediction images	GT - Real Images					
OUR	<div>8-F-SFB-1-2050</div> <div>  </div>	<div>0-GT-real</div> <div>  </div>	6-RR-brunomarekallee	25382	2538.2	2363.7	5.74	94.26
			7-RR-brunomarekallee	25382	2538.2	1398.7	37.48	62.52
			8-RR-brunomarekallee	25382	2538.2	1660.4	28.87	71.13
			9-RR-engerthstrasse	27842	2784.2	1555.3	40.43	59.57
			10-RR-dresdnerstrasse	30543	3054.3	2556.1	16.39	83.61

		11-RR-laboratoryV1	29575	2957.5	2119.5	27.56	72.44
		12-RR-laboratoryV2	29913	2991.3	2204.2	25.89	74.11
with texture		13-RR-laboratoryV3	30971	3097.1	2204.2	29.37	70.63
		14-RR-online1-X	27457	2745.7	2447.6	9.81	90.19
		15-RR-online2 - II	29266	2926.6	1854.2	35.28	64.72
		average prediction accuracy				25.68	74.32

modell	trained data	prediction images	GT - Real Images						
RESNET50	8-F-SFB-1-TEX-2050	0-GT-render	SOLAR_IRR_TOTAL						
					30.4 = 1 %				
			1-SFB-TEX	2002	278740000	2787.4	2755.6	1.05	98.95
			2-SFB-TEX	2003	286030000	2860.3	2756.3	3.42	96.58
			3-SFB-TEX	2004	273440000	2734.4	2755.5	0.69	99.31
			4-SFB-TEX	2005	290340000	2903.4	2756.0	4.85	95.15
			5-SFB-TEX	2006	276630000	2766.3	2757.1	0.30	99.70
	no texture	no texture	6-SFB-TEX	2007	275850000	2758.5	2755.0	0.12	99.88
			7-RR-brunomarekallee	25382	2538.2	2755.9	7.16	92.84	
			8-RR-brunomarekallee	25382	2538.2	2755.6	7.15	92.85	
			9-RR-engerthstrasse	27842	2784.2	2755.0	0.96	99.04	
			10-RR-dresdnerstrasse	30543	3054.3	2755.7	9.82	90.18	
			11-RR-laboratoryV1	29575	2957.5	2756.3	6.62	93.38	
			12-RR-laboratoryV2	29913	2991.3	2804.6	6.14	93.86	
			13-RR-laboratoryV3	30971	3097.1	2757.1	11.18	88.82	
			14-RR-online1-X	27457	2745.7	2757.1	0.38	99.62	
			15-RR-online2 - II	29266	2926.6	2757.6	5.56	94.44	
			average prediction accuracy				4.36	95.64	

modell	trained data	prediction images	GT - Real Images					
RESNET50	8-F-SFB-1-TEX-2050	0-GT-real						
			6-RR-brunomarekallee	25382	2538.2	2755.4	7.14	92.86
			7-RR-brunomarekallee	25382	2538.2	2753.2	7.07	92.93
			8-RR-brunomarekallee	25382	2538.2	2754.6	7.12	92.88
			9-RR-engerthstrasse	27842	2784.2	2754.6	0.97	99.03
			10-RR-dresdnerstrasse	30543	3054.3	2756.2	9.81	90.19
			11-RR-laboratoryV1	29575	2957.5	2754.8	6.67	93.33
			12-RR-laboratoryV2	29913	2991.3	2754.7	7.78	92.22
			13-RR-laboratoryV3	30971	3097.1	2754.7	11.26	88.74
			14-RR-online1-X	27457	2745.7	2756.5	0.36	99.64
			15-RR-online2 - II	29266	2926.6	2753.6	5.69	94.31
			average prediction accuracy				6.39	93.61

modell	trained data	prediction images	GT - Real Images					
RESNET50	8-F-SFB-1-TEX-2050	a1-GT-real-HIST	6-RR-brunomarekallee	25382	2538.2	2755.2	7.14	92.86
		7-RR-brunomarekallee	25382	2538.2	2754.4	7.11	92.89	
		8-RR-brunomarekallee	25382	2538.2	2755.4	7.15	92.85	
		9-RR-engerthstrasse	27842	2784.2	2754.5	0.98	99.02	
		10-RR-dresdnerstrasse	30543	3054.3	2754.5	9.86	90.14	
		11-RR-laboratoryV1	29575	2957.5	2754.0	6.69	93.31	
		12-RR-laboratoryV2	29913	2991.3	2750.9	7.91	92.09	
		13-RR-laboratoryV3	30971	3097.1	2750.9	11.39	88.61	
		14-RR-online1-X	27457	2745.7	2755.2	0.31	99.69	
		15-RR-online2 - II	29266	2926.6	2753.2	5.70	94.30	
		average prediction accuracy					6.42	93.58

modell	trained data	prediction images	GT - Real Images					
RESNET50	8-F-SFB-1-TEX-2050	a1-GT-real-CLAHE						
			6-RR-brunomarekallee	25382	2538.2	2755.2	7.14	92.86
			7-RR-brunomarekallee	25382	2538.2	2753.6	7.08	92.92
			8-RR-brunomarekallee	25382	2538.2	2754.8	7.13	92.87
			9-RR-engerthstrasse	27842	2784.2	2754.4	0.98	99.02
			10-RR-dresdnerstrasse	30543	3054.3	2755.0	9.85	90.15
			11-RR-laboratoryV1	29575	2957.5	2753.6	6.71	93.29
			12-RR-laboratoryV2	29913	2991.3	2752.0	7.87	92.13
			13-RR-laboratoryV3	30971	3097.1	2752.0	11.35	88.65
			14-RR-online1-X	27457	2745.7	2755.7	0.33	99.67
			15-RR-online2 - II	29266	2926.6	2753.0	5.71	94.29
			average prediction accuracy				6.41	93.59