

OFFICIAL COMPUTATIONS

OF VOTES CAST
DURING THE

General Election

November 5, 2024

All Election Results

COMPUTING PAPER OFFICIAL RETURNS OF THE GENERAL ELECTION Held in the several Election Districts Of CRAWFORD COUNTY On Tuesday, November 5, 2024	PRESIDENTIAL ELECTORS (Vote for One)																																						
	KAMALA D HARRIS AND TIM WALZ (DEMOCRATIC)			DONALD J TRUMP AND JD VANCE (REPUBLICAN)			CHASE OLIVER AND MIKE TER MAAT (LIBERTARIAN)			JILL STEIN AND RUDOLPH WARE (GREEN PARTY)			SCATTERED																										
	Machine	Hand	Total	Machine	Hand	Total	Machine	Hand	Total	Machine	Hand	Total	Machine	Hand	Total	Machine	Hand	Total	Machine	Hand	Total	Machine	Hand	Total	Machine	Hand	Total	Machine	Hand	Total	Machine	Hand	Total						
PAGE 2																																							
Sparta Twp	112	1	113	411	1	412	4	0	4	2	0	2	1	0	1			0			0			0			0			0			0						
Spartansburg Boro	36	1	37	126	2	128	1	0	1	2	0	2	2	0	2			0			0			0			0			0			0						
Spring Twp	186	2	188	486	5	491	4	0	4	3	0	3	4	0	4			0			0			0			0			0			0						
Springboro Boro	65	0	65	119	2	121	2	0	2	0	0	0	0	0	0			0			0			0			0			0			0						
Steuben Twp	102	0	102	309	2	311	0	0	0	1	0	1	0	0	0			0			0			0			0			0			0						
Summerhill Twp	124	3	127	424	4	428	5	1	6	5	1	6	1	0	1			0			0			0			0			0			0						
Summit Twp	278	3	281	803	5	808	3	0	3	4	0	4	1	0	1			0			0			0			0			0			0						
Titusville 1	246	0	246	490	1	491	1	0	1	0	0	0	1	0	1			0			0			0			0			0			0						
Titusville 2	257	6	263	459	3	462	5	0	5	1	0	1	4	0	4			0			0			0			0			0			0						
Titusville 3	282	6	288	573	5	578	4	0	4	0	0	0	3	0	3			0			0			0			0			0			0						
Townville Boro	24	0	24	142	0	142	0	0	0	0	0	0	1	0	1			0			0			0			0			0			0						
Troy Twp	111	3	114	464	1	465	1	0	1	1	0	1	1	0	1			0			0			0			0			0			0						
Union Twp	132	3	135	355	3	358	3	0	3	2	0	2	1	0	1			0			0			0			0			0			0						
Venango Twp	156	4	160	410	4	414	3	0	3	0	0	0	2	0	2			0			0			0			0			0			0						
Venango Boro	51	0	51	70	0	70	2	0	2	0	0	0	0	0	0			0			0			0			0			0			0						
Vernon Twp 1	221	3	224	508	3	511	1	0	1	1	0	1	0	0	0			0			0			0			0			0			0						
Vernon Twp 2	394	9	403	748	9	757	6	0	6	1	0	1	2	0	2			0			0			0			0			0			0						
Vernon Twp 3	350	3	353	892	9	901	9	1	10	1	0	1	5	0	5			0			0			0			0			0			0						
Wayne Twp	148	2	150	684	8	692	3	0	3	2	0	2	1	0	1			0			0			0			0			0			0						
West Fallowfield Twp	51	0	51	246	0	246	2	0	2	0	0	0	0	0	0			0			0			0			0			0			0						
West Mead Twp 1	613	9	622	1180	6	1186	9	0	9	4	0	4	6	0	6			0			0			0			0			0			0						
West Mead Twp 2	410	4	414	732	2	734	5	0	5	5	0	5	6	1	7			0			0			0			0			0			0						
West Shenango Twp	62	0	62	167	4	171	1	0	1	0	0	0	4	0	4			0			0			0			0			0			0						
Woodcock Twp	313	4	317	1093	8	1101	6	0	6	4	0	4	9	0	9			0			0			0			0			0			0						
Woodcock Boro	11	0	11	60	0	60	1	0	1	0	0	0	0	0	0			0			0			0			0			0			0						
Page Totals	4735	66	4801	11951	87	12038	81	2	83	39	1	40	55	1	56	0	0	0	0	0	0	0	0	0	0	0	0	0	0	0	0	0	0						
Totals from Page 1	7910	147	8057	17511	136	17647	131	0	131	75	0	75	70	1	71	0	0	0	0	0	0	0	0	0	0	0	0	0	0	0	0	0	0						
Grand Total	12645	213	12858	29462	223	29685	212	2	214	114	1	115	125	2	127	0	0	0	0	0	0	0	0	0	0	0	0	0	0	0	0	0	0						

COMPUTING PAPER OFFICIAL RETURNS OF THE GENERAL ELECTION Held in the several Election Districts Of CRAWFORD COUNTY On Tuesday, November 5, 2024	UNITED STATES SENATOR (Vote for One)																																						
	ROBERT P CASEY JR (DEMOCRATIC)			DAVE MCCORMICK (REPUBLICAN)			JOHN C THOMAS (LIBERTARIAN)			LEILA HAZOU (GREEN PARTY)			MARTY SELKER (CONSTITUTIO N PARTY)			SCATTERED																							
	Machine	Hand	Total	Machine	Hand	Total	Machine	Hand	Total	Machine	Hand	Total	Machine	Hand	Total	Machine	Hand	Total	Machine	Hand	Total	Machine	Hand	Total	Machine	Hand	Total	Machine	Hand	Total	Machine	Hand	Total	Machine	Hand	Total			
PAGE 1																																							
Athens Twp	50	1	51	309	7	316	3	0	3	1	0	1	1	0	1	0	0	0			0			0			0			0			0			0			
Beaver Twp	82	3	85	244	0	244	5	0	5	3	0	3	1	1	2	0	0	0			0			0			0			0			0			0			
Bloomfield Twp	261	1	262	679	4	683	18	0	18	4	0	4	4	0	4	1	0	1			0			0			0			0			0			0			
Blooming Valley Boro	45	1	46	163	1	164	3	0	3	1	0	1	0	0	0	1	0	1			0			0			0			0			0			0			
Cambridge Twp	287	5	292	519	0	519	10	0	10	4	0	4	5	0	5	0	0	0			0			0			0			0			0			0			
Cambridge Springs Boro	273	5	278	434	5	439	10	0	10	7	0	7	4	0	4	1	0	1			0			0			0			0			0			0			
Centerville Boro	25	0	25	85	1	86	0	0	0	0	0	0	0	0	0	0	0	0			0			0			0			0			0			0			
Cochranton Boro	197	4	201	421	3	424	14	0	14	1	0	1	4	0	4	0	0	0			0			0			0			0			0			0			
Conneaut Twp	172	4	176	488	1	489	9	0	9	5	0	5	0	0	0	0	0	0			0			0			0			0			0			0			
Conneaut Lake Boro	113	1	114	247	2	249	9	0	9	3	0	3	1	0	1	0	0	0			0			0			0			0			0			0			
Conneautville Boro	123	3	126	226	2	228	10	0	10	4	0	4	2	0	2	0	0	0			0			0			0			0			0			0			
Cussewago Twp	240	3	243	592	4	596	11	0	11	4	0	4	6	0	6	0	0	0			0			0			0			0			0			0			
East Fairfield Twp	102	0	102	371	0	371	4	0	4	2	0	2	2	0	2	2	0	2			0			0			0			0			0			0			
East Fallowfield Twp	120	1	121	379	2	381	11	0	11	7	0	7	0	0	0	0	0	0			0			0			0			0			0			0			
East Mead Twp	188	1	189	513	4	517	11	0	11	6	0	6	4	0	4	0	0	0			0			0			0			0			0			0			
Fairfield Twp	96	1	97	479	1	480	5	0	5	0	0	0	1	0	1	1	0	1			0			0			0			0			0			0			
Greenwood Twp	137	1	138	578	1	579	8	0	8	6	0	6	3	0	3	0	0	0			0			0			0			0			0			0			
Hayfield Twp	407	9	416	1191	8	1199	21	0	21	12	0	12	4	0	4	0	0	0			0			0			0			0			0			0			
Hydetown Boro	98	0	98	189	1	190	8	0	8	1	0	1	1	0	1	1	0	1			0			0			0			0			0			0			
Linesville Boro	162	0	162	325	2	327	13	0	13	3	1	4	2	0	2	0	0	0			0			0			0			0			0			0			
Meadville 1-1	484	10	494	362	4	366	15	0	15	13	0	13	3	0	3	1	0	1			0			0			0			0			0			0			
Meadville 1-2	508	20	528	503	7	510	15	1	16	7	0	7	2	0	2	2	0	2			0			0			0			0			0			0			
Meadville 2-1	362	5	367	353	5	358	10	1	11	9	0	9	2	0	2	1	0	1			0			0			0			0			0			0			
Meadville 2-2	583	15	598	553	9	562	21	1	22	12	0	12	5	0	5	2	0	2			0			0			0			0			0			0			
Meadville 2-3	511	8	519	389	3	392	12	0	12	16	0	16	2	0	2	0	0	0			0			0			0			0			0			0			
Meadville 3-1	314	3	317	280	4	284	11	0	11	6	0	6	4	0	4	0	0	0			0			0			0			0			0			0			
North Shenango Twp	271	5	276	539	6	545	12	0	12	9	0	9	2	0	2	1	0	1			0			0			0			0			0			0			
Oil Creek Twp	222	2	224	725	3	728	13	0	13	3	0	3	6	0	6	2	0	2			0			0			0			0			0			0			
Pine Twp	80	5	85	170	0	170	7	0	7	0	0	0	2	0	2	0	0	0			0			0			0			0			0			0			
Randolph Twp	193	3	196	656	5	661	8	0	8	6	0	6	0	0	0	2	0	2			0			0			0			0			0			0			
Richmond Twp	174	2	176	556	1	557	16	0	16	3	0	3	2	0	2	1	0	1			0			0			0			0			0			0			
Rockdale Twp	197	4	201	433	6	439	10	0	10	2	0	2	6	0	6	1	0	1			0			0			0			0			0			0			
Rome Twp	84	2	86	432	5	437	4	0	4	1	0	1	5	0	5	0	0	0			0			0			0			0			0			0			
Sadsbury Twp	551	5	556	1188	13	1201	25	1	26	10	0	10	7	0	7	3	0	3			0			0			0			0			0			0			
Saegertown Boro	120	2	122	288	4	292	8	0	8	4	0	4	5	0	5	0	0	0			0			0			0			0			0			0			
South Shenango Twp	391	4	395	772	7	779	12	0	12	4	0	4	4	0	4	1	0	1			0			0			0			0			0			0			
Page Totals	8223	139	8362	16631	131	16762	382	4	386	179	1	180	102	1	103	24	0	24	0	0	0	0	0	0	0	0	0	0	0	0	0	0	0	0	0	0			

COMPUTING PAPER OFFICIAL RETURNS OF THE GENERAL ELECTION Held in the several Election Districts Of CRAWFORD COUNTY On Tuesday, November 5, 2024	ATTORNEY GENERAL (Vote for One)																																									
	EUGENE DEPASQUALE (DMEOCRATIC)			DAVE SUNDAY (REPUBLICAN)			ROBERT COWBURN (LIBERTARIAN)			RICHARD L WEISS (GREEN PARTY)			JUSTIN L MCGILL (CONSTITUTIO N PARTY)			ERIC L SETTLE (FORWARD PARTY)			SCATTERED																							
	Machine	Hand	Total	Machine	Hand	Total	Machine	Hand	Total	Machine	Hand	Total	Machine	Hand	Total	Machine	Hand	Total	Machine	Hand	Total	Machine	Hand	Total	Machine	Hand	Total	Machine	Hand	Total	Machine	Hand	Total	Machine	Hand	Total						
PAGE 2																																										
Sparta Twp	95	0	95	409	1	410	4	0	4	5	0	5	5	0	5	4	0	4	1	0	1			0			0			0			0			0						
Spartansburg Boro	32	1	33	125	2	127	1	0	1	4	0	4	2	0	2	1	0	1	0	0	0			0			0			0			0			0						
Spring Twp	166	1	167	484	6	490	9	0	9	4	0	4	6	0	6	2	0	2	0	0	0			0			0			0			0			0						
Springboro Boro	56	0	56	118	2	120	5	0	5	4	0	4	1	0	1	0	0	0	0	0	0			0			0			0			0			0						
Steuben Twp	80	0	80	314	2	316	6	0	6	2	0	2	0	0	0	1	0	1	0	0	0			0			0			0			0			0						
Summerhill Twp	114	2	116	409	6	415	7	0	7	5	1	6	9	0	9	3	0	3	0	0	0			0			0			0			0			0						
Summit Twp	257	2	259	784	3	787	20	1	21	4	0	4	4	0	4	2	0	2	1	0	1			0			0			0			0			0						
Titusville 1	219	0	219	476	1	477	13	0	13	8	0	8	9	0	9	3	0	3	0	0	0			0			0			0			0			0						
Titusville 2	229	2	231	453	3	456	16	1	17	6	0	6	8	0	8	1	0	1	2	0	2			0			0			0			0			0						
Titusville 3	269	4	273	559	4	563	7	0	7	3	0	3	12	0	12	2	0	2	0	0	0			0			0			0			0			0						
Townville Boro	23	0	23	133	0	133	5	0	5	3	0	3	3	0	3	0	0	0	0	0	0			0			0			0			0			0						
Troy Twp	107	2	109	444	0	444	6	0	6	1	0	1	8	0	8	2	0	2	0	0	0			0			0			0			0			0						
Union Twp	110	1	111	365	3	368	5	0	5	6	1	7	2	0	2	3	0	3	0	0	0			0			0			0			0			0						
Venango Twp	147	1	148	403	5	408	3	1	4	3	0	3	6	0	6	1	0	1	0	0	0			0			0			0			0			0						
Venango Boro	43	0	43	69	0	69	5	0	5	1	0	1	2	0	2	0	0	0	0	0	0			0			0			0			0			0						
Vernon Twp 1	198	3	201	492	3	495	12	0	12	9	0	9	8	0	8	2	0	2	0	0	0			0			0			0			0			0						
Vernon Twp 2	336	6	342	762	7	769	12	1	13	7	0	7	4	0	4	1	0	1	1	0	1			0			0			0			0			0						
Vernon Twp 3	311	2	313	903	8	911	15	1	16	6	1	7	8	1	9	1	0	1	0	0	0			0			0			0			0			0						
Wayne Twp	116	1	117	692	8	700	9	0	9	5	0	5	5	0	5	1	0	1	0	0	0			0			0			0			0			0						
West Fallowfield Twp	42	0	42	244	0	244	6	0	6	0	0	0	2	0	2	1	0	1	0	0	0			0			0			0			0			0						
West Mead Twp 1	532	5	537	1202	8	1210	35	0	35	12	0	12	11	0	11	0	1	1	2	0	2			0			0			0			0			0						
West Mead Twp 2	353	2	355	744	1	745	15	0	15	10	0	10	12	0	12	3	0	3	3	0	3			0			0			0			0			0						
West Shenango Twp	62	0	62	161	2	163	5	0	5	0	0	0	0	1	1	0	0	0	1	0	1			0			0			0			0			0						
Woodcock Twp	275	4	279	1102	8	1110	22	0	22	9	0	9	6	0	6	2	0	2	1	0	1			0			0			0			0			0						
Woodcock Boro	8	0	8	59	0	59	0	0	0	0	0	0	1	0	1	0	0	0	0	0	0			0			0			0			0			0						
Page Totals	4180	39	4219	11906	83	11989	243	5	248	117	3	120	134	2	136	36	1	37	12	0	12			0			0			0			0			0						
Totals from Page 1	7086	100	7186	17312	126	17438	382	7	389	266	3	269	182	1	183	66	1	67	20	0	20			0			0			0			0			0						
Grand Total	11266	139	11405	29218	209	29427	625	12	637	383	6	389	316	3	319	102	2	104	32	0	32			0			0			0			0			0						

COMPUTING PAPER OFFICIAL RETURNS OF THE GENERAL ELECTION Held in the several Election Districts Of CRAWFORD COUNTY On Tuesday, November 5, 2024	REPRESENTATIVE IN CONGRESS, 16th District (Vote for One)																																						
	PRESTON NOURI (DEMOCRATIC)			MIKE KELLY (REPUBLICAN)			SCATTERED																																
	Machine	Hand	Total	Machine	Hand	Total	Machine	Hand	Total	Machine	Hand	Total	Machine	Hand	Total	Machine	Hand	Total	Machine	Hand	Total	Machine	Hand	Total	Machine	Hand	Total	Machine	Hand	Total	Machine	Hand	Total						
PAGE 2																																							
Sparta Twp	97	0	97	353	2	355	0	0	0			0			0			0			0			0			0			0			0						
Spartansburg Boro	35	0	35	111	2	113	0	0	0			0			0			0			0			0			0			0			0						
Spring Twp	157	2	159	430	3	433	0	0	0			0			0			0			0			0			0			0			0						
Springboro Boro	52	0	52	101	2	103	0	0	0			0			0			0			0			0			0			0			0						
Steuben Twp	75	0	75	268	2	270	2	0	2			0			0			0			0			0			0			0			0						
Summerhill Twp	112	3	115	364	6	370	0	0	0			0			0			0			0			0			0			0			0						
Summit Twp	230	2	232	700	4	704	5	0	5			0			0			0			0			0			0			0			0						
Titusville 1	203	0	203	424	1	425	1	0	1			0			0			0			0			0			0			0			0						
Titusville 2	218	7	225	400	1	401	2	0	2			0			0			0			0			0			0			0			0						
Titusville 3	240	7	247	493	4	497	2	0	2			0			0			0			0			0			0			0			0						
Townville Boro	22	0	22	126	0	126	0	0	0			0			0			0			0			0			0			0			0						
Troy Twp	106	3	109	381	1	382	0	0	0			0			0			0			0			0			0			0			0						
Union Twp	116	3	119	331	3	334	1	0	1			0			0			0			0			0			0			0			0						
Venango Twp	134	3	137	375	5	380	2	0	2			0			0			0			0			0			0			0			0						
Venango Boro	44	0	44	54	0	54	0	0	0			0			0			0			0			0			0			0			0						
Vernon Twp 1	188	3	191	434	3	437	0	0	0			0			0			0			0			0			0			0			0						
Vernon Twp 2	335	9	344	693	9	702	1	0	1			0			0			0			0			0			0			0			0						
Vernon Twp 3	298	4	302	798	8	806	0	0	0			0			0			0			0			0			0			0			0						
Wayne Twp	118	2	120	585	7	592	1	0	1			0			0			0			0			0			0			0			0						
West Fallowfield Twp	38	0	38	223	0	223	0	0	0			0			0			0			0			0			0			0			0						
West Mead Twp 1	544	6	550	1070	5	1075	3	0	3			0			0			0			0			0			0			0			0						
West Mead Twp 2	358	4	362	697	2	699	2	0	2			0			0			0			0			0			0			0			0						
West Shenango Twp	57	0	57	139	4	143	1	0	1			0			0			0			0			0			0			0			0						
Woodcock Twp	276	4	280	966	7	973	3	0	3			0			0			0			0			0			0			0			0						
Woodcock Boro	9	0	9	54	0	54	0	0	0			0			0			0			0			0			0			0			0						
Page Totals	4062	62	4124	10570	81	10651	26	0	26	0	0	0	0	0	0	0	0	0	0	0	0	0	0	0	0	0	0	0	0	0	0	0	0						
Totals from Page 1	6913	130	7043	15445	127	15572	53	1	54	0	0	0	0	0	0	0	0	0	0	0	0	0	0	0	0	0	0	0	0	0	0	0	0						
Grand Total	10975	192	11167	26015	208	26223	79	1	80	0	0	0	0	0	0	0	0	0	0	0	0	0	0	0	0	0	0	0	0	0	0	0	0						

[illegible]

<div>COMPUTING PAPER OFFICIAL RETURNS OF THE GENERAL ELECTION Held in the several Election Districts Of CRAWFORD COUNTY On Tuesday, November 5, 2024</div>	<div>NORTH SHENANGO BALLOT</div> <div>QUESTION: Should two additional supervisors be elected to serve in this township?</div>					
	YES			NO		
	Machine	Hand	Total	Machine	Hand	Total
North Shenango Twp	297	1	298	519	10	529

OFFICIAL COMPUTATIONS

OF VOTES CAST
DURING THE

General Election

November 5, 2024

United States Senator Recount Results

COMPUTING PAPER OFFICIAL RETURNS OF THE GENERAL ELECTION Held in the several Election Districts Of CRAWFORD COUNTY On Tuesday, November 5, 2024	UNITED STATES SENATOR (Vote for One)																																			
	ROBERT P CASEY JR (DEMOCRATIC)			DAVE MCCORMICK (REPUBLICAN)			JOHN C THOMAS (LIBERTARIAN)			LEILA HAZOU (GREEN PARTY)			MARTY SELKER (CONSTITUTIO N PARTY)			SCATTERED																				
	Machine	Hand	Total	Machine	Hand	Total	Machine	Hand	Total	Machine	Hand	Total	Machine	Hand	Total	Machine	Hand	Total	Machine	Hand	Total	Machine	Hand	Total	Machine	Hand	Total	Machine	Hand	Total	Machine	Hand	Total			
PAGE 1																																				
Athens Twp	50	1	51	309	6	315	3	0	3	1	0	1	1	1	2	0	0	0				0				0						0				
Beaver Twp	82	3	85	244	1	245	5	0	5	3	0	3	1	0	1	0	0	0				0				0						0				
Bloomfield Twp	261	1	262	678	5	683	18	0	18	4	0	4	4	0	4	1	0	1				0				0						0				
Blooming Valley Boro	45	1	46	163	1	164	3	0	3	1	0	1	0	0	0	1	0	1				0				0						0				
Cambridge Twp	287	5	292	519	0	519	10	0	10	4	0	4	5	0	5	0	0	0				0				0						0				
Cambridge Springs Boro	273	5	278	434	4	438	10	0	10	7	0	7	4	0	4	1	0	1				0				0						0				
Centerville Boro	25	0	25	85	1	86	0	0	0	0	0	0	0	0	0	0	0	0				0				0						0				
Cochranton Boro	197	4	201	421	3	424	14	0	14	1	0	1	4	0	4	0	0	0				0				0						0				
Conneaut Twp	172	4	176	488	1	489	9	0	9	5	0	5	0	0	0	0	0	0				0				0						0				
Conneaut Lake Boro	113	1	114	247	2	249	9	0	9	3	0	3	1	0	1	0	0	0				0				0						0				
Conneautville Boro	123	3	126	226	2	228	10	0	10	4	0	4	2	0	2	0	0	0				0				0						0				
Cussewago Twp	240	3	243	592	4	596	11	0	11	4	0	4	6	0	6	0	0	0				0				0						0				
East Fairfield Twp	102	0	102	371	0	371	4	0	4	2	0	2	2	0	2	2	0	2				0				0						0				
East Fallowfield Twp	120	1	121	379	2	381	11	0	11	7	0	7	0	0	0	0	0	0				0				0						0				
East Mead Twp	188	1	189	513	4	517	11	0	11	6	0	6	4	0	4	0	0	0				0				0						0				
Fairfield Twp	96	1	97	479	1	480	5	0	5	0	0	0	1	0	1	1	0	1				0				0						0				
Greenwood Twp	137	1	138	578	1	579	8	0	8	6	0	6	3	0	3	0	0	0				0				0						0				
Hayfield Twp	406	7	413	1190	8	1198	21	0	21	12	0	12	4	0	4	0	0	0				0				0						0				
Hydetown Boro	98	0	98	188	2	190	8	0	8	1	0	1	1	0	1	1	0	1				0				0						0				
Linesville Boro	162	0	162	325	2	327	13	0	13	3	1	4	2	0	2	0	0	0				0				0						0				
Meadville 1-1	484	10	494	362	4	366	15	0	15	13	0	13	3	0	3	1	0	1				0				0						0				
Meadville 1-2	508	20	528	503	7	510	15	1	16	7	0	7	2	0	2	2	0	2				0				0						0				
Meadville 2-1	361	6	367	353	5	358	10	1	11	9	0	9	2	0	2	1	0	1				0				0						0				
Meadville 2-2	582	15	597	553	9	562	21	1	22	12	0	12	5	0	5	2	0	2				0				0						0				
Meadville 2-3	511	8	519	389	3	392	12	0	12	16	0	16	2	0	2	0	0	0				0				0						0				
Meadville 3-1	314	3	317	279	4	283	11	0	11	6	0	6	4	0	4	0	0	0				0				0						0				
North Shenango Twp	271	5	276	539	6	545	12	0	12	9	0	9	2	0	2	1	0	1				0				0						0				
Oil Creek Twp	222	2	224	725	2	727	13	0	13	3	0	3	6	0	6	2	0	2				0				0						0				
Pine Twp	80	5	85	170	0	170	7	0	7	0	0	0	2	0	2	0	0	0				0				0						0				
Randolph Twp	193	3	196	656	5	661	8	0	8	6	0	6	0	0	0	2	0	2				0				0						0				
Richmond Twp	174	2	176	556	1	557	16	0	16	3	0	3	2	0	2	1	0	1				0				0						0				
Rockdale Twp	197	4	201	433	6	439	10	0	10	2	0	2	6	0	6	1	0	1				0				0						0				
Rome Twp	84	2	86	432	4	436	4	0	4	1	0	1	5	0	5	0	0	0				0				0						0				
Sadsbury Twp	551	5	556	1187	14	1201	25	1	26	10	0	10	7	0	7	3	0	3				0				0						0				
Saegertown Boro	120	2	122	288	4	292	8	0	8	4	0	4	5	0	5	0	0	0				0				0						0				
South Shenango Twp	391	4	395	772	7	779	12	0	12	4	0	4	4	0	4	1	0	1				0				0						0				
Page Totals	8220	138	8358	16626	131	16757	382	4	386	179	1	180	102	1	103	24	0	24	0	0	0	0	0	0	0	0	0	0	0	0	0	0	0			




COMPUTING PAPER OFFICIAL RETURNS OF THE GENERAL ELECTION Held in the several Election Districts Of CRAWFORD COUNTY On Tuesday, November 5, 2024	UNITED STATES SENATOR (Vote for One)																																						
	ROBERT P CASEY JR (DEMOCRATIC)			DAVE MCCORMICK (REPUBLICAN)			JOHN C THOMAS (LIBERTARIAN)			LEILA HAZOU (GREEN PARTY)			MARTY SELKER (CONSTITUTIO N PARTY)			SCATTERED																							
	Machine	Hand	Total	Machine	Hand	Total	Machine	Hand	Total	Machine	Hand	Total	Machine	Hand	Total	Machine	Hand	Total	Machine	Hand	Total	Machine	Hand	Total	Machine	Hand	Total	Machine	Hand	Total	Machine	Hand	Total						
PAGE 2																																							
Sparta Twp	120	0	120	394	2	396	7	0	7	5	0	5	2	0	2	0	0	0			0			0			0			0			0						
Spartansburg Boro	42	2	44	117	1	118	2	0	2	3	0	3	1	0	1	0	0	0			0			0			0			0			0						
Spring Twp	194	3	197	468	4	472	6	0	6	5	0	5	6	0	6	1	0	1			0			0			0			0			0						
Springboro Boro	71	1	72	110	1	111	4	0	4	0	0	0	1	0	1	0	0	0			0			0			0			0			0						
Steuben Twp	105	0	105	296	2	298	7	0	7	1	0	1	1	0	1	0	0	0			0			0			0			0			0						
Summerhill Twp	131	3	134	408	5	413	6	0	6	2	1	3	4	0	4	1	0	1			0			0			0			0			0						
Summit Twp	293	3	296	761	4	765	23	0	23	3	0	3	2	0	2	1	0	1			0			0			0			0			0						
Titusville 1	253	0	253	456	1	457	13	0	13	5	0	5	4	0	4	1	0	1			0			0			0			0			0						
Titusville 2	257	5	262	432	1	433	24	1	25	5	0	5	2	1	3	3	0	3			0			0			0			0			0						
Titusville 3	281	7	288	544	4	548	20	0	20	6	0	6	6	0	6	0	0	0			0			0			0			0			0						
Townville Boro	26	0	26	133	0	133	4	0	4	1	0	1	4	0	4	0	0	0			0			0			0			0			0						
Troy Twp	125	3	128	434	1	435	6	0	6	3	0	3	7	0	7	2	0	2			0			0			0			0			0						
Union Twp	135	3	138	345	3	348	5	0	5	3	0	3	3	0	3	0	0	0			0			0			0			0			0						
Venango Twp	166	4	170	397	4	401	3	0	3	1	0	1	2	0	2	1	0	1			0			0			0			0			0						
Venango Boro	51	0	51	63	0	63	5	0	5	2	0	2	0	0	0	0	0	0			0			0			0			0			0						
Vernon Twp 1	232	3	235	472	3	475	12	0	12	4	0	4	6	0	6	0	0	0			0			0			0			0			0						
Vernon Twp 2	404	8	412	704	8	712	18	1	19	6	0	6	4	0	4	2	0	2			0			0			0			0			0						
Vernon Twp 3	371	4	375	856	8	864	22	2	24	5	0	5	3	0	3	0	0	0			0			0			0			0			0						
Wayne Twp	155	3	158	671	7	678	5	0	5	4	0	4	1	0	1	0	0	0			0			0			0			0			0						
West Fallowfield Twp	57	0	57	235	0	235	4	0	4	0	0	0	2	0	2	0	0	0			0			0			0			0			0						
West Mead Twp 1	624	7	631	1134	6	1140	26	1	27	11	1	12	8	0	8	4	0	4			0			0			0			0			0						
West Mead Twp 2	414	3	417	715	3	718	16	0	16	2	1	3	4	0	4	2	0	2			0			0			0			0			0						
West Shenango Twp	69	0	69	156	2	158	4	0	4	0	1	1	1	0	1	1	0	1			0			0			0			0			0						
Woodcock Twp	348	5	353	1037	7	1044	20	0	20	10	0	10	9	0	9	2	0	2			0			0			0			0			0						
Woodcock Boro	15	0	15	57	0	57	0	0	0	0	0	0	0	0	0	0	0	0			0			0			0			0			0						
Page Totals	4939	67	5006	11395	77	11472	262	5	267	87	4	91	83	1	84	21	0	21	0	0	0	0	0	0	0	0	0	0	0	0	0	0	0						
Totals from Page 1	8220	138	8358	16626	131	16757	382	4	386	179	1	180	102	1	103	24	0	24	0	0	0	0	0	0	0	0	0	0	0	0	0	0	0						
Grand Total	13159	205	13364	28021	208	28229	644	9	653	266	5	271	185	2	187	45	0	45	0	0	0	0	0	0	0	0	0	0	0	0	0	0	0						

2024 General Election
November 5, 2024


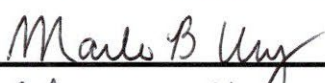

Crawford County, Pennsylvania

CERTIFICATION OF COMPUTATION OF ELECTION RESULTS




We the undersigned, Clerks appointed to compute the votes cast at the General Election aforesaid, do hereby certify that the within statement is a correct computation of the votes returned as cast for federal and state offices in the several Election Districts of the County at the General Election held on the 5th day of November 2024.

ATTESTED: (To be signed by all clerks)

Signed this 14th day of November, 2024

COUNTY BOARD OF ELECTIONS
CRAWFORD COUNTY, PENNSYLVANIA

FINAL CERTIFICATION

And now, five days after the completion of the within computation of votes, no petition for a recount has been filed in accordance with the provisions of the Election Code, or in case of petition, the revision directed by the Court of Common Pleas having been made, we certify the within return of votes cast as being true and correct.

Signed this

22nd

day of

November

, 2024







COUNTY BOARD OF ELECTIONS

CRAWFORD COUNTY, PENNSYLVANIA