

Market Cap: \$1,031,136,365,845.99

24h Vol: \$69,114,139,964.34

Dominance: BTC: 39.7% ETH: 19.7%

Login

Sign Up

Coin Genie

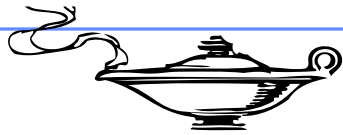
Cryptocurrencies

Exchanges

Trading Tools

Learn

Search



Crypto Fear & Greed Index: 25 - Extreme Fear

















CBBi Confidence We Are At Peak: 10 of 100

Top News Headlines

China begins next phase of CBDC testing with e-CNY payment for public transport

Top News Headline Goes Here

China begins next phase of CBDC testing with e-CNY payment for public transport

#	Name	Price	1h %	24h %	7d %	Market Cap ⓘ	Volume(24h) ⓘ	Circulating Supply ⓘ	Last 7 Days
☆ 1	 Bitcoin BTC	\$21,527.20	▲ 0.74%	▲ 0.79%	▼ 8.17%	\$409,558,592,328	\$31,961,395,673 1,492,962 BTC	19,131,062 BTC	 ⋮
☆ 2	 Ethereum ETH	\$1,672.05	▲ 0.73%	▲ 2.38%	▼ 9.51%	\$202,991,025,729	\$16,641,965,455 10,010,117 ETH	122,098,800 ETH	 ⋮
☆ 3	 Tether USDT	\$1.00	▲ 0.00%	▼ 0.00%	▼ 0.01%	\$67,549,330,157	\$48,592,596,693 48,592,758,376 USDT	67,549,554,915 USDT	 ⋮
☆ 4	 USD Coin USDC	\$0.9999	▲ 0.00%	▲ 0.01%	▼ 0.01%	\$52,259,929,558	\$7,322,522,308 7,322,946,330 USDC	52,262,955,749 USDC	 ⋮
☆ 5	 BNB BNB	\$297.85	▲ 0.46%	▲ 0.36%	▼ 2.49%	\$47,919,896,219	\$927,378,550 3,122,309 BNB	161,337,261 BNB	 ⋮
☆ 6	 Binance USD BUSD	\$1.00	▼ 0.01%	▲ 0.00%	▲ 0.03%	\$19,138,934,810	\$4,849,767,340 4,849,171,927 BUSD	19,136,585,098 BUSD	 ⋮
☆ 7	 XRP XRP	\$0.3485	▲ 0.22%	▲ 1.56%	▼ 8.24%	\$17,234,521,731	\$962,201,050 2,765,656,592 XRP	49,537,223,666 XRP	 ⋮
☆ 8	 Cardano ADA	\$0.4615	▲ 0.46%	▲ 0.64%	▼ 14.57%	\$15,529,745,777	\$489,192,217 1,063,217,157 ADA	33,752,565,071 ADA	 ⋮