

HR ANALYTICS DASHBOARD - ATTRITION ANALYSIS

Employees
1058

Attrition
179

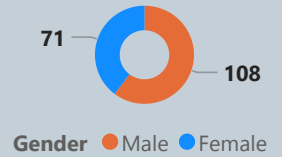
Attrition Rate
16.92%

Avg Age
37.06

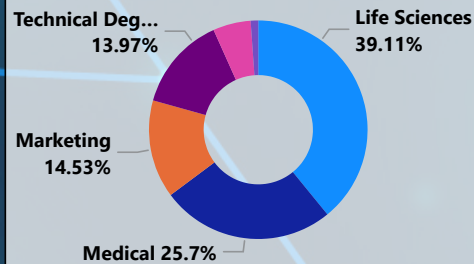
Avg Salary
6.63K

Avg Tenure
7.07

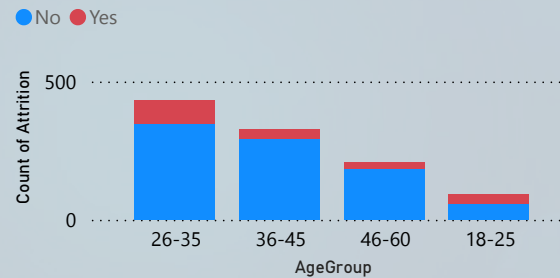
Attrition by Gender



Attrition by Education



Attrition by AgeGroup



JobRole	1	2	3	4	5	Total	
Healthcare Representative		2	5	1		8	
Human Resources		4	0	2		6	
Laboratory Technician		44	4	1		49	
Manager				2	0	3	5
Manufacturing Director			3	4	0	7	
Research Director				0	0	2	2
Research Scientist		36	2	0		38	
Sales Executive			25	11	3	39	
Sales Representative		24	1			25	
Total	108	37	25	4	5	179	

AgeGroup

All

EducationField

All


Department

All

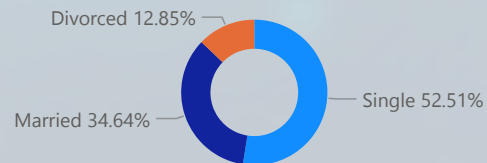
BusinessTravel

All

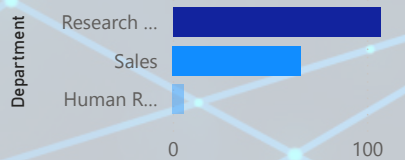
Attrition by OverTime



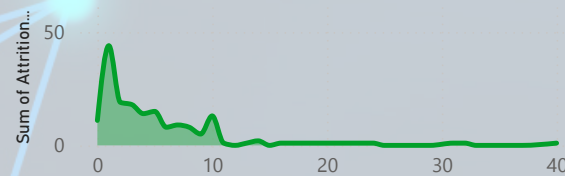
Attrition by Marital Status



Attrition by Department



Attrition by YearsAtCompany



Attrition by Travel

