

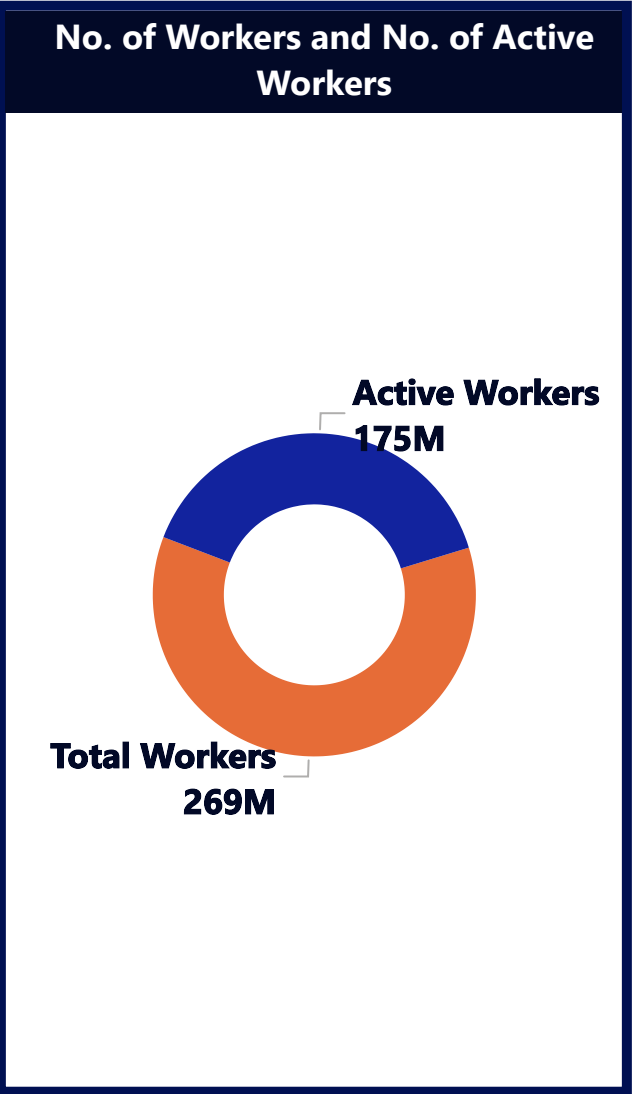
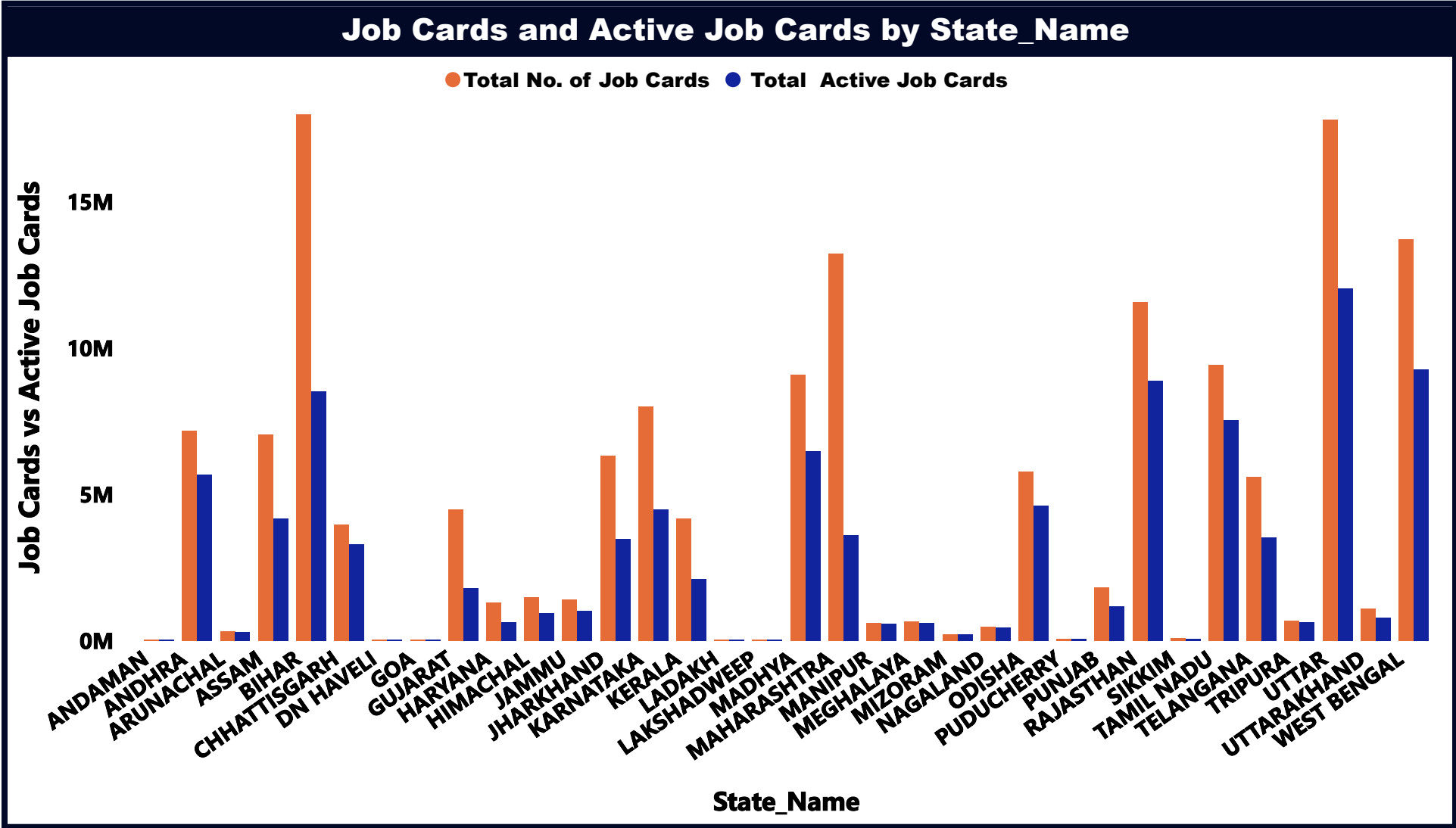
34

Count of State_Name

NREGA STATE DETAILS		
Total No. of Job Cards	Total No. of Workers	Total Labour Budget
156M	269M	2bn

736

Count of district_name



Average Daily Wage

276.05

NREGA STATE DETAILS

Total No. of Job Cards

156M

Total No. of Works

17M

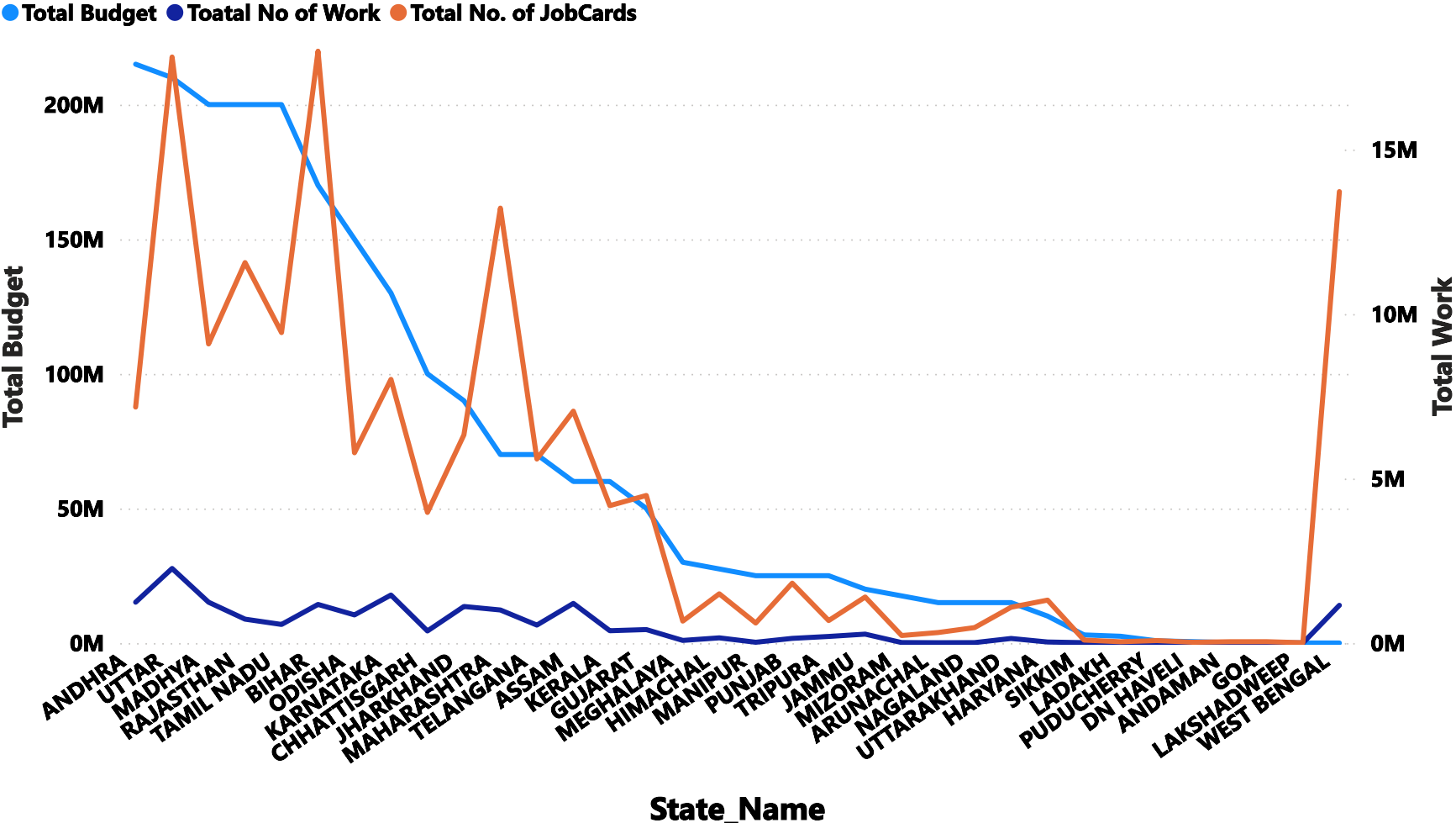
Average employment Days

23K

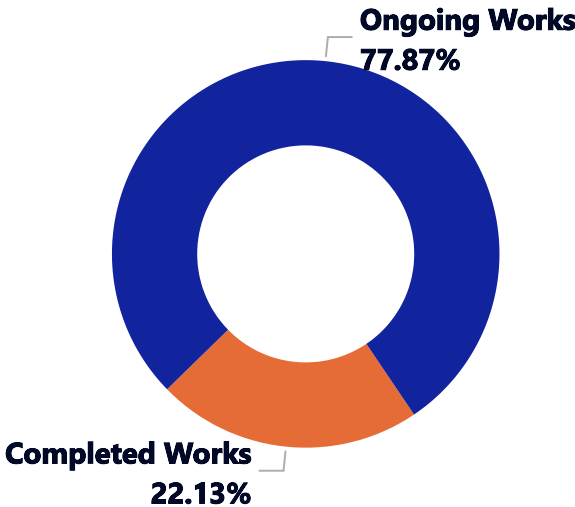
Total Budget

2bn

Work Allocation By Budget



No. of Workers and No. of Active Workers



Average Daily Wage

276.05

NREGA STATE DETAILS

Total No. of Job Cards

156M

Total No. of Works

17M

Total Labour Budget

2bn

Sum of Approved...

2bn

34

Count of State_Name

All

736

Count of district_name

State_Name	Sum of Number of Ongoing Works	Completed Works	Active Workers	Total Individuals That Worked	Total Households That Worked	Total No. of Workers
+ ANDAMAN	804	301	18947	2338	2036	56857
+ ANDHRA	1034159	205282	10412371	6970697	4340988	12380375
+ ARUNACHAL	7993	667	464771	158198	152384	497643
+ ASSAM	898785	305135	7934595	2450424	1656334	12077132
+ BIHAR	806272	365721	10818160	3953624	3546734	22743075
+ CHHATTISGARH	245328	120205	7412397	3343061	1962847	8603102
+ DN HAVELI	3	0	2	2	1	33136
+ GOA	794	15	10091	1556	1497	50713
+ GUJARAT	350395	57409	3803098	1114604	735842	9270975
+ HARYANA	26935	3287	1216597	357079	258584	2281305
+ HIMACHAL	119344	37073	1828473	501337	392033	2751680
+ JAMMU	222649	46510	1808452	303161	224618	2323042
+ JHARKHAND	695394	414172	5280500	1875764	1607995	9390515
+ KARNATAKA	1050889	407120	10627340	4165994	2331709	18006305
+ KERALA	285070	87677	3340519	1377397	1246670	6180450